



REVISED Prevalence, causes and contexts of childhood

overweight and obesity in the Pacific region: a scoping review

[version 2; peer review: 2 approved]

Previous title: Causes and contexts of childhood overweight and obesity in the Pacific region: a scoping

review

Solene Bertrand-Protat^{1,2}, Juliana Chen^{3,4}, Aurélie Jonquoy², Stéphane Frayon¹, Si Thu Win Tin², Amerita Ravuvu², Corinne Caillaud^{3,5}, Olivier Galy^{1,3}

¹Interdisciplinary Laboratory of Research in Education, EA 7483, University of New Caledonia, Noumea, New Caledonia

²Pacific Community, 95 Promenade Roger Laroque, Noumea, New Caledonia

³Charles Perkins Centre, The University of Sydney, Sydney, NSW, Australia

⁴Discipline of Nutrition and Dietetics, Susan Wakil School of Nursing and Midwifery, Faculty of Medicine and Health, The University of Sydney, Sydney, NSW, Australia

⁵Discipline of Biomedical Informatics and Digital Health, School of Medical Sciences, Faculty of Medicine and Health, The University of Sydney, Sydney, NSW, Australia

V2 First published: 03 Apr 2023, 3:52 https://doi.org/10.12688/openreseurope.15361.1 Latest published: 20 Nov 2023, 3:52 https://doi.org/10.12688/openreseurope.15361.2

Abstract

Background

Non-communicable diseases (NCDs) are a major threat to health and development and account for 75% of deaths in the Pacific Islands Countries and Territories (PICTs). Childhood obesity has been identified as a main risk factor for NCDs later in life. This review compiled overweight and obesity (OWOB) prevalence (anthropometric data) for children aged six to 12 years old living in the Pacific region and identified possible related causes.

Methods

We conducted a systematic search using PubMed, Google Scholar and ScienceDirect for articles published between January 1980 and August 2022. We also searched for technical reports from Ministries of Health. Guided by the eligibility criteria, two authors independently read the selected articles and reports to extract and summarise relevant

Open Peer Review

Approval Sta	atus 🗸 🗸	
	1	2
version 2 (revision) 20 Nov 2023	view	view
version 1 03 Apr 2023	? view	view

1. Haley L. Cash, Pacific Islands Health Officers Association, Honolulu, USA

 Marie Pierre Moisan ⁽¹⁾, University of Bordeaux, Bordeaux, France Rachel Ginieis, University of Bordeaux, Talence, France

Any reports and responses or comments on the article can be found at the end of the article.

information related to overweight and obesity.

Results

We selected 25 articles, two worldwide analyses of population-based studies and four national reports. Information revealed that childhood OWOB prevalence reached 55% in some PICTs. This review also indicated that age, gender and ethnicity were linked to children's weight status, while dietary practices, sleep time and level of physical activity played a role in OWOB development, as well as the living environment (socio-economic status and food availability), parenting practices and education level.

Conclusion

This review highlighted that anthropometric data are limited and that comparisons are difficult due to the paucity of surveys and nonstandardized methodology. Main causes of overweight and obesity are attributed to individual characteristics of children and behavioural patterns, children's socio-economic environment, parenting practices and educational level. Reinforcement of surveillance with standardised tools and metrics adapted to the Pacific region is crucial and further research is warranted to better understand root causes of childhood OWOB in the Pacific islands. More robust and standardized anthropometric data would enable improvements in national strategies, multisectoral responses and innovative interventions to prevent and control NCDs.

Plain language summary

In the Pacific region, populations have gained faster access to modern lifestyles in the past few decades, causing fundamental changes in the way people move about and eat (including food choices, physical activity, and sedentary time) and a dramatic increase in noncommunicable diseases. This is mainly the case in young generations since they are particularly exposed to an environment that can drive to overweight and obesity. This scoping review aims to summarize the prevalence and known causes of overweight and obesity for children aged six to 12 years old living in the Pacific region and identified possible related factors. This work highlighted that causes of overweight and obesity are mainly attributed to individual characteristics of children and behavioural patterns, children's socioeconomic environment, parenting practices and educational level.

Keywords

Children, Body Mass Index, lifestyle, physical activity, diet, sleep, surveillance, non-communicable diseases, root causes, Melanesia, Polynesia, Micronesia.



This article is included in the Horizon 2020 gateway.



This article is included in the Health Sciences gateway.



This article is included in the Marie-Sklodowska-Curie Actions (MSCA) gateway.



This article is included in the Family Farming, Lifestyle and Health in Small Islands, Countries and Territories collection.



This article is included in the Obesity collection.

Corresponding author: Olivier Galy (olivier.galy@unc.nc)

Author roles: Bertrand-Protat S: Conceptualization, Formal Analysis, Funding Acquisition, Investigation, Methodology, Project Administration, Writing – Original Draft Preparation, Writing – Review & Editing; Chen J: Conceptualization, Methodology, Writing – Original Draft Preparation, Writing – Review & Editing; Jonquoy A: Formal Analysis, Investigation, Software, Writing – Original Draft Preparation; Frayon S: Conceptualization, Methodology, Supervision, Writing – Original Draft Preparation, Writing – Review & Editing; Thu Win Tin S: Formal Analysis, Validation, Visualization, Writing – Original Draft Preparation, Writing – Review & Editing; Resources, Visualization, Writing – Original Draft Preparation, Writing – Review & Editing; Caillaud C: Conceptualization, Methodology, Project Administration, Supervision, Writing – Original Draft Preparation, Writing – Review & Editing; Galy O: Conceptualization, Funding Acquisition, Methodology, Project Administration, Supervision, Validation, Writing – Original Draft Preparation, Writing – Review & Editing

Competing interests: No competing interests were disclosed.

Grant information: This project has received funding from the European Union's Horizon 2020 research and innovation programme under the Marie Skłodowska-Curie grant agreement No [873185] (Family farming, lifestyle and health in the Pacific [FALAH]), The University of Sydney Charles Perkins Centre Node: Children and adolescents' health and wellbeing in the Pacific (to Corinne Caillaud, Olivier Galy), and The Pacific Community (to Solène Bertrand).

The funders had no role in study design, data collection and analysis, decision to publish, or preparation of the manuscript.

Copyright: © 2023 Bertrand-Protat S *et al.* This is an open access article distributed under the terms of the Creative Commons Attribution License, which permits unrestricted use, distribution, and reproduction in any medium, provided the original work is properly cited.

How to cite this article: Bertrand-Protat S, Chen J, Jonquoy A *et al.* **Prevalence, causes and contexts of childhood overweight and obesity in the Pacific region: a scoping review [version 2; peer review: 2 approved]** Open Research Europe 2023, **3**:52 https://doi.org/10.12688/openreseurope.15361.2

First published: 03 Apr 2023, 3:52 https://doi.org/10.12688/openreseurope.15361.1

REVISED Amendments from Version 1

In the revised version readers can find:

1. A change in the title from 'Causes and contexts of childhood overweight and obesity in the Pacific region: a scoping review' to '

Prevalence, causes and contexts of childhood overweight and obesity in the Pacific region: a scoping review.

2. A clarification concerning overweight and obesity concepts.

Any further responses from the reviewers can be found at the end of the article

Introduction

The burden of Non-Communicable Diseases (NCDs) is growing swiftly and is a major threat to health, social and economic development, particularly in low and middle-income countries where resources are often limited¹. NCDs can cause severe disabilities impacting individuals' quality of life and leading to premature deaths. They also present a heavy burden to health care systems and challenge the achievement of the Sustainable Development Goals¹. NCDs are generally associated with adulthood, but can develop during childhood and adolescence².

Childhood obesity in particular, is reaching alarming proportions in many countries and is a strong predictor of adult obesity, which ultimately leads to NCDs such as type two diabetes and cardiovascular diseases³. The World Health Organization (WHO), estimates that 332 million children aged 5–19 years live with overweight or obesity worldwide in 2016⁴. According to WHO, overweight and obesity are defined as abnormal or excessive fat accumulation that may impair health. Body mass index (BMI) and specific growth charts are commonly used to determine childhood weight status. Worldwide comparison of anthropometric data showed that the highest mean body mass index (BMI) in children aged five–nine and 10–19 years old was observed in the Pacific region, with an obesity prevalence of over 30% in some countries⁵.

The Pacific region includes 22 Pacific Island Countries and Territories (PICTs) generally grouped into three geographical and cultural zones: Micronesia, includes the Commonwealth of the Northern Mariana Islands, Palau, the Federated States of Micronesia, Kiribati, the Republic of Marshall Islands, Guam and Nauru; Melanesia covers the region encompassing Papua New Guinea, the Solomon Islands, Vanuatu, Fiji, and New Caledonia; and Polynesia which includes Tuvalu, Tokelau, Wallis and Futuna, Tonga, Samoa, American Samoa, Niue, the Cook Islands, French Polynesia and Pitcairn (see Figure 1). Many are sovereign states, but some are associated states or territories of other nations^{1 6}. Due to immigration flows, the inhabitants of PICTs, referred to hereafter as "Pacific islanders", have formed important diasporic communities in developed Pacific rim countries, such as New Zealand, Australia and USA, especially the state of Hawai'i7.

Over the past few decades, overweight, obesity and related noncommunicable diseases (NCDs) have progressively increased in every age group and have become the major cause

¹Republic of Marshall Islands, Federated States of Micronesia and Palau are US associated states. Niue and Cook Islands are New Zealand associated states. New Caledonia, Wallis-et-Futuna and French Polynesia are French overseas territories, Pitcairn is a British territory and American Samoa and Guam are US territories.

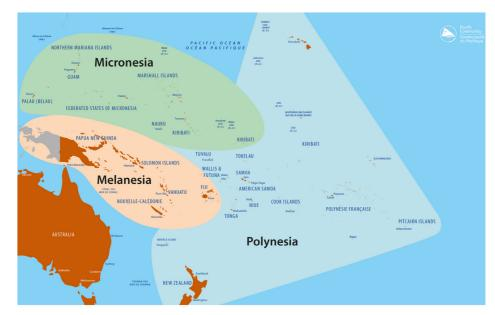


Figure 1. Present Pacific region including Micronesia, Polynesia and Melanesia. Source: Prepared by the Publishing Team, Pacific Community (SPC), 2022.

of premature death and disability in the Pacific. Overweight affect more than 50% of the population in many Pacific countries⁸ and more than one-third of both sexes are obese.

Furthermore, the prevalence of obesity is higher in Pacific islanders compared to other ethnic groups living in the Pacific region⁸. Within the Pacific islanders, anthropometric data showed that Polynesians have higher BMI than Melanesians, in both adults and adolescents^{9,10}. Furthermore, the results of the 2002 National Children's Nutrition survey conducted in New Zealand children aged five to 14 years old revealed that extreme obesity affects one in 10 Pacific islander children, compared to one in 100 children from New Zealand with European origin¹¹.

With more than 5,500,000 inhabitants under 19 years old in the Pacific region¹², the issue of overweight and obesity during childhood requires urgent public health attention. Regional organizations are supporting PICTs in implementing standardized surveys to monitor the health of children in the Pacific region. These include anthropometric data for adolescents (13-18 years old) through the WHO Global School Based Health Survey, information about the BMI of children under five years old and adolescents/adults 15 years and over from Demographic Health Surveys supported by the Asian Development Bank and the Pacific Community, overweight/obesity and diabetes in the 15-17 year age group through the WHO supported STEPwise approach to surveillance surveys (STEPS) and BMI data in children aged 13-17 years in the Health Behaviour and Lifestyle of Pacific Youth Surveys (HBLPY). These surveys all capture data for the five year olds and under and 13-17 years age categories. However, there is lack of reported data for children of primary school age (six to 12 years old). Collecting anthropometric data for this age group is therefore a priority to improve the prevention of childhood obesity¹³.

To address childhood overweight and obesity, it is important to monitor children's BMI to assess trends and drive interventions and policies, but it is also critical to identify the root causes. Unhealthy eating habits and an insufficient level of physical activity are often mentioned in relation to childhood obesity¹⁴, as well as low sleep duration and high screen time use¹⁵. However, the behaviour of children is not enough to explain the development of obesity. Childhood obesity is also linked to social, economic, and environmental determinants including family behaviours, education, food availability, transport, accessibility to sports facilities, food and beverages marketing

strategies^{16,17}. In some US-Affiliated Pacific Islands (USAPI), the Youth Risk Behavior Surveillance System (YRBSS) has been used to monitors six categories of health-related behaviours among adolescents aged 13–18 years old. The Children's Healthy Living Program for remote and underserved minority populations in the Pacific (CHL) has been monitoring the prevalence of overweight and obesity in children aged 2 to 8 years. The latter has also been monitoring the implementation of interventions addressing policy, environment, messaging, training, and those interventions targeting behaviours including sleep time, screen time, physical activity, intake of fruits and vegetables, water and sugar-sweetened beverages¹⁸. Despite these, to date, there are a limited number of studies evaluating the causes of childhood overweight and obesity of children in PICTs.

Therefore, the aim of this review was to conduct a comprehensive review of all available information regarding overweight and obesity prevalence in PICTs for children aged six to 12 years old and to summarize the prevalence and the known causes of overweight and obesity among this age group.

Methods

We conducted a systematic search of peer-reviewed articles published between January 1980 and August 2022. PubMed, Google Scholar and ScienceDirect databases were searched using the keywords "overweight or obesity," "children," and "Pacific islands". We also conducted a search with specific terms (anthropometry, nutritional status, childhood obesity determinants, childhood obesity root causes, childhood obesity risk factors), individual PICTs names (American Samoa, Cook Islands, Fiji, French Polynesia, Guam, Kiribati, New Caledonia, Niue, Commonwealth of the Northern Mariana Islands, Palau, Papua New Guinea, Pitcairn Islands, Samoa, Solomon Islands, Tokelau, Tonga, Marshall Islands, Federated States of Micronesia, Nauru, Tuvalu, Vanuatu, and Wallis and Futuna) and subregions in the Pacific (Melanesia, Micronesia and Polynesia). A similar search was conducted in French as it is an official language in four PICTs (French Polynesia, Wallis and Futuna, New Caledonia and Vanuatu). Articles were all screened by title and abstract according to the inclusion criteria (see Table 1). Relevant full-text articles were retrieved and included in the review. The search also included technical reports from authoritative sources e.g. the Health Ministry of PICTs. Two authors independently read all the selected articles and reports to extract and summarise relevant anthropometric data (see Table 2). If any uncertainty for inclusion, a discussion was made and resolved with a third author.

Table 1. Inclusion criteria for the selection of articles.

- 1. The study was conducted in at least one of the 22 Pacific Islands Countries and Territories (PICTs) and/or New Zealand or Hawai'i
- 2. Children aged six to 12 years old were included in the study
- 3. Overweight or obesity was a primary outcome variable and/or at least one determinant or correlate of overweight or obesity was identified
- 4. Articles from New Zealand and Hawai'i included Pacific islanders and explored determinants or correlates of overweight or obesity.

Auth			Study design		BMI	Results	Overweight or obesity
	Author (year)	Setting	(study year)	Population	reference used	(Percentages report prevalence)	determinants explored
The GBD 2013 Obesity Collaboration (2015) ¹⁹	BD esity ation	Worldwide (188 countries)	Pool of 1769 surveys, reports and published studies (1980 to 2012) reporting on prevalence of overweight and obesity based on BMI	2 to 80 years old	IOTF	Globally, the prevalence of overweight and obesity combined has risen by 47.1% for children between 1980 and 2013. In Oceania: Overweight: 20.35% Obesity: 5.35%	I
NCD Risk Factor Collaboration (2017) ⁵	tisk or ation 7) ⁵	Worldwide (200 countries and territories)	Pool of 2416 population-based studies (1975 to 2016) with measurements of height and weight	128.9 million participants aged 5 years and older, including 31.5 million aged 5–19 years.	ОНМ	Prevalence of obesity was more than 30% in girls (5–19 years old) in Nauru, Cook Islands and Palau, and boys in Cook Islands, Nauru, Palau, Niue, American Samoa in 2016. Polynesians and Micronesians had the highest mean BMI in those aged 5–9 and 10–19 years.	I
Moase <i>et al.</i> (1988) ²⁰	et al. 3) ²⁰	PNG (Goodenough Island)	Cross-sectional (1982–1983)	1028 participants (primary school)	OHW	15% of the student population were above standard weight/height	ı
Dancause et al. (2011) ²¹	ause 011) ²¹	Vanuatu: 3 islands (Ambae, Efate, Aneityum)	Cross-sectional (2007)	375 children aged 6–12 years	ОНМ	Overweight or obesity in boys: 4.5% Overweight or obesity in girls: 6.3%.	
Weitz <i>et al.</i> (2012) ²²	et al. 2) ²²	8 islands from PNG and Solomon Islands	Cross-sectional and longitudinal (1966–1986)	2000 participants From birth to 35 years old	CDC	BMI cross-sectional comparisons for 3 time periods: 1966–1970 / 1978–1980 / 1985 reveals that the prevalence of overweight and obesity increased substantially during the period of this study among young adults, particularly women, and in groups with more Polynesian affinities, where the frequency or overweight tripled over this 20-year interval. However, the BMI of the more Papuan groups on Bougainville remained remarkably stable.	ŗ
Tubert- Jeannin <i>et al.</i>	ert- n et al.	New Caledonia	Cross-sectional	3138 children aged 6–12 years old	WHO, IOTF	At 6 years: Overweight: 10.8%, obesity: 7.8% (WHO) At 9 years: Overweight: 18.1%, obesity: 11.4% (WHO).	Ethnic group (Polynesian children are
(2018) ²³	3) ²³		(7107-1107)			At 12 years Overweight: 22.2%, obesity: 20.5% (WHO) Overweight: 25.5 %, obesity: 25.5 (IOTF)	particularly at risk for ocesity)
Fiji Ministry of Health ²⁴	nistry alth ²⁴	Fiji	Fiji National Nutrition Survey (2014–2015)	1253 children aged 5–14 years old	ОНМ	Overweight: 7.2% Obesity: 1.7%	

 Table 2. Summary of anthropometric data extracted from identified relevant articles (n=27) and national reports available (n=4) for Pacific Islands Countries and Territories (PICTs).

Setting Study design Pr (study year)	Cross-sectional	(longatapu and (2002–2003) 895 students Niuamiddleutapu)	American Samoa Cross-sectional 208 children (2003)	Samoa, American Cross-sectional 786 children a Samoa, Hawaii (1979–1982)	4 French Overseas Territories: Guadeloupe, Cross-sectional 101 children 1 Martinique, French (2007–2008) aged 5 – 14 ye Guiana and French (2007–2008) Polynesia	American Samoa Cross-sectional 3478 student: (2008/2009) 3478 student:	Cook Islands, New Cross-sectional 267 children i Zealand (2012) from	Tonga: 1 island (Ha'apai) Cross-sectional 35 children a (2017)	Samoa Cross-sectional 83 children (2017)	French Polynesia Cross-sectional 1768 student: (2014)	American Samoa Cross-sectional 3478 students (2008–2009)	Wallis and Futuna Cross-sectional 406 students
BMI Population reference used		895 students aged 5–19 years old IOIF, CDC	208 children aged 5–10 years old CDC	786 children aged 5.5–11.5 years old HANES	101 children from French Polynesia WHO, IOTF, aged 5 – 14 years old included in the French study references	3478 students from kindergarten to CDC grade 11	267 children aged 1 to 14 years old WHO from Cook Islands	35 children aged 10–12 years old IOTF	83 children aged 3–7 years old IOTF, WHO	1768 students aged 7 to 9 years old French references	3478 students aged 7 to 16 years old CDC	IOTF, WHO, CDC, French
Results (Percentages report prevalence)	The obesity prevalence for 5–11 years old children living in Tongatapu & Niuatoputapu was, respectively, 7.1% and 7.0% in girls and 2.6% and 2.1% in boys (IOTF).	The obesity prevalence for 5–11 years old children living in Tongatapu & Niuatoputapu was, respectively, 10.1% and 10.5% in girls and 5.1% and 6.3% in boys (CDC)	Mean BMI-for-age Z-score: 1.01	The children from Western Samoa (traditional) were significantly shorter, lighter and lighter for height than their counterparts in in American Samoa (modern) and Hawaii (migrant).	Overweight: 22.8%, obesity: 20.3% (WHO) Overweight: 17.3%, obesity: 15.9% (IOTF). Overweight and obesity: 31.5% (French references)	Ovenweight or obesity: 41.3% (grade 2), 43.9% (grade 3) and 50% (grade 5)	Mean BMI-SDS: 1	Overweight: 14.3% Obesity: 2.9%	Overweight: 17% (22.5% for boy. 11.6% for girls), obesity. 4.85% (5% for boys, 4.7% for girls) (IOTF) Overweight: 21.9% (27.5% for boys; 16.3% for girls), obesity: 11.0% (17.5% for boys; 4.6% for girls) (WHO)	Overweight: 35.5%, obesity: 16% (IOTF) Overweight and obesity: 34% (French references)	Overweight or obesity: 55.6%	Overweight: 24.4%, obesity: 26.3% (IOTF) Overweight: 21.4%, obesity: 35.5% (WHO) Overweight: 13.5%, obesity: 43.1% (CDC)
Overweight or obesity determinants explored		1	,	Modernization, migration	Ţ		Environmental influences (urbanization)	Ţ	Sex differences in the association among nutritional initiae and body composition, physical activity was associated with body composition (less %BF),	Skipping breakfast, having snacks during the morning bought from shops/food trucks, to not be registered in a sports dub, sleeping less than 10 hours per night.	Inadequate sleep, reliance on vehicles rather than walking to school, and social norms that are skewed toward accepting obesity may be major contributing factors toward the high prevalence of obesity.	

Author (year) 19 Bruss et al. 20 Novotny et al. 21 2007) ^{3/4} 21 2007) ^{3/4} 22 Paulino et al. 23 Paulino et al. 24 2003) ^{3/4} 25 Paulino et al. 26 Paulino et al. 27 Paulino et al. 28 Ichicho et al. 29 Paulino et al. 21 Paulino et al. 23 Paulino et al. 24 Paulino et al. 24 Paulino et al.						
22 23 23 24) Setting	Study design (study year)	Population	BMI reference used	Results (Percentages report prevalence)	Overweight or obesity determinants explored
20 21 23 23 24	Commonwealth of the Northern Mariana Islands (Saipan)	Qualitative (2002)	32 participants in focus groups (mothers, fathers, and grandparents of children 6 to 10 years old)		Qualitative data on the perception of childhood obesity within 1 multiethnic community	Influence of sociocultural, familial, and nutritional factors on health care behaviors.
21 22 23 23	 Commonwealth of the Northern Mariana Islands 	Cross-sectional (2005)	420 children aged 6 months – 10 years	CDC	Overweight: 19%	Breastfeeding (children breastfed has lower BMI)
22 23 24	FSM (Yap)	Cross-sectional (2006)	1736 children aged 2 to 15 years old	ОНМ	5 to 10 years Overweight: 15% (12% for boys and 19% for girls) Obesity: 19% (both for boys and girls),	
24	Commonwealth of the Northern Mariana Islands (Rota, Saipan and Tinian)	Cross-sectional (2005)	393 children aged 6 months to 10 years old	CDC	Overweight or obesity: 26% (4–6 years) and 45% (7–10 years)	
	Federated States of Micronesia (State of Yap)	Cross-sectional (2008–2009)	Wa'ab community health center household survey (2006-2007): 1736 children Outer island household survey (2008-2009): 2042 children aged 2-14 years Maternal & child health, school health survey (2006-2007): 1245 students from 14 elementary schools health survey in (2009-2010): 1415 students from elementary schools and early childhood education centers	IOTF	Overweight or obesity: 20.5% to 33.8%	
	Guam	Cross-sectional (2010–2014)	106 827 students aged 4-19 years old	CDC	Overweight: 16.0% (2010–2011) and 16.5% (2013–2014) Obesity: 23.6% (2010–2011) and 22.6% (2013–2014).	
25 Paulino <i>et al.</i> (2017) ⁴²	FSM, RMI, Palau	Cross-sectional (2013–2015)	1200 children aged 2–8 years old	CDC	Overweight or obesity: 12.9%	
26 Matanane <i>et al.</i> (2017) ⁴³	Guam	Cross-sectional (2012–2013)	466 children aged 2 – 8 years old	CDC	Overweight: 16% Obesity: 13%	Lower BMI z-scores in participants having a small market close to their residences.
27 Passmore <i>et al.</i> (2019) ⁴⁴	Republic of Marshall Islands (Majuro islands)	Cross-sectional (2017–2018)	3,271 children aged 4-16 years old	CDC	Overweight: 8.2% Obesity: 5.1% (4–6 years: 3.3%; 7–9 years: 4.4%, 10–12 years: 7.1%),	Obesity prevalence was higher in boys and in children attending private schools.
28 Lean Guerrero <i>et al.</i> (2020) ⁴⁵	Guam	Cross-sectional (2013)	865 children aged 2–8 years old	CDC	Overweight: 13.39% Obesity: 13.15%	Children with overweight or obesity were more likely to have educated caregivers and consume more sugar sweetened beverages

ce (Percentages report prevalence) Overweight or obesity determinants explored	At 8 years Obesity: 23% Overweight and obesity: 39%.	Overweight: 14.4%. Obesity: 14.0% (16.3% for 6–8 years old)	Obesity: 14% sex, race, and jurisdiction income level are associated with obesity
BMI Population reference used	CDC	5463 children aged 2–8 years old CDC	5462 children aged 2 – 8 years old CDC
Study design	Systematic review	Cross sectional	Cross-sectional
(study year)		(2013)	(2012)
Setting	USAPI: Hawaii, Alaska,	USAPI: Hawaii, Alaska,	USAPI: Hawaii, Alaska,
	Commonwealth of	Commonwealth of	Commonwealih of
	the Northern Mariana	the Northern Mariana	the Northern Mariana
	Islands, Guam,	Islands, Guam,	Islands, Guam,
	American Samoa,	American Samoa,	American Samoa,
	Palau, Republic of the	Palau, Republic of the	Palau, Republic of the
	Marshall Islands (RMI),	Marshall Islands (RMI),	Marshall Islands (RMI),
	4 Federated States of	4 Federated States of	4 Federated States of
	Micronesia (Pohnpei,	Micronesia (Pohnpei,	Micronesia (Pohnpei,
	Yap, Kosrae, Chuuk)	Yap, Kosrae, Chuuk)	Yap, Kosrae, Chuuk)
Author (year)	Novotny <i>et al.</i>	Novotny <i>et al.</i>	Novotny <i>et al.</i>
	(2015) [%]	(2016)∛	(2017) [%]
	29	30	31

Due to the paucity of surveys that explored childhood obesity and overweight causes in PICTs, the search was extended to New Zealand and Hawai'i. Articles were added only where they were including Pacific islanders and exploring determinants of overweight or obesity as results (see Table 3). Due to the diversity and relatively small number of studies on this topic, no attempt was made to evaluate individual study and there were no restrictions on study design.

Results

The search retrieved 786 articles and four national reports as shown in the PRISMA-ScR flow diagram in Figure 2⁴⁹. The PRISMA-ScR checklist for this study is also publicly available⁵⁰. After initial screening, 97 documents met the inclusion criteria. There were 35 articles and four national reports reporting studies conducted in PICTs, 14 articles in Hawai'i and 44 in New Zealand. Of these, 46 were excluded because they were related to the same study and provided no additional information, the sample's age did not meet the criteria (*e.g.* 2–6 years old or 12–18 years old) or the study reported an intervention.

Characteristics of included studies from PICTs

Selected articles included: 22 original studies, reported across 25 articles, two worldwide analyses of population-based studies and four national reports (see Table 2).

Of the 31 articles and reports included, 28 were cross-sectional studies, one was an qualitative study, one a systematic review and a blended study (presenting anthropometric data from 3 cross-sectional and 1 longitudinal study). The sample size in these studies ranged from 32 to 106,827 participants, with half of the studies including 1,000 or less participants or were focused on a very specific location (e.g. one island or one village/province). In terms of the study setting, two studies were global studies^{5,19}, one focused on the USAPI47,48</sup>, five were implemented in Melanesian PICTs²⁰⁻²⁴, eleven in Polynesian PICTs²⁵⁻³⁵ and ten in Micronesian PICTs^{29,36-39,41-45}. Six studies aimed to monitor childhood obesity at a national level: Guam, New Caledonia, Fiji, French Polynesia, Wallis-and-Futuna and American Samoa^{23,24,33–35,41}. These national studies were conducted in school settings and included all students, or a proportionate-to-population sized cluster samples.

		Author (year)	Study design (study year)	Population	Obesity determinants identified
	1	Brown et al. (2011) ⁵¹	Cross sectional	125 children: 59 in Kindergarten (mean age 5.6 years old) and 66 in third grade (mean age 8,7 years old)	Ethnic disparity in adiposity occurs after the age of 6 years and is confined to males in this study. For older girls, their father's educational attainment was inversely related to adiposity.
	2	Teranishi <i>et al.</i> (2011) ⁵²	Cross-sectional (2007)	874 children 10–17 years of age	Poorer overall health status, gender, race and parental education were significantly associated with overweight/ obesity.
Hawai'i	3	Novotny <i>et al.</i> (2013) ⁵³	Cross-sectional (2010)	5–8 years old	Samoan, native Hawaiian, Filipino and mixed ethnic ancestries had higher levels of overweight & obesity than white or Asian population. Higher neighborhood education level was associated with lower BMI. Younger maternal age and lower maternal education were associated with child overweight and obesity.
	4	Braden and Nigg (2016) ⁵⁴	Narrative review (2000–2015)	Children from birth to 18 years old	Early life and contextual factors (infant-feeding mode, geographic location and education)
	5	Brown <i>et al.</i> (2018) ⁵⁵	Cross-sectional	105 children: 49 in kindergarten (mean age 5.5 years old) and 56 in third grade (mean age 8.6 years old)	In the older cohort, high physical activity levels were significantly related to lower BMI, waist circumference and bodyfat percentage. Inactivity was positively correlated with bodyfat percentage.
	6	Mosley <i>et al.</i> (2018) ⁵⁶	Longitudinal (2001–2003)	148 adolescent girls aged 9–14 years old	Results revealed changes in dietary patterns over time and an association between intake and BMI
	7	Banna <i>et al.</i> (2018) ⁵⁷	Cross-sectional (2015)	84 adolescent girls aged 9–13 years old	There were correlations between cognitive restraint, uncontrolled eating, emotional eating and BMI.

Table 3. Summary of obesity determinants identified in relevant articles for New Zealand and Hawai'i (n=20).

		Author (year)	Study design (study year)	Population	Obesity determinants identified
	8	Utter <i>et al.</i> (2005) ⁵⁸	Cross-sectional (2002)	3275 children aged 5 to 14 years old	Children and adolescents who watched the most TV were significantly more likely to be higher consumers of foods most commonly advertised on TV: soft drinks and fruit drinks, some sweets and snacks, and some fast food.
	9	Duncan <i>et al.</i> (2006) ⁵⁹	Cross-sectional	1115 children aged 5 to 12 years old	There was a link between daily steps and body fatness in children.
	10	Utter <i>et al.</i> (2007) ⁶⁰	Cross-sectional (2002)	3275 children aged 5 to 14 years old	Skipping breakfast was associated with a higher BMI. Children who missed breakfast were significantly less likely to meet recommendations for fruit and vegetable consumption and more likely to be frequent consumers of unhealthy snack foods.
	11	Goulding <i>et al.</i> (2007) ¹¹	Cross-sectional (2002)	3049 children aged 5 to 14 years old	Ethnic differences in prevalence of extreme obesity: extreme obesity affects 1 in 10 Pacific islander children, 1 in 20 Maori children, versus 1 in 100 New Zealand, European and other.
	12	Duncan <i>et al.</i> (2007) ⁶¹	Cross-sectional	1229 children aged 5 to 11 years old	Three lifestyle risk factors related to fat status identified: low physical activity, skipping breakfast and insufficient sleep during weekdays.
-	13	Rush <i>et al.</i> (2010) ⁶²	Longitudinal (2000 – 2006)	722 children from birth to 6 years old	Positive correlation between birth weight and weight at six years.
New Zealand	14	Hodgkin <i>et al.</i> (2010) ⁶³	Cross-sectional (2002)	3275 children aged 5 to 15 years old	Rural children had a significantly lower BMI, smaller waist circumferences and thinner skinfold measurements than urban children.
Nev	15	Oliver <i>et al.</i> (2011) ⁶⁴	Cross-sectional (2006–2007)	102 children aged 6 years old and their mothers	Watching television every day and having a mother with a high waist circumference were associated with increased body fat z-score.
	16	Carter <i>et al.</i> (2011) ⁶⁵	Longitudinal (2001–2009)	244 children from birth to 7 years old	Young children who do not get enough sleep are at increased risk of becoming overweight. Maternal BMI, ethnicity, smoking during pregnancy, and the intake of non-core foods were all positively associated with BMI.
	17	Williams <i>et al.</i> (2012) ⁶⁶	Comparison of 2 cohorts born 29 years apart	974 participants in cohort 1 (born in 1972–1973) and 241 participants in cohort 2 (born in 2001–2002).	Societal factors such as higher maternal BMI and smoking in pregnancy contribute most to the secular increase in BMI.
	18	Oliver <i>et al.</i> (2013) ⁶⁷	Cross-sectional (2006)	393 children aged 6 years old and their mothers (386)	Watching TV every day and having mother with a high waist circumference is associated with a greater waist circumference
	19	Landhuis <i>et al.</i> (2014) ⁶⁸	Longitudinal (1972–2005)	1037 participants (from birth to 32 years old)	Sleep restriction in childhood increases the long-term risk for obesity.
	20	Tseng <i>et al.</i> (2015) ⁶⁹	Longitudinal (2000 – 2011)	1249 children from birth to 11 years old	Changes in maternal acculturation can influence children's growth, suggesting the importance of lifestyle or behavioral factors related to a mother's cultural orientation.

But most of the studies accessed the children through communities/households. In some studies, the main objective was to explore other health conditions (anaemia, oral health, acanthosis nigricans, *etc.*) rather than in measuring overweight/obesity prevalence^{23,26,47}.

All included studies reported on measured anthropometric data (no self-report), however, no consistent reference method was

used. Across the studies, the prevalence of overweight and obesity was measured using WHO (n=10), Centre for Diseases Control and Prevention (CDC) (n=16), International Obesity Task Force (IOTF) (n=9) or French BMI reference standards (n=3). Due to the number of different child growth references available, studies performed in PICTs often presented anthropometric data using two (or even sometimes four) reference standards to allow for comparison with other

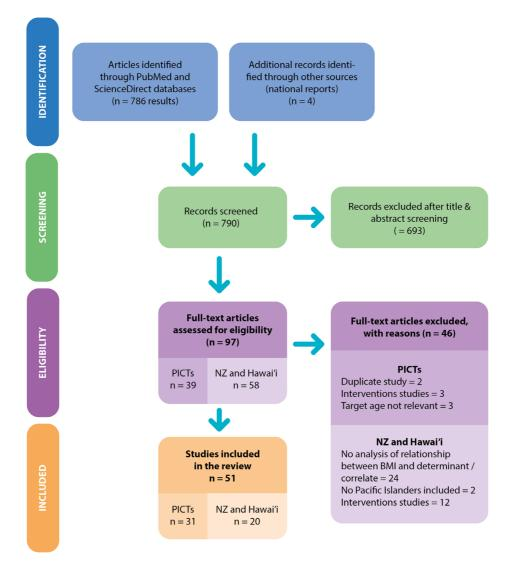


Figure 2. Workflow diagram.

studies. The northern jurisdictions (US territories, Commonwealths and freely associate states) used the CDC reference standards only. There were no articles reporting on anthropometric data from Tokelau, Palau, Tuvalu, Niue, Kiribati, Nauru and Pitcairn.

Childhood overweight and obesity prevalence in PICTs reported in the articles

Due to the diversity of the results presented in the articles, we chose to focus on reporting on the outcome of excess weight (overweight and obesity both included) hereafter identified as OWOB. Where possible and relevant, overweight and obesity data are presented separately for more precision (see Table 2).

According to the studies included in this review, overall childhood OWOB prevalence in PICTs reached 40% in

Micronesia (7–10 years old) and was above 55% in Polynesia (7–16 years old). For the Melanesian areas, obesity affecting 1.7% of the children in Fiji (5 – 14 years old) and up to 25% in New Caledonia (12 years old). Obesity was ranked between 5.1% and 23.6% in Micronesia and was above 40% in Polynesian countries.

Childhood overweight and obesity causes identified

Thirteen of the articles identified at least one determinant of childhood overweight and obesity^{23,27,30,32–34,36,37,43–45,47,48}. One qualitative study focused on childhood obesity determinants³⁶.

Determinants identified can be divided into four main subgroups: children's characteristics, children's behavioural patterns, parenting practises/education level and socio-economic environment (Figure 3).

• *Children's characteristics:* Ethnicity was associated with BMI, with Polynesians found to have higher

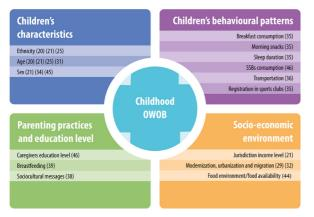


Figure 3. Main causes of childhood overweight and obesity identified in PICTs. Note: References to studies are indicated in brackets.

BMIs than other Pacific islanders. Indeed, results from pluri-ethnic PICTs show that Polynesian children are particularly at risk of obesity. For instance, in New Caledonia, obesity rates are 22.1% for Melanesians and 25.1% for Polynesian children²³. In the USAPI study^{47,48}, prevalence of obesity varied among Pacific race/ethnic groups, with Polynesians found to have a higher rate of obesity than Micronesians. A similar trend for ethnicity was also observed in surveys conducted in New Zealand and Hawai'i. Native Hawaiian boys aged 8–9 years old were found to be significantly more overweight than their classmates⁵¹. In New Zealand, extreme obesity was found to affect one in 10 Pacific islander children and one in 20 Māori children, compared to one in 100 New Zealand European¹¹.

Studies with pooled anthropometric data indicated that the prevalence of OWOB increases with age. For instance, obesity rates in New Caledonia were 7.8% at six years old, 11.4% at nine years old and 20.5% at 12 years old²³. In the USAPI, children 6-8 years old were more likely to be obese than children 2-5 years old (16.3% compared to 12.9%)⁴⁸. In American Samoa, the OWOB rate was 41.3% for grade two children, 43.9% for grade three and 50% for grade five²⁹. It was also found that sex might influence weight status. In the USAPI, boys aged 2 to 8 years old were more likely to be obese than girls (16.3% vs 11.6%)⁴⁸. In Samoa obesity rates were 17.5% for boys and 4.6% for girls based on WHO z-scores for children 3-7 years old³². The results of the National Survey of Children's Health conducted by the CDC in Hawai'i highlighted that more boys (32.5%) than girls (24.2%) were overweight/obese⁵².

• *Children's behavioural patterns:* A study conducted in French Polynesia found that the main factors associated with increased risk of OWOB were the absence of breakfast (OR: 1.33 [1.05 -1.69]), having snacks during the morning bought from shops/food trucks (OR: 1.62 [1.25-2.11]), not be registered in a sports club (OR: 1.28 [1.01-1.62]) and less than 10 hours of sleep per night (OR: 1.39 [1.03–1.87])³³. The National Children's Nutrition Survey implemented in New Zealand indicated that skipping breakfast was associated with a higher BMI in children aged five to 14 years old and that children who missed breakfast were significantly less likely to meet recommendations for fruits and vegetables consumption, and more likely to be frequent consumers of unhealthy snacks⁶⁰. Similarly, Duncan et al. identified three lifestyle risk factors related to fat status in New Zealand children: low physical activity, skipping breakfast and insufficient sleep on weekdays⁶¹. The Children's Healthy Living Study in Guam indicated that compared to healthy weight children, children with OWOB were consuming more sugary sweet beverages (SSBs)⁴⁵. The survey conducted by the American Samoa Department of Health found that reliance on vehicles rather than walking to school and social norms that were skewed towards accepting obesity are risk factors to OWOB³⁴. This is consistent with results from a study conducted by Brown et al. in Hawai'i where high physical activity levels were significantly related to lower BMI, waist circumference and body fat percentage55. In contrast, inactivity was significantly positively correlated with body fat percentage for students grade three (eight years old)⁵⁵.

• Parenting practices and education level: Parenting practices and caregivers' education level were also associated with children weight status. , Novotny et al. found that children from Northern Mariana Islands who had been breastfed had significantly lower BMIs than those who were not³⁷. It was also reported that children with overweight or obesity in Guam were more likely to have educated caregivers (over 12th grade)⁴⁵. However, these findings are inconsistent with the results of studies conducted in Hawai'i, where it was found that the father's level of educational attainment was inversely related with their daughter's adiposity⁵¹. Similarly, lower maternal education was associated with greater childhood overweight and obesity53, and the National Survey of Children's Health indicated that the prevalence of OWOB decreased with greater numbers of years of parental education⁵².

Socio-economic environment: The environment in which children evolve affects their health status. For instance, the food store environment plays a role in the OWOB rate. In Guam, living close to a small market was associated with a lower BMI while children who lived close to a convenience store had a higher BMI⁴³. Children living in a lower to middle income jurisdiction in USAPI were less likely to be obese than those from higher income jurisdiction⁴⁸. Similarly, in the Marshall Islands, obesity prevalence was higher in children attending private schools⁴⁴. The results for two

comparative studies^{27,30} showed that children living in the islands (Samoa and Cook Islands) were less obese than Samoan children living in Hawaii or Cook Islander children living in New Zealand. The studies attributed this to the more traditional ways of life practiced in both Samoa and Cook Islands.

Discussion

This scoping review provides an overview of the prevalence and determinants of childhood OWOB in PICTs, specifically among 6–12-year-olds. This review found that the prevalence of overweight and obesity reached 55.6% (CDC BMI reference tool) in some PICTs and childhood obesity ranged from 1.7 to 35.5% across the Pacific region (WHO BMI reference tool). The review highlighted that the most commonly observed factors associated with childhood OWOB are children's individual characteristics and behavioural patterns, parenting practices and education levels, and children's socio-economic environment.

Overweight and obesity prevalence in children living in the pacific region: data availability, tools and methods

The prevalence of OWOB in children aged six to 12 years old observed in this review (see Table 2) is higher than what is observed in high-income countries or related states of the region such as New Zealand where obesity prevalence is 9.4% (2–14 years old), 8% in Australia (5–14 years old), 18.4% in the United states (6–11 years old)⁷⁰ and 3.9% in France (6–17 years old)⁷¹.

At the same time, this review revealed an incomplete picture of childhood OWOB across the region related to disparity of anthropometric data available, tools and methods used. Among the literature, anthropometric data availability and mechanisms for reporting of child growth monitoring have often been described as key issues that need to be addressed to drive health policies and monitor interventions in PICTs^{13,72,73}. In the region over the past decade, more studies have been conducted in Polynesian and English-speaking countries compared to Melanesian and French territories (see Table 2). The presence of research units as well as non-governmental organisations have also likely influenced the way and where anthropometric data are collected. Also, limitations in human and financial resources in PICTs do not always allow national health surveys to be undertaken in a periodic manner to collect valid and reliable anthropometric data that can then inform understanding of the trends of OWOB among these PICTs. Hence, the combination of these factors has contributed to the gap in accessibility and availability of anthropometric data related to childhood OWOB in the Pacific region. Furthermore, we only found a few articles published by local governments and national reports, however these were not readily available/ accessible for public use. Collaboration between ministries of health and regional universities should be encouraged to facilitate analysis, publication, and dissemination of results.

Obesity is commonly defined as an excess of fat accumulation that present a risk for health. There are indirect methods available to calculate fat mass such as the dual-energy X-ray absorptiometry (DEXA), bioelectrical impedance analysis (BIA) and densitometry⁷⁴. However, those methods required specific equipment and/or expertise and are thus inadequate for use in national surveys. Anthropometric measures are less accurate for measuring the excess of body fat, but they are more practical and easier to use to monitor childhood obesity. The most common used ones are subcutaneous skinfolds, height, weight, waist and body circumferences to calculate ratios, percentage of body fat or BMI75. All the studies analysed in this review used BMI to assess the weight status of children. This is likely because it is relatively cheap to collect the anthropometric data and easy to calculate. However, assessing the BMI of children requires consideration of biological maturation. Therefore, children's BMI is categorised using a variable threshold that considers the child's age and sex. The most commonly used BMI reference tools are the one provided by WHO76, CDC77 and IOTF78. Each growth reference tends to have a set of recommended thresholds defined by statistical conventions, e.g. a whole number of standard deviations from the mean or a whole number of centiles. Studies analysed in this review used a combination of all those references to determine BMI and OWOB in children. Thus, any interpretation of children OWOB at a regional level, remain an estimate if based on existing literature. Therefore, future surveys need to be standardised at a regional level to better monitor childhood obesity in the Pacific region. The COSI Protocol developed in Europe by WHO could be a good starting point⁷⁹. There is also a need for multi-country studies (e.g. studies that involve at least 2 PICTs) to allow for comparisons between countries. In addition, WHO has acknowledged the need for culturally specific standards because current BMI-for-age charts are not appropriate for Asian and Pacific island children⁸⁰; implying that any interpretation needs to be cautious and the necessity for this tool to evolve in the future.

Root causes of overweight and obesity in children living in the Pacific region

This review also highlights some possible root causes of childhood obesity in the Pacific region. For instance, ethnicity plays a major role in the development of obesity, and similar results are found in other countries such as the United States of America where White and Asian American children have significantly lower rates of obesity compared with African American and Hispanic children⁸¹. The impact of ethnicity on overweight has also been observed in adolescents in the Pacific region⁸². This factor should be considered in future research and studies focused on Oceanians of Non-European, Non-Asian Descent (ONENA), which could be relevant in some PICTs⁸³. The prevalence of overweight and obesity has also been found to increase with age, which is consistent with what is observed in other countries such as Australia⁸⁴. The review also highlights that boys are more affected by obesity than girls in the Pacific for children aged six to 12 years old. Similar findings have been published in other regions, e.g. the WHO COSI survey conducted in 36 European countries, where the prevalence of obesity tended to be higher for boys than for girls aged six to nine years old⁷⁹.

Our findings revealed that lifestyle influences OWOB prevalence in children living in the Pacific region. Studies included in the review showed that diet (especially consumption of SSBs/snacks and, absence of breakfast) was associated with children weight status. The eating habits of Pacific Islanders have been profoundly modified with the establishment of commercial exchanges increasing access to processed products, to the detriment of local healthy foods⁸⁵⁻⁸⁷. Among dietary habits related to weight gain, the link between consumption of sugary drinks and OWOB has been clearly established^{88,89}. Studies implemented in the Pacific region have highlighted the high consumption of SSBs by children and adolescents^{45,90,91}. WHO recommends SSB taxation as an efficient tool to reduce consumption⁹². There are SSB taxes in 16 of 21 PICTs⁹³ but more efforts are required especially to ensure that SSBs are not easily accessible to children. Strong school food policies, effective restrictions on food marketing and school or community based interventions are essential94-96.

Regarding physical activity, information was limited in the articles retrieved for this review. In 2020, WHO released updated recommendations: "children and adolescents should do at least an average of 60min per day of moderate-to-vigorous physical activity across the week"97. To ensure that children meet those recommendations, governments are strongly encouraged to include physical activity in their national school curriculum. This is currently monitored through the Pacific Monitoring Alliance for NCD Action (MANA) framework. According to the Pacific MANA, 15 PICTs have included physical activity as a compulsory component of the school curriculum⁹⁸. School interventions that include promotion of daily physical activity also need to be strengthened in the region; like the Healthy Child Promising Future project implemented in Fiji and Wallis-and-Futuna, which assigns 30 minutes of daily physical activity to be included in school time99. Furthermore, the country-driven Pacific Ending Childhood Obesity Network (Pacific ECHO), established in 2017, has a strategic priority area focused on the development of a region-wide physical activity campaign and aims to support physical activity interventions for children⁷³.

As part of healthy lifestyles, this review found that sleep duration was linked to childhood OWOB. The association between sleep and weight status is well documented in the literature⁹⁸, but there is limited anthropometric data available in the Pacific. WHO has released sleep time guidelines only for children under five years⁹⁹. However, based on anthropometric data collected in USAPI, the CHL program has developed tools for communities and tips for caregivers to increase children's sleep time using CDC recommendations. Awareness campaigns and interventions related to sleep duration should be widely organized in the region.

High intakes of calories, lack of physical activity and hours of sleep are leading to increased weight in children population. Future research needs to focus on social cultural factors that influence children's lifestyle. The Pacific Obesity Prevention in Communities (OPIC) project paved the way by exploring social structures, values, beliefs, perceptions, attitudes and expectations which have a significant influence on Fijian and Tongan adolescents' individual behaviours related to eating, activity and body image¹⁰⁰.

Breastfeeding appears to be a protective factor regarding OWOB in our review. WHO and UNICEF recommend exclusive breastfeeding for six months to achieve optimal growth, development and health. According to the State of the World's Children 2016 data, 55% of children are exclusively breastfed during the first six month after birth in the Pacific¹⁰⁰, with disparities between countries (74% in Solomon Islands to 31% in Republic of Marshall Islands); but still higher than what is observed in Pacific islands families living in New Zealand¹⁰¹. To maintain good rates of breastfeeding, PICTs should implement measures to regulate the promotion of breast-milk substitutes¹⁰².

The role of the environment in children's weight status needs to be considered in too. The income level of children's living area is associated with OWOB rates in studies conducted in USAPI. This finding can be extended at regional level by using the World Bank country classifications by income level PICTs with lower income levels were less affected by overweight and obesity. This can be explained by the lack of financial means of households, which encourage family farming activities rather than buying often processed or highly processed food from supermarkets or convenience stores. Affluence leads to the purchase of unhealthy food products and gives access to technologies that promote a sedentary lifestyle. This has been already observed in 103,104.

In our analysis, we draw special attention to important knowledge deficits on the topic of OWOB and its roots causes in children living in the Pacific region. More research is required to better understand socio-cultural determinants of childhood OWOB. Among the 47 articles reviewed, only one qualitative study was listed. Indeed, qualitative analysis is essential to identify risk factors that might be specific to the region and have not been explored elsewhere and/or observed with quantitative surveys. So, it is relevant to set up mixed longitudinal studies such as the Pacific Islands Families Study105 implemented in New Zealand among children of Pacific Islanders exclusively to study the evolution of the anthropometric characteristics of children during their growth, but also social determinants that could explain overweight and obesity. Our scoping review has some limitations. We made the choice to add grey literature through reports available online. Unfortunately, many PICTs are collecting children OWOB data but they are not being analysed and reported, especially in publicly available reports. Nonetheless, this review provides an overview of the available anthropometric data on OWOB prevalence for children between six to 12 years old and the current root causes identified in the Pacific region.

Conclusion

The results of this review indicate that unhealthy behaviours and lifestyles are prevalent in children and brings new

information on the causes of obesity in children in an understudied population. The study illustrates concerning trends particularly with the prevalence of overweight and obesity reaching up to 55% in some PICTs and childhood obesity ranging from 1.7% to 35.5% across the Pacific region. These trends are attributed to the individual characteristics of children and behavioural patterns, parenting practices and educational level, and children's socio-economic environment. Although anthropometric data was limited and comparisons difficult due to the paucity of surveys and the varying range of tools and methods used to monitor childhood OWOB, this review highlights the critical need for more robust anthropometric data and more qualitative studies to explore childhood OWOB root causes. This will provide a more nuanced understanding of the environments and communities children operate in and provides opportunities to interrogate further how their choices are shaped. This will better inform the development of suitable intervention programs that can better address the obesogenic environment and critical periods in the life course to tackle childhood overweight and obesity.

Ethics and consent: Ethical approval and consent were not required.

Data availability

Underlying data

All data underlying the results are available as part of the article and no additional source data are required.

Reporting guidelines

Zenodo: PRISMA-ScR checklist for "Causes and contexts of childhood overweight and obesity in the Pacific region: a scoping review". https://doi.org/10.5281/zenodo.7582781⁵⁰.

Zenodo: Flowchart for "Causes and contexts of childhood overweight and obesity in the Pacific region: a scoping review". https://doi.org/10.5281/zenodo.7566959⁴⁹.

Data are available under the terms of the Creative Commons Zero "No rights reserved" data waiver (CC0 1.0 Public domain dedication).

References

- Niessen LW, Mohan D, Akuoku JK, et al.: Tackling socioeconomic inequalities and non-communicable diseases in low-income and middle-income countries under the Sustainable Development agenda. *Lancet.* 2018; 391(10134): 2036–46.
 PubMed Abstract | Publisher Full Text
- WHO: Global Action Plan for the Prevention and Control of NCDs 2013-2020. 2013; 55.
- Reference Source
- World Health Organization, Commission on Ending Childhood Obesity, World Health Organization: Report of the Commission on Ending Childhood Obesity. 2016; [cited 2020 May 4]. Reference Source
- 4. WHO-NMH-PND-ECHO-18.1-eng.pdf. [cited 2020 May 4]. Reference Source
- NCD Risk Factor Collaboration (NCD-RisC): Worldwide trends in body-mass index, underweight, overweight, and obesity from 1975 to 2016: a pooled analysis of 2416 population-based measurement studies in 128-9 million children, adolescents, and adults. *Lancet.* 2017; 390(10113): 2627-42. PubMed Abstract | Publisher Full Text | Free Full Text
- 6. Cultural Etiquette in the Pacific: Guidelines for staff working in Pacific communities. 133. Reference Source
- Voigt-Graf C: Pacific Island Countries and Migration. In: Bean FD, Brown SK, editors. Encyclopedia of Migration. Dordrecht: Springer Netherlands; 2015; 1–3. Publisher Full Text
- Hawley NL, McGarvey ST: Obesity and Diabetes in Pacific Islanders: the Current Burden and the Need for Urgent Action. Curr Diab Rep. 2015; 15(5): 29. PubMed Abstract | Publisher Full Text
- Kessaram T, McKenzie J, Girin N, *et al.*: Noncommunicable diseases and risk factors in adult populations of several Pacific Islands: results from the WHO STEPwise approach to surveillance. *Aust N Z J Public Health.* 2015; 39(4): 336-43.

PubMed Abstract | Publisher Full Text | Free Full Text

- Pengpid S, Peltzer K: Overweight and Obesity and Associated Factors among School-Aged Adolescents in Six Pacific Island Countries in Oceania. Int J Environ Res Public Health. 2015; 12(11): 14505-18.
 PubMed Abstract | Publisher Full Text | Free Full Text
- Goulding A, Grant AM, Taylor RW, et al.: Ethnic Differences in Extreme Obesity. J Pediatr. 2007; 151(5): 542–4.
 PubMed Abstract | Publisher Full Text
- Pacific Community: Pacific Population projections. Pacific Data Hub. [cited 2022 Feb 25]. Reference Source

- Ravuvu A, Waqa G: Childhood Obesity in the Pacific: Challenges and Opportunities. Curr Obes Rep. 2020; 9(4): 462–469.
 PubMed Abstract | Publisher Full Text
- An R: Diet quality and physical activity in relation to childhood obesity. Int J Adolesc Med Health. 2017; 29(2).
 PubMed Abstract | Publisher Full Text
- Laurson KR, Lee JA, Gentile DA, et al.: Concurrent Associations between Physical Activity, Screen Time, and Sleep Duration with Childhood Obesity. ISRN Obes. 2014; 2014: 204540. PubMed Abstract | Publisher Full Text | Free Full Text
- Brown CL, Halvorson EE, Cohen GM, et al.: Addressing Childhood Obesity: Opportunities for Prevention. Pediatr Clin North Am. 2015; 62(5): 1241–61. PubMed Abstract | Publisher Full Text | Free Full Text
- Weihrauch-Blüher S, Wiegand S: Risk Factors and Implications of Childhood Obesity. Curr Obes Rep. 2018; 7(4): 254–9.
 PubMed Abstract | Publisher Full Text
- Novotny R, Davis J, Butel J, et al.: Effect of the Children's Healthy Living Program on Young Child Overweight, Obesity, and Acanthosis Nigricans in the US-Affiliated Pacific Region: A Randomized Clinical Trial. JAMA Netw Open. 2018; 1(6): e183896.
 PubMed Abstract | Publisher Full Text | Free Full Text
- Ng M, Fleming T, Robinson M, et al.: Global, regional, and national prevalence of overweight and obesity in children and adults during 1980-2013: A systematic analysis for the Global Burden of Disease Study 2013. Lancet. 2014; 384(9945): 766-81.
 PubMed Abstract | Publisher Full Text | Free Full Text
- Moase OM, Pontio M, Airhihenbuwa CO: Nutritional Assessment of Primary School Children in Papua New Guinea: Implications for Community Health. Int Q Community Health Educ. 1987; 8(2): 157–79.
 PubMed Abstract | Publisher Full Text
- Dancause KN, Vilar M, Chan C, et al.: Patterns of childhood and adolescent overweight and obesity during health transition in Vanuatu. Public Health Nutr. 2012; 15(1): 158–66.
 PubMed Abstract | Publisher Full Text | Free Full Text
- Weitz CA, Friedlaender FR, Van Horn A, et al.: Modernization and the onset of overweight and obesity in bougainville and solomon islands children: Cross-sectional and longitudinal comparisons between 1966 and 1986. Am J Phys Anthropol. 2012; 149(3): 435-46.
 PubMed Abstract | Publisher Full Text
- Tubert-Jeannin S, Pichot H, Rouchon B, et al.: Common risk indicators for oral diseases and obesity in 12-year-olds: a South Pacific cross sectional study. BMC Public Health. 2018; 18(1): 112.
 PubMed Abstract | Publisher Full Text | Free Full Text

- 24. national food and nutrition centre: Fiji national nutrition survey report. 2017.
- Fukuyama S, Inaoka T, Matsumura Y, et al.: Anthropometry of 5-19-year-old Tongan children with special interest in the high prevalence of obesity among adolescent girls. Ann Hum Biol. 2005; 32(6): 714–23. PubMed Abstract | Publisher Full Text
- Kemmer TM, Novotny R, Gerber AS, et al.: Anaemia, its correlation with overweight and growth patterns in children aged 5-10 years living in American Samoa. Public Health Nutr. 2009; 12(5): 660–6.
 PubMed Abstract | Publisher Full Text
- Bindon JR, Zansky SM: Growth patterns of height and weight among three groups of Samoan preadolescents. Ann Hum Biol. 1986; 13(2): 171–8.
 PubMed Abstract | Publisher Full Text
- Daigre JL, Atallah A, Boissin JL, et al.: The prevalence of overweight and obesity, and distribution of waist circumference, in adults and children in the French Overseas Territories: The PODIUM survey. Diabetes Metab. 2012; 38(5): 404–11.
 PubMed Abstract | Publisher Full Text
- Ichiho HM, Roby FT, Ponausuia ES, et al.: An Assessment of Non-Communicable Diseases, Diabetes, and Related Risk Factors in the Territory of American Samoa: A Systems Perspective. Hawaii J Med Public Health. 2013; 72(5 Suppl 1): 10–8.
 PubMed Abstract | Free Full Text
- Children of the outer Cook Islands have lower BMI compared to their urban peers. ProQuest. [cited 2022 Mar 23]. Reference Source
- Veatupu L, Puloka V, Smith M, et al.: Me'akai in Tonga: Exploring the Nature and Context of the Food Tongan Children Eat in Ha'apai Using Wearable Cameras. Int J Environ Res Public Health. 2019; 16(10): 1681. PubMed Abstract | Publisher Full Text | Free Full Text
- Thompson AA, Duckham RL, Desai MM, et al.: Sex differences in the associations of physical activity and macronutrient intake with child body composition: A cross-sectional study of 3- to 7-year-olds in Samoa. Pediatr Obes. 2020; 15(4): e12603.
 PubMed Abstract | Publisher Full Text | Free Full Text
- Direction de la santé de Polynésie française: Prévalence du surpoids et de l'obésité chez les enfants scolarusés de 7 à 9 ans en Polynésie française. 2015.
- 34. Department of health and Department of education: Prevalence of obesity in American Samoan schoolchildren (2008/2009 school year). 2009.
- 35. Agence de santé: **Enquête sur la corpulence des enfants de Wallis et Futuna.** 2020.
- Bruss MB, Morris JR, Dannison LL, et al.: Food, Culture, and Family: Exploring the Coordinated Management of Meaning Regarding Childhood Obesity. Health Commun. 2005; 18(2): 155–75.
 PubMed Abstract | Publisher Full Text
- Novotny R, Coleman P, Tenorio L, et al.: Breastfeeding Is Associated with Lower Body Mass Index among Children of the Commonwealth of the Northern Mariana Islands. J Am Diet Assoc. 2007; 107(10): 1743–6. PubMed Abstract | Publisher Full Text
- Durand ZW: Age of Onset of Obesity, diabetes and Hypertension in Yap State, Federated States of Micronesia. Pac Health Dialog. 2007; 14(1): 165–9. PubMed Abstract
- Paulino YC, Coleman P, Davison NH, et al.: Nutritional Characteristics and Body Mass Index of Children in the Commonwealth of the Northern Mariana Islands. J Am Diet Assoc. 2008; 108(12): 2100–4. PubMed Abstract | Publisher Full Text
- Ichiho HM, Yurow J, Lippwe K, et al.: An Assessment of Non-Communicable Diseases, Diabetes, and Related Risk Factors in the Federated States of Micronesia, State of Yap: A Systems Perspective. Hawaii J Med Public Health. 2013; 72(5 Suppl 1): 57–67.
 PubMed Abstract | Free Full Text
- Paulino YC, Guerrero RT, Uncangco AA, et al.: Overweight and Obesity Prevalence among Public School Children in Guam. J Health Care Poor Underserved. 2015; 26(2 Suppl): 53–62.
 PubMed Abstract | Publisher Full Text | Free Full Text
- Paulino YC, Ettienne R, Novotny R, et al.: Areca (betel) nut chewing practices of adults and health behaviors of their children in the Freely Associated States, Micronesia: Findings from the Children's Healthy Living (CHL) Program. Cancer Epidemiol. 2017; 50(Pt B): 234-40.
 PubMed Abstract | Publisher Full Text | Free Full Text
- Matanane L, Fialkowski MK, Silva J, et al.: Para I Famagu'on-Ta: Fruit and Vegetable Intake, Food Store Environment, and Childhood Overweight/ Obesity in the Children's Healthy Living Program on Guam. Hawaii J Med Public Health. 2017; 76(8): 225–33.
 PubMed Abstract | Free Full Text
- Passmore E, Smith T: Dual Burden of Stunting and Obesity Among Elementary School Children on Majuro, Republic of Marshall Islands. Hawaii J Health Soc Welf. 2019; 78(8): 262–6.
 PubMed Abstract | Free Full Text
- Leon Guerrero RT, Barber LR, Aflague TF, et al.: Prevalence and Predictors of Overweight and Obesity among Young Children in the Children's Healthy Living Study on Guam. Nutrients. 2020; 12(9): 2527.
 PubMed Abstract | Publisher Full Text | Free Full Text

- Novotny R, Fialkowski MK, Li F, et al.: Systematic review of prevalence of young child overweight and obesity in the United States-Affiliated Pacific Region compared with the 48 contiguous states: The Children's Healthy Living Program. Am J Public Health. 2015; 105(1): e22-e35.
 PubMed Abstract | Publisher Full Text | Free Full Text
- Bertrand-Protat S, Chen J, Jonquoy A, et al.: Causes and contexts of childhood overweight and obesity in the Pacific region: a scoping review. Zenodo. 2023a.

http://www.doi.org/10.5281/zenodo.7566959

 Bertrand-Protat S, Chen J, Jonquoy A, et al.: Causes and contexts of childhood overweight and obesity in the Pacific region: a scoping review. Zenodo. 2023b.

http://www.doi.org/10.5281/zenodo.7582781

- Novotny R, Li F, Fialkowski MK, et al.: Prevalence of obesity and acanthosis nigricans among young children in the children's healthy living program in the United States Affiliated Pacific. Medicine (Baltimore). 2016; 95(37): e4711. PubMed Abstract | Publisher Full Text | Free Full Text
- Novotny R, Li F, Leon Guerrero R, et al.: Dual burden of malnutrition in US Affiliated Pacific jurisdictions in the Children's Healthy Living Program. BMC Public Health. 2017; 17(1): 483.
 PubMed Abstract | Publisher Full Text | Free Full Text
- Brown DE, Gotshalk LA, Katzmarzyk PT, et al.: Measures of adiposity in two cohorts of Hawaiian school children. Ann Hum Biol. 2011; 38(4): 492–9. PubMed Abstract | Publisher Full Text
- Teranishi K, Hayes DK, Iwaishi LK, et al.: Poorer general health status in children is associated with being overweight or obese in Hawai'I: findings from the 2007 National Survey of Children's Health. Hawaii Med J. 2011; 70(7 Suppl 1): 16–20.
 PubMed Abstract | Free Full Text
- Novotny R, Oshiro CE, Wilkens LR: Prevalence of Childhood Obesity among Young Multiethnic Children from a Health Maintenance Organization in Hawaii. Child Obes. 2013; 9(1): 35–42.
 PubMed Abstract | Publisher Full Text | Free Full Text
- Braden KW, Nigg CR: Modifiable Determinants of Obesity in Native Hawaiian and Pacific Islander Youth. *Hawaii J Med Public Health.* 2016; 75(6): 162–71.

PubMed Abstract | Free Full Text

 Brown DE, Katzmarzyk PT, Gotshalk LA: Physical activity level and body composition in a multiethnic sample of school children in Hawaii. Ann Hum Biol. 2018; 45(3): 244–248.

PubMed Abstract | Publisher Full Text

- Mosley AM, Banna JC, Lim E, et al.: Dietary patterns change over two years in early adolescent girls in Hawai'i. Asia Pac J Clin Nutr. 2018; 27(1): 238–245. PubMed Abstract | Publisher Full Text | Free Full Text
- Banna JC, Panizza CE, Boushey CJ, et al.: Association between Cognitive Restraint, Uncontrolled Eating, Emotional Eating and BMI and the Amount of Food Wasted in Early Adolescent Girls. Nutrients. 2018; 10(9): 1279.
 PubMed Abstract | Publisher Full Text | Free Full Text
- Utter J, Scragg R, Schaaf D: Associations between television viewing and consumption of commonly advertised foods among New Zealand children and young adolescents. *Public Health Nutr.* 2006; 9(5): 606–12.
 PubMed Abstract | Publisher Full Text
- Duncan JS, Schofield G, Duncan EK: Pedometer-Determined Physical Activity and Body Composition in New Zealand Children. Med Sci Sports Exerc. 2006; 38(8): 1402–9.
 PubMed Abstract | Publisher Full Text

Utter J, Scragg R, Ni Mhurchu C, et al.: At-Home Breakfast Consumption

among New Zealand Children: Associations with Body Mass Index and Related Nutrition Behaviors. J Am Diet Assoc. 2007; 107(4): 570–576.

PubMed Abstract | Publisher Full Text

60

- Duncan JS, Schofield G, Duncan EK, et al.: Risk factors for excess body fatness in New Zealand children. Asia Pac J Clin Nutr. 2008; 17(1): 138–47. PubMed Abstract
- Rush E, Gao W, Funaki-Tahifote M, et al.: Birth weight and growth trajectory to six years in Pacific children. Int J Pediatr Obes. 2010; 5(2): 192–9. PubMed Abstract | Publisher Full Text
- Hodgkin E, Hamlin MJ, Ross JJ, et al.: Obesity, energy intake and physical activity in rural and urban New Zealand children. Rural Remote Health. 2010; 10(2): 1336.
 PubMed Abstract

Oliver M, Schluter PJ, Rush E, et al.: Physical activity, sedentariness, and body fatness in a sample of 6-year-old Pacific children. Int J Pediatr Obes. 2011; 6(2-2): e565-73.

PubMed Abstract | Publisher Full Text

 Carter PJ, Taylor BJ, Williams SM, et al.: Longitudinal analysis of sleep in relation to BMI and body fat in children: the FLAME study. *BMJ*. 2011; 342: d2712.

PubMed Abstract | Publisher Full Text | Free Full Text

 Williams SM, Taylor RW, Taylor BJ: Secular changes in BMI and the associations between risk factors and BMI in children born 29 years apart: Secular changes in BMI. *Pediatr Obes*. 2013; 8(1): 21–30. PubMed Abstract | Publisher Full Text Oliver M, Schluter PJ, Healy GN, et al.: Associations Between Breaks in Sedentary Time and Body Size in Pacific Mothers and Their Children: Findings From the Pacific Islands Families Study. J Phys Act Health. 2013; 10(8): 1166–74.

PubMed Abstract | Publisher Full Text

 Landhuis CE, Poulton R, Welch D, et al.: Childhood Sleep Time and Long-Term Risk for Obesity: A 32-Year Prospective Birth Cohort Study. Pediatrics. 2008; 122(5): 955–60.

PubMed Abstract | Publisher Full Text

- Tseng M, Taylor S, Tautolo ES, et al.: Maternal Cultural Orientation and Child Growth in New Zealand Pacific Families. Child Obes. 2015; 11(4): 430–8.
 PubMed Abstract | Publisher Full Text
- Hales CM, Carroll MD, Fryar CD, et al.: Prevalence of Obesity Among Adults and Youth: United States, 2015-2016. NCHS Data Brief. 2017; (288): 1–8. PubMed Abstract
- Verdot C, Torres M, Salanave B, et al.: Corpulence des enfants et des adultes en France métropolitaine en 2015. Les résultats de l'étude ESTEBAN et évolution depuis 2006. Reference Source
- Win Tin ST, Kubuabola I, Ravuvu A, et al.: Baseline status of policy and legislation actions to address non communicable diseases crisis in the Pacific. BMC Public Health. 2020; 20(1): 660.
 PubMed Abstract | Publisher Full Text | Free Full Text
- Ravuvu A, Tin STW, Bertrand S, et al.: To Quell Childhood Obesity: The Pacific Ending Childhood Obesity Network's Response. J Diabetes Clin Res. 2021; 3(2): 33–46.
 Publisher Full Text
- Achamrah N, Colange G, Delay J, et al.: Comparison of body composition assessment by DXA and BIA according to the body mass index: A retrospective study on 3655 measures. Handelsman DJ editor. PLoS One. 2018; 13(7): e0200465.
 PubMed Abstract | Publisher Full Text | Free Full Text
- Piqueras P, Ballester A, Durá-Gil JV, et al.: Anthropometric Indicators as a Tool for Diagnosis of Obesity and Other Health Risk Factors: A Literature Review. Front Psychol. 2021; 12: 631179.
 PubMed Abstract | Publisher Full Text | Free Full Text
- de Onis M, Onyango AW, Borghi E, et al.: Development of a WHO growth reference for school-aged children and adolescents. Bull World Health Organ. 2007; 85(9): 660–7.
 PubMed Abstract | Publisher Full Text | Free Full Text
- Kuczmarski RJ, Ogden CL, Guo SS, et al.: 2000 CDC Growth Charts for the United States: Methods and Development. National Center for Health Statistics. Vital Health Stat 11. 2022; (246): 1–190.
 PubMed Abstract
- Cole TJ, Bellizzi MC, Flegal KM, et al.: Establishing a standard definition for child overweight and obesity worldwide: international survey. BMJ. 2000; 320(7244): 1240–3.
 PubMed Abstract | Publisher Full Text | Free Full Text
- Spinelli A, Buoncristiano M, Nardone P, *et al.*: Thinness, overweight, and
- 75. Spinen A, Bubinerstando M, Nardone P, et al., Immess, overweight, and obesity in 6- to 9-year-old children from 36 countries: The World Health Organization European Childhood Obesity Surveillance Initiative-COSI 2015-2017. Obes Rev. 2021; 22(Suppl 6): e13214. PubMed Abstract | Publisher Full Text
- World health Organization- Western Pacific Region: The Asia-Pacific perspective : redefining obesity and its treatment. 2000. Reference Source
- Skinner AC, Ravanbakht SN, Skelton JA, et al.: Prevalence of Obesity and Severe Obesity in US Children, 1999-2016. Pediatrics. 2018; 141(3): e20173459. PubMed Abstract | Publisher Full Text | Free Full Text
- Frayon S, Wattelez G, Paufique E, et al.: Overweight in the pluri-ethnic adolescent population of New Caledonia: Dietary patterns, sleep duration and screen time. Lancet Reg Health West Pac. 2020; 2: 100025. PubMed Abstract | Publisher Full Text | Free Full Text
- Tarantola A, Horwood PF, Goarant C, et al.: Counting Oceanians of Non-European, Non-Asian Descent (ONENA) in the South Pacific to Make Them Count in Global Health. *Trop Med Infect Dis.* 2019; 4(3): 114.
 PubMed Abstract | Publisher Full Text | Free Full Text
- Australian Institute of Health and Welfare: Overweight and obesity among Australian children and adolescents. canberra; (Cat.no.PHE 274). Reference Source
- 85. Sahal Estimé M, Lutz B, Strobel F: Trade as a structural driver of dietary risk factors for noncommunicable diseases in the Pacific: an analysis of

household income and expenditure survey data. *Global Health.* 2014; **10**(1): 48. PubMed Abstract | Publisher Full Text | Free Full Text

- Thow AM, Heywood P, Schultz J, et al.: Trade and the Nutrition Transition: Strengthening Policy for Health in the Pacific. Ecol Food Nutr. 2011; 50(1): 18–42. PubMed Abstract | Publisher Full Text
- Snowdon W, Raj A, Reeve E, *et al.*: Processed foods available in the Pacific Islands. *Global Health*. 2013; 9(1): 53.
 PubMed Abstract | Publisher Full Text | Free Full Text
- Malik VS, Schulze MB, Hu FB: Intake of sugar-sweetened beverages and weight gain: a systematic review. Am J Clin Nutr. 2006; 84(2): 274–88. PubMed Abstract | Publisher Full Text | Free Full Text
- Malik VS, Pan A, Willett WC, et al.: Sugar-sweetened beverages and weight gain in children and adults: a systematic review and meta-analysis. Am J Clin Nutr. 2013; 98(4): 1084–102.
 PubMed Abstract | Publisher Full Text | Free Full Text
- Kessaram T, McKenzie J, Girin N, et al.: Overweight, obesity, physical activity and sugar-sweetened beverage consumption in adolescents of Pacific islands: results from the Global School-Based Student Health Survey and the Youth Risk Behavior Surveillance System. BMC Obes. 2015; 2(1): 34. PubMed Abstract | Publisher Full Text | Free Full Text
- Wate JT, Snowdon W, Millar L, et al.: Adolescent dietary patterns in Fiji and their relationships with standardized body mass index. Int J Behav Nutr Phys Act. 2013; 10(1): 45.
 PubMed Abstract | Publisher Full Text | Free Full Text
- 92. WHO: Taxes on sugary drinks : Why do it? 2017. Reference Source
- Teng A, Snowdon W, Tin STW, et al.: Progress in the Pacific on sugarsweetened beverage taxes: a systematic review of policy changes from 2000 to 2019. Aust N Z J Public Health. 2021; 45(4): 376–384.
 PubMed Abstract | Publisher Full Text
- World Health Organization: Assessing the existing evidence base on school food and nutrition policies: a scoping review. Geneva; 2021. Reference Source
- World Health Organization: Protecting children from the harmful impact of food marketing : policy brief. Geneva; 2022.
 Reference Source
- Aldwell K, Caillaud C, Galy O, et al.: Tackling the Consumption of High Sugar Products among Children and Adolescents in the Pacific Islands: Implications for Future Research. *Healthcare (Basel)*. 2018; 6(3): 81.
 PubMed Abstract | Publisher Full Text | Free Full Text
- Bull FC, Al-Ansari SS, Biddle S, et al.: World Health Organization 2020 guidelines on physical activity and sedentary behaviour. Br J Sports Med. 2020; 54(24): 1451–1462.
 PubMed Abstract | Publisher Full Text | Free Full Text
- Tin STW, Kubuabola I, Snowdon W, et al.: Assessing the progress on the implementation of policy and legislation actions to address the Non-Communicable Diseases crisis in the Pacific. PLoS One. 2022; 17(8): e0272424.
 - PubMed Abstract | Publisher Full Text | Free Full Text
- 99. Pacific Community: Healthy Child Promising Future : introduction to the programme. 2019. Reference Source
- 100. UNICEF: Situation Analysis of Children in the Pacific Island Countries. 2017. Reference Source
- 101. Schluter PJ, Carter S, Percival T: Exclusive and any breast-feeding rates of Pacific infants in Auckland: data from the Pacific Islands Families First Two Years of Life study. Public Health Nutr. 2006; 9(6): 692–9. PubMed Abstract | Publisher Full Text
- 102. World Health Organization: Marketing of breast-milk Substitutes : National Implementation of the International Code - status report 2020. 2020. Reference Source
- Poskitt EME: Childhood obesity in low- and middle-income countries. Paediatr Int Child Health. 2014; 34(4): 239–49.
 PubMed Abstract | Publisher Full Text
- 104. Fruhstorfer BH, Mousoulis C, Uthman OA, et al.: Socio-economic status and overweight or obesity among school-age children in sub-Saharan Africa - a systematic review. Clin Obes. 2016; 6(1): 19–32. PubMed Abstract | Publisher Full Text
- Paterson J, Percival T, Schluter P, et al.: Cohort Profile: The Pacific Islands Families (PIF) Study. Int J Epidemiol. 2008; 37(2): 273–9.
 PubMed Abstract | Publisher Full Text

Open Peer Review

Current Peer Review Status:

Version 2

Reviewer Report 28 November 2023

https://doi.org/10.21956/openreseurope.18134.r36314

© **2023 Cash H.** This is an open access peer review report distributed under the terms of the Creative Commons Attribution License, which permits unrestricted use, distribution, and reproduction in any medium, provided the original work is properly cited.



Haley L. Cash

Pacific Islands Health Officers Association, Honolulu, HI, USA

The original comments have been properly addressed.

Competing Interests: No competing interests were disclosed.

Reviewer Expertise: non-communicable disease epidemiology

I confirm that I have read this submission and believe that I have an appropriate level of expertise to confirm that it is of an acceptable scientific standard.

Reviewer Report 24 November 2023

https://doi.org/10.21956/openreseurope.18134.r36313

© **2023 Moisan M et al.** This is an open access peer review report distributed under the terms of the Creative Commons Attribution License, which permits unrestricted use, distribution, and reproduction in any medium, provided the original work is properly cited.



Marie Pierre Moisan 问

Nutrition et Neurobiologie Intégrée, UMR 1286, University of Bordeaux, Bordeaux, France **Rachel Ginieis**

Nutrition and Neurobiologie Intégrée (Nutrineuro), UMR 1286, NutriPsy team, University of Bordeaux, Talence, Nouvelle-Aquitaine, France

The authors have answered satisfactorily to the requests. We do not have further comments.

Competing Interests: No competing interests were disclosed.

Reviewer Expertise: Nutrition, obesity, hormones

We confirm that we have read this submission and believe that we have an appropriate level of expertise to confirm that it is of an acceptable scientific standard.

Version 1

Reviewer Report 21 July 2023

https://doi.org/10.21956/openreseurope.16606.r33245

© **2023 Moisan M et al.** This is an open access peer review report distributed under the terms of the Creative Commons Attribution License, which permits unrestricted use, distribution, and reproduction in any medium, provided the original work is properly cited.

?

Marie Pierre Moisan 匝

Nutrition et Neurobiologie Intégrée, UMR 1286, University of Bordeaux, Bordeaux, France **Rachel Ginieis**

Nutrition and Neurobiologie Intégrée (Nutrineuro), UMR 1286, NutriPsy team, University of Bordeaux, Talence, Nouvelle-Aquitaine, France

The manuscript of Bertand-Protat et al is a scoping review aiming at presenting a comprehensive review of all available information regarding overweight and obesity prevalence in the Pacific islands countries and territories for children aged between 6 and 12, as well as causes and contexts. The methodology used for the review is well exposed and the data clearly presented. Although the number of selected articles is rather low, this report is very interesting. Indeed, this population of children in this part of the world is understudied although the prevalence of overweight and obesity is alarmingly high, reaching over 55% in some of the Pacific islands countries and territories. In addition to the prevalence, the authors have complied and then discussed the determinants of overweight and obesity in the different Pacific islands studied, providing an interesting basis for future investigations and interventional studies. The limitations of the various studies, and therefore of the review, have also been discussed by the authors.

Here are some comments aiming to improve the manuscript:

- The title starts with "causes and contexts of childhood OWOB..." while a great part of the review is on the prevalence of OWOB. It seems more appropriate to start the title with "Prevalence, causes and contexts of childhood.."
- In the plain language summary, the authors write "This scoping review aims to understand the causes of overweight and obesity prevalence for children aged six to 12 years old living in the Pacific region and identified possible related causes." This sentence needs to be rephrased. I would suggest again here to present the work on prevalence and then causes and contexts.
- A definition is given for overweight and obesity (*"Overweight and obesity are defined as*

abnormal or excessive fat accumulation that may impair health.") but the 2 conditions are not distinguished although they have different health consequences. This should be clarified and references of the definition cited.

- The review includes articles from 1980 but the rationale of this criteria is not explained.
 Does it has to do with the "faster access to modern life in the past few decades" mentioned in the plain language summary?
- in the introduction, end of second paragraph, it would be interesting to have the figures of mean BMI in children in the Pacific region.
- Similarly, at the beginning of the 4 paragraph of introduction , inclusion of figures for BMI would provide more concrete information.
- In the method, it is not mention clearly if PRISMA for Scoping Reviews methodology was used.
- In figure 2 Google scholar use is not mentioned although it is mentioned in the text; please explain if the data were redundant with Pubmed or else?
- In the results section, the tool for assessing BMI is not mentioned so it is difficult to know how comparisons have been made (eg if the data come from different tools such as CDC or French BMI references standards).
- Figures would be appreciated rather than comparisons such as "Native Hawaiian boys aged 8–9 years old were found to be significantly more overweight than their classmates"
- Please indicate age of children in grade 2 or 3 or 5 in the sentence "In American Samoa, the OWOB rate was 41.3% for grade two children, 43.9% for grade three and 50% for grade five 29. It was also found that sex might influence weight status."
- In the discussion, replace "systematic review" by "scoping review"
- More emphasis could be done on the fact that in some countries BMI is positively correlated with higher parents' income (USAPI) or education (Guam) and attending private school (Marshall islands) while in other islands the correlation is negative as often reported in most countries of the world.
- More emphasis could be made also on the limitations of BMI measure. For example it is known that muscular person will have a high BMI, therefore overestimating their fat mass. This can be corrected with HDL cholesterol and waist circumference measures. Similarly person with low stature would have a low BMI when their fat mass might be high.

Are the rationale for, and objectives of, the Systematic Review clearly stated? $\ensuremath{\mathsf{Yes}}$

Are sufficient details of the methods and analysis provided to allow replication by others?

Yes

Is the statistical analysis and its interpretation appropriate?

Not applicable

Are the conclusions drawn adequately supported by the results presented in the review? $\ensuremath{\mathsf{Yes}}$

Competing Interests: No competing interests were disclosed.

Reviewer Expertise: Nutrition, obesity, hormones

We confirm that we have read this submission and believe that we have an appropriate level of expertise to confirm that it is of an acceptable scientific standard, however we have significant reservations, as outlined above.

Author Response 27 Oct 2023 olivier Galy

Authors: We thank the reviewer for it appraisals. We have done our best to address the concerns and hope that the manuscript is now improved.

1. The title starts with "causes and contexts of childhood OWOB..." while a great part of the review is on the prevalence of OWOB. It seems more appropriate to start the title with "Prevalence, causes and contexts of childhood.." Authors : title modified

2. In the plain language summary, the authors write "This scoping review aims to understand the causes of overweight and obesity prevalence for children aged six to 12 years old living in the Pacific region and identified possible related causes." This sentence needs to be re-phrased. I would suggest again here to present the work on prevalence and then causes and contexts.

Authors: plain summary has been rephrased as suggested. Please see Page 4 lines 7 to 9

3. A definition is given for overweight and obesity ("Overweight and obesity are defined as abnormal or excessive fat accumulation that may impair health.") but the 2 conditions are not distinguished although they have different health consequences. This should be clarified and references of the definition cited.

Authors: this is WHO definition. This information has been added to the manuscript. Please see Page 5 line 24

4. The review includes articles from 1980 but the rationale of this criteria is not explained. Does it has to do with the "faster access to modern life in the past few decades" mentioned in the plain language summary?

Authors: The rationale is the availability of articles related to the topic of children OWOB in the Pacific region on databases.

5. in the introduction, end of second paragraph, it would be interesting to have the figures of mean BMI in children in the Pacific region

Authors: we can't calculate children mean BMI for the whole region because the BMI references used are different (WHO, IOTF, CDC, French references).

6. Similarly, at the beginning of the 4 paragraph of introduction, inclusion of figures for BMI would provide more concrete information

Authors: same comment as above. Data are not comparable so we can't provide figures.

7. In the method, it is not mentioned clearly if PRISMA for Scoping Reviews methodology was used.

Authors: yes, Preferred Reporting Items for Systematic reviews and Meta-Analyses extension for Scoping Reviews (PRISMA-ScR) Checklist was used. This information is provided on page 26, lines129-130.

8. In figure 2 Google scholar use is not mentioned although it is mentioned in the text; please explain if the data were redundant with Pubmed or else?

Authors: No relevant articles were found in google scholar, apart from those available on Pubmed.

9. In the results section, the tool for assessing BMI is not mentioned so it is difficult to know how comparisons have been made (eg if the data come from different tools such as CDC or French BMI references standards).

Authors: It is not possible to make clear comparison between countries or subregions due to this lake of standardization in tools, methodology, age group, etc. as explained on lines 160-170. However, we've decided to present the most relevant data.

10. Figures would be appreciated rather than comparisons such as "Native Hawaiian boys aged 8–9 years old were found to be significantly more overweight than their classmates"

Authors: Thanks for this suggestion but after discussion with co-authors we've decided that there is enough tables and figures in the article.

11. Please indicate age of children in grade 2 or 3 or 5 in the sentence "In American Samoa, the OWOB rate was 41.3% for grade two children, 43.9% for grade three and 50% for grade five. It was also found that sex might influence weight status." Authors: This information is not provided in the article where data has been extracted.

12. In the discussion, replace "systematic review" by "scoping review". Authors: Done Please see Page 29, line 259.

13. More emphasis could be done on the fact that in some countries BMI is positively correlated with higher parents' income (USAPI) or education (Guam) and attending private school (Marshall islands) while in other islands the correlation is negative as often reported in most countries of the world.

Authors: Due to different methodologies used we've decided to not provide more details/explanation on this point.

14. More emphasis could be made also on the limitations of BMI measure. For example it is known that muscular person will have a high BMI, therefore overestimating their fat mass. This can be corrected with HDL cholesterol and waist circumference measures. Similarly person with low stature would have a low BMI when their fat mass might be high.

Authors: we've chosen to follow WHO guidelines and recommendations to evaluate children's BMI.

Competing Interests: No competing interests were disclosed.

Reviewer Report 25 May 2023

https://doi.org/10.21956/openreseurope.16606.r31129

© **2023 Cash H.** This is an open access peer review report distributed under the terms of the Creative Commons Attribution License, which permits unrestricted use, distribution, and reproduction in any medium, provided the original work is properly cited.

? Haley L. Cash

Pacific Islands Health Officers Association, Honolulu, HI, USA

This article provides a valuable review of childhood overweight/obesity in the Pacific region. Overall, this review is thorough and well written, though it could benefit from some minor revisions. Please see specific comments below.

General:

The objective of this review needs to be clearly stated and used consistently throughout the article. Also, the author could consider expanding to two aims: 1) summarizing the prevalence of overweight/obesity among 6–12-year-olds in the Pacific and 2) summarizing the known causes of overweight/obesity among 6-12-year-olds in the Pacific.

Introduction:

The introduction contains a lot of interesting and valuable information; however, this section could be better organized. More justification is needed to explain this target age group. Also, a more robust epidemiological background on overweight/obesity in the Pacific would be useful. There are some data from Pacific Islanders living in New Zealand, but no data from the Pacific islands. It is recommended that overweight/obesity data from adults and adolescents be provided to provide context for this issue in the region.

This section also states that collecting anthropometric data from Pacific youth is a priority, although there are limited data available, therefore it makes sense that summarizing available data is also an objective of this review.

Results:

- In the first paragraph on page 12, please revise the verbiage to state "northern jurisdictions", and "US territories, commonwealths, and freely associate states".
- In paragraph 3 on page 12, please specify age groups for all OWOB prevalence data listed, as these vary slightly in each jurisdiction.
- Figure 3 is not necessary, please consider removing.
- Figure 4 is quite small but provides a useful summary, consider making this larger.
- The results section summarizes OWOB in the Pacific, so this should be a second objective of this review.

Discussion:

- This section begins with a summary of OWOB prevalence data based on this review, so again, this should be considered as an objective.
- In paragraph 1 of this section, it is stated that "high prevalence of OWOB in the region was mainly explained by...". Please consider rewording considering that there is no research that can fully understand this complex issue. Perhaps state that "most commonly observed factors associated with childhood OWOB are...".
- Another limitation to lack of childhood OWOB data in the Pacific is the actual reporting of collected data. Many jurisdictions are collecting these data, but they are not being analyzed and reported, especially in publicly available reports. Consider adding this as a limitation.

Are the rationale for, and objectives of, the Systematic Review clearly stated?

Partly

Are sufficient details of the methods and analysis provided to allow replication by others? Yes

Is the statistical analysis and its interpretation appropriate?

Not applicable

Are the conclusions drawn adequately supported by the results presented in the review? Yes

Competing Interests: No competing interests were disclosed.

Reviewer Expertise: non-communicable disease epidemiology

I confirm that I have read this submission and believe that I have an appropriate level of expertise to confirm that it is of an acceptable scientific standard, however I have significant reservations, as outlined above.

Author Response 27 Oct 2023

olivier Galy

Authors: We thank the reviewer for it appraisals. We have done our best to address the concerns and hope that the manuscript is now improved.

1. The objective of this review needs to be clearly stated and used consistently throughout the article. Also, the author could consider expanding to two aims: 1) summarizing the prevalence of overweight/obesity among 6–12-year-olds in the Pacific and 2) summarizing the known causes of overweight/obesity among 6-12-year-olds in the Pacific.

Authors: We have rephrased some sentences in response to this recommendation. Please see Page 6 (last paragraph of the introduction)

2. A more robust epidemiological background on overweight/obesity in the Pacific would be useful. There are some data from Pacific Islanders living in New Zealand, but no data from the Pacific islands. It is recommended that overweight/obesity data from adults and adolescents be provided to provide context for this issue in the region.

Authors: We have added 2 sentences in response to this recommendation. Please see Page 5 line 44

3. In the first paragraph on page 12, please revise the verbiage to state "northern jurisdictions", and "US territories, commonwealths, and freely associate states". Authors: done. Please see Page 27 lines 166 to 168

4. In paragraph 3 on page 12, please specify age groups for all OWOB prevalence data listed, as these vary slightly in each jurisdiction.

Authors: done. Please see Page 27 lines 177 to 179

5. Figure 3 is not necessary, please consider removing.

Authors: done. Figure has been removed.

6. Figure 4 is quite small but provides a useful summary, consider making this larger. Authors: this is a comment that can be addressed by the editorial office only.

7. The results section summarizes OWOB in the Pacific, so this should be a second objective of this review.

Authors : This was addressed thru comment 1.

8. This section begins with a summary of OWOB prevalence data based on this review, so again, this should be considered as an objective. Authors : This was addressed thru comment 1.

9. In paragraph 1 of this section, it is stated that "high prevalence of OWOB in the region was mainly explained by...". Please consider rewording considering that there is no research that can fully understand this complex issue. Perhaps state that "most

commonly observed factors associated with childhood OWOB are...". Authors: sentence modified. Please see Page 29 line 263-265

10. Another limitation to lack of childhood OWOB data in the Pacific is the actual reporting of collected data. Many jurisdictions are collecting these data, but they are not being analyzed and reported, especially in publicly available reports. Consider adding this as a limitation.

Authors: sentence modified. Please see Page 32 line 399-401

Competing Interests: No competing interests were disclosed.