

OPEN ACCESS

EDITED BY Roberto Ranieri, San Paolo Hospital, Italy

REVIEWED BY
Moiz Usmani,
University of Florida, United States
Jacques L. Tamuzi,
Stellenbosch University, South Africa

*CORRESPONDENCE
Jisoo A. Kwon

☑ akwon@kirby.unsw.edu.au

RECEIVED 18 August 2023 ACCEPTED 20 February 2024 PUBLISHED 15 March 2024

CITATION

Kwon JA, Bretaña NA, Kronfli N, Dussault C, Grant L, Galouzis J, Hoey W, Blogg J, Lloyd AR and Gray RT (2024) Preparing correctional settings for the next pandemic: a modeling study of COVID-19 outbreaks in two high-income countries. Front. Public Health 12:1279572. doi: 10.3389/fpubh.2024.1279572

COPYRIGHT

© 2024 Kwon, Bretaña, Kronfli, Dussault, Grant, Galouzis, Hoey, Blogg, Lloyd and Gray. This is an open-access article distributed under the terms of the Creative Commons Attribution License (CC BY). The use, distribution or reproduction in other forums is permitted, provided the original author(s) and the copyright owner(s) are credited and that the original publication in this journal is cited, in accordance with accepted academic practice. No use, distribution or reproduction is permitted which does not comply with these terms.

Preparing correctional settings for the next pandemic: a modeling study of COVID-19 outbreaks in two high-income countries

Jisoo A. Kwon¹*, Neil A. Bretaña², Nadine Kronfli^{3,4}, Camille Dussault³, Luke Grant⁵, Jennifer Galouzis⁵, Wendy Hoey⁶, James Blogg⁶, Andrew R. Lloyd¹ and Richard T. Gray¹

¹Kirby Institute, UNSW Sydney, Sydney, NSW, Australia, ²University of South Australia, Adelaide, SA, Australia, ³Research Institute of the McGill University Health Centre, Montreal, QC, Canada, ⁴McGill University Health Centre, Montreal, QC, Canada, ⁵Corrective Services NSW, Sydney, NSW, Australia, ⁶Justice Health Forensic Mental Health Network NSW, Sydney, NSW, Australia

Introduction: Correctional facilities are high-priority settings for coordinated public health responses to the COVID-19 pandemic. These facilities are at high risk of disease transmission due to close contacts between people in prison and with the wider community. People in prison are also vulnerable to severe disease given their high burden of co-morbidities.

Methods: We developed a mathematical model to evaluate the effect of various public health interventions, including vaccination, on the mitigation of COVID-19 outbreaks, applying it to prisons in Australia and Canada.

Results: We found that, in the absence of any intervention, an outbreak would occur and infect almost 100% of people in prison within 20 days of the index case. However, the rapid rollout of vaccines with other non-pharmaceutical interventions would almost eliminate the risk of an outbreak.

Discussion: Our study highlights that high vaccination coverage is required for variants with high transmission probability to completely mitigate the outbreak risk in prisons.

KEYWORDS

COVID-19, SARS-CoV-2, modeling, prison, Australia, Canada

1 Introduction

Since the start of the coronavirus disease (COVID-19) pandemic in early 2020, correctional facilities around the world have experienced significant outbreaks of severe-acute-respiratory-syndrome-related coronavirus (SARS-CoV-2) (1–5). Such facilities (including gaols/jails, prisons, and other custodial settings), termed here "prisons," are vulnerable to outbreaks of SARS-CoV-2 and other highly transmissible respiratory infections due to their congregate nature with unavoidable close contact between people. People in prison are particularly vulnerable to severe COVID-19 given the higher prevalence of co-morbidities and poorer social determinants of health compared to the general population (2, 6, 7). Prisons' enclosed environments mean that SARS-CoV-2 can easily spread between people in prison, correctional

and healthcare staff (for an Australian prison setting and this terminology will be used throughout the manuscript)/correctional employees (in a Canadian prison setting), and visitors. The transfer of people in prison between correctional facilities and into the community can also fuel outbreaks in other facilities and into surrounding communities (8). Significant outbreaks of COVID-19 occurred in high-income country prison settings. For example, there was a reported 50% prevalence of COVID-19 among inmates in the Federal Training Center of Correctional Service of Canada (9) and in a residential treatment unit at the Cook County Jail, Chicago, Illinois, United States (10) during 2020. In another prison setting in the United States, the attack rate was estimated at 82% in one dormitory during April–May 2020 (11).

Prisons are therefore high-priority settings for coordinated public health responses to the COVID-19 pandemic and future outbreaks of other respiratory infections (3, 12–15). However, the response to COVID-19 in prisons has been hampered due to limited access and use of personal protective equipment (PPE) in resource-limited settings, poorer access and delay the vaccination and vaccine hesitancy, security and logistical constraints, frequent movement of people between correctional settings, and the continuous entry and exit of people into the prison (16–20). Correctional settings, therefore, require system-level and evidence-based responses (21, 22).

There have been several modeling studies evaluating the potential impact of prison-specific interventions to mitigate COVID-19 outbreaks in correctional settings. It was estimated that a large COVID-19 outbreak would be expected in prisons without both non-pharmaceutical interventions (NPIs) such as the use of PPE for people in prison and staff, decarceration of people in prison, quarantine at reception, isolation of people who are infected with COVID-19, and vaccination (23-27), particularly with delta and omicron variants (28-30), resulting in significant mortality (31). These models, however, did not consider the heterogeneous transmission network inside prisons, the characteristics of the population (among whom there is an increased risk of severe disease), and, for the most part, failed to use real-world data for calibration. These previous studies also neglected to focus on the combination of public health interventions that could potentially mitigate COVID-19 outbreaks. To our knowledge, this is the first study which has sought to model a combination of intervention strategies using models validated with 'real-world' data. In this study, we aimed to develop a COVID-19 model for two high-income prison settings in Australia and Canada and validate the model outputs against outbreak data from these two settings, and evaluate the potential impact of various intervention scenarios in averting cases and morbidity.

2 Methods

We previously developed a COVID-19 Incarceration model by expanding on an existing spreadsheet model originally developed by Recidiviz¹ (32). The model aimed to capture additional complex features within prison environments, to reflect the mixing patterns between people in prison and correctional and healthcare staff, and to

1 https://www.recidiviz.org

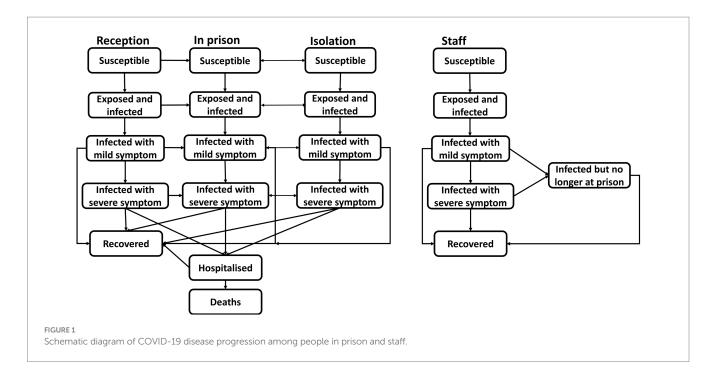
model a broad range of interventions and mitigation strategies for COVID-19 outbreaks. The model is publicly available under an open-access license (GNU General Public License, Version 3) via GitHub (33) along with a user manual. This study was approved by the Human Research Ethics Committee at the University of New South Wales Sydney, Australia (HC200780). No additional approval from the McGill University Health Center Research Ethics Board was necessary.

2.1 Settings for the Australian and Canadian prisons

The Australian prison is a maximum-level quarantine prison with approximately 1,000 adult men (>18 years old). The Canadian prison is the largest provincial prison in Quebec, where it was the epicenter of the SARS-CoV-2 epidemic, with a capacity of 1,400 adult men (>18 years old) (34, 35). Both prisons experienced SARS-CoV-2 outbreaks while multiple non pharmaceutical interventions (NPIs) were in place, but prior to a vaccine being available. A more detailed explanation of COVID-19 outbreaks in both prisons and interventions implemented will be explained later.

2.2 Model structure

The scenarios and structures of the model were informed by a reference group drawn from both healthcare and correctional organizations. A detailed explanation of the model structure is available elsewhere (36). Here we provide a summary and focus on the intervention scenarios investigated in the two settings. Briefly, the model is compartmental and implemented in Microsoft Excel (Redmond, WA). The model includes compartments representing the number of people in prison and staff who are susceptible, exposed, infectious, have mild illness, severe illness, are hospitalized, and recovered, with the number of deaths and new infections calculated daily (Figure 1). The model incorporates potential virus transmission between people in prison, correctional and healthcare staff, and visitors. It allows the designation of the prevalence of vulnerabilities in the population which could lead to severe COVID-19 disease, varied numbers of close contacts, and the daily intake and release of people in prison. People in prison are grouped by age in the model with a certain proportion in each age group considered 'vulnerable' to severe COVID-19 (classified as a patient of concern). Seven age-group cohorts were used for people in prison (0-19, 20-44, 45-54, 55-64, 65-74, 75-84, and 85+ years of age). The model incorporated the probability of showing symptoms, being hospitalized, and moving to critical or intensive care among those hospitalized (Table 1). Age-specific infection fatality rates were specified for each age group. As people in prison enter the prison, they are allocated to each age group based on the age distribution of the people currently incarcerated. The model is implemented in a difference equation framework with the number of people in each compartment updated daily over 120 days. The model tracks people in prison who enter the prison either through reception or via transfer from another correctional setting, the daily number of visitors, and correctional and healthcare staff working at the site. People in prison leave the model population to reflect the number that are released after the end of their sentence or released early as a public health mitigation measure. We assumed symptomatic people in prison were not released until



recovered. Staff are assumed to attend the prison site every day. Individuals from the community can visit the site every day to represent family visitors, but they are assumed to only have a limited number of contacts each visit (with a family member in prison and correctional staff).

The COVID-19 progression rates were based on published data. The transmission of COVID-19 from infected to susceptible people per close contact with an infectious person had a value of 0.05 for the alpha variant (42), a value based on epidemics in Wuhan, China, accounting for different contacts through school, home, work, and other contacts. While the distance used for a close contact varies internationally, we defined a close contact to be a distance of less than 1.5 meters for longer than 15 min. We assumed the transmission probability was 1.5 times higher for the delta variant (43), and two times higher for the omicron variant, compared to the alpha variant (29, 30). This transmission probability was adjusted to reflect the variable of susceptibility by age, the use of PPE (including masks, hand washing, and personal hygiene measures) and disease stage (Table 1). Viral shedding during the course of infection was considered to be low during the exposed stage (38), and hospitalized patients (assumed to be isolated) and healthcare workers were assumed to always wear PPE (assumed to be 1 in the 'Infectious' stage and from 0 'Exposure' to 0.8 among healthcare staff, Table 1). The number of contacts is specified in the model for each population group, and we assumed homogeneous mixing within the modeled prison setting. The effect of vaccination on preventing transmission and reducing hospitalization among people in prison and staff receiving the first and second dose is detailed in Table 1.

2.3 Interventions incorporated into the model

The effects of five intervention strategies to reduce the risk of COVID-19 transmission were incorporated into the model (Figure 2). All NPIs are delineated in light pink and vaccination in dark orange.

These include: 1. Deferred incarceration or early release of people in prison (decarceration), 2. Use of PPE by staff or people in prison, including gloves and masks, 3. Quarantine of new people in prison at reception assumed quarantine for 14 days for all newly admitted people in prison in single cells (preferred) or in groups (if quarantine capacity is limited), 4. Isolation of people in prison with suspected or proven infection (assumed isolation for 14 days), and 5. Vaccination of people in prison and staff. Each intervention was simulated individually or in combination (combining interventions from 1 to 4) for NPIs, and a combination of NPI with vaccination (combining interventions from 1 to 5).

2.4 Demographic data

We collected data regarding demographics and prison characteristics from Corrective Services New South Wales (CSNSW) and the Justice Health & Forensic Mental Health Network (JHFMHN) for the Australian prison and the Ministry of Public Security (52) for the Canadian prison. The number of contacts per person each day was estimated by: the average number of people in prison in each cell; yard capacity: the size of work, training, or exercise groups; the number of patients each healthcare staff see each day; the number of correctional staff working each shift and attending change-over meetings. The data was collected separately and provided by CSNSW. Although staff work in shifts, they were assumed to intermingle extensively during each shift resulting in a high number of contacts and sufficient enough to transmit the virus during shifts. The number of contacts per healthcare staff was estimated from the number of patients seen per day. It was assumed that 70-80% of healthcare staff have close contact with other correctional staff (personal communication with CSNSW and JHFMHN reference group). As this information was not available for the Canadian prison, we used similar intermingling and number of contacts per inmate and staff as the Australian prison as both facilities have similar structures and resources. We gathered all the detailed

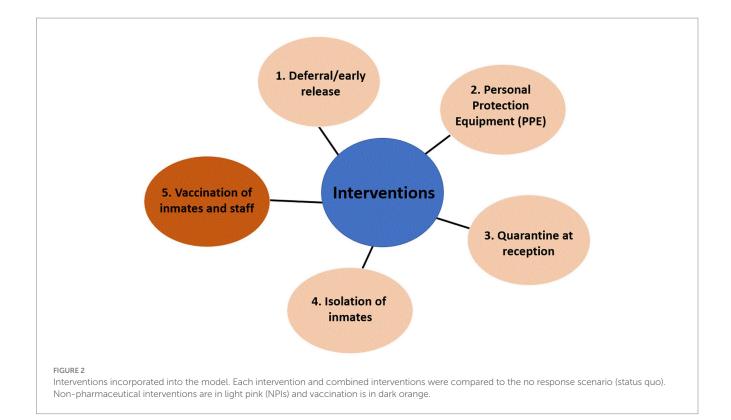
TABLE 1 Model inputs and parameter estimates.

Parameters	Value		Reference
Disease progression rates			
Time to symptoms	5.1 (3.5-5.8) days		(37)
Non-contagious incubation period	2 (1-3.3) days		(38)
Mild case recovery time	16 (12.8–19.2) days		(39)
Severe case recovery time	31 (14-42) days		(39)
Fatality from hospitalization	8.3 (6.4–9.96) days		(40)
The relative increase in mortality for vulnerable	1.6	Based on all-cause mortality for Indigenous vs. non-Indigenous	
		from Australian Bureau of Statistics (41).	
Transmission probability per contact			
Original variant	0.05 (0.045-0.055)		(42)
Delta variant	0.075(0.072-0.095)		(43)
Omicron variant	0.1 (0.087-0.12)		(29, 30)

Relative transmission probability by risk group		
Exposure	0	Assumption
Infectious	1.0	Base
Moderate/severe	0.2	Assumption
Hospitalized	0.2	Assumption
Quarantined/Isolated	1.0	Assumption
Healthcare staff	0.8	Assumption

Effectiveness of interventions				
Reduction in transmission due to handwashing		14 (11–21)%		(44)
Reduction in transmission due to wearing masks		85 (40-97)%		(45)
The sensitivity of infrared thermal scanner for fever		70 (60–90)%		(46)
Duration of quarantine		14 days	Assumption	
Duration of isolation		14 days	Assumption	
Percentage of neutralizing antibodies among vaccinated				
	First dose	50 (48-63)%		(47)
	Second dose	75 (50-84)%		
Efficacy of vaccine in preventing transmission				
Delta variant	First dose	56 (50-62)%		(48)
	Second dose	93 (86–93)%		
Omicron variant		28.6 (18.5–37.4)%		(49)
Efficacy of vaccine in reducing hospitalization				
Delta variant	First dose	70 (69–71)%		(48)
	Second dose	87 (86–89)%		
Omicron variant		57.3 (48.5-64.7)%		(49)

Age-dependent parameters								
Age groups	0-19	20-44	45-54	55-64	65-74	75-84	85+	
Proportion symptomatic	18%	41.5%	59%	73%	78%	78%	78%	(42)
Proportion of symptomatic hospitalized	0.0%	2.9%	6.2%	10.0%	14.2%	17.5%	18.4%	(50)
Proportion of hospitalized admitted to critical care (ICU)	5.0%	5.2%	9.3%	19.8%	35.3%	57%	70.8%	(51)
Infection fatality rate (IFR)	0.00%	0.09%	0.38%	1.26%	3.11%	6.04%	7.8%	(50)



data explained above through consultation with the reference group which was then incorporated into the parameters.

2.5 The baseline scenario

The Australian prison experienced an outbreak with the delta variant from 11 August 2021 following multiple entries of infected inmates and staff. There were multiple NPIs in place at the time of the outbreak including: decarceration of people in prison, reduction in contacts, quarantine for 14 days at reception (entry), isolation of people in prison with suspected or proven infection, PPE for people in prison and staff, and thermal screening of non-essential staff and family visitors. Note that decarceration of people in prison in the Australian prison strategy was existed but the population size was not changed during the outbreak of COVID-19.

The Canadian prison experienced an outbreak during the early stages of the pandemic from 15 April 2020 when staff infected with the alpha variant entered the prison. Prior to this outbreak, there were several NPIs already in place aimed at controlling the number of close contacts each day, including: isolation among people in prison with suspected or proven infection, cessation of all visitors, 14-day quarantine of newly incarcerated people, and the distribution of PPE for all staff. Distribution of PPE to all people in prison was introduced in this prison during the outbreak from 2 June 2020 onwards.

To correspond to what is believed to have occurred and set a 'baseline scenario' for both the Australian and Canadian prison models (Figure 3), we used the prison-specific demographic data as well as the interventions in place at the time of each prison's first outbreak. No vaccines were available in either prison at the time of the

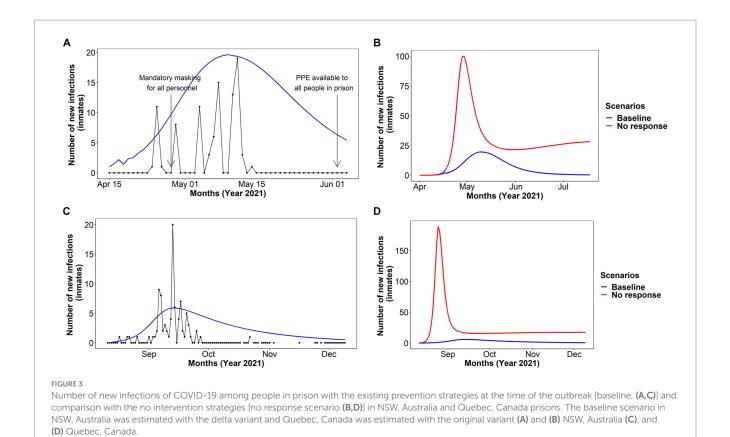
outbreak, however, vaccination began in the Australian prison among people in prison and staff during the outbreak and it likely contributed to mitigating the outbreak. In the Canadian prison, the first vaccine was administered on April 30, 2021 (personal communication on 19 January 2022, CIUSSS du Nord-de-l'Île-de-Montréal). A counterfactual 'no-response' scenario was run to see how large the COVID-19 outbreak could have been with no interventions in place (Figure 3).

2.6 Applications of the model

2.6.1 Scenarios simulated

We simulated each model intervention separately (using scenarios 1 to 5) and in a combination scenario for 120 days to project the potential epidemic of COVID-19 within people in prison and staff. The number of hospital and intensive care unit (ICU) beds required are estimated from the model.

For the vaccination scenarios, based on the advice of the reference group for the Australian prison, we assumed 50% of people in prison and 100% of staff were vaccinated (an estimate of the likely achievable coverage as vaccination of staff was mandated in the prison system). We assumed the same vaccination coverage among people in prison and staff in the Canadian prison as this information was not available. For intervention scenarios, we used the delta variant for both Australian and Canadian prisons to determine the impact of intervention strategies in both prisons. We further simulated a vaccination scenario using the omicron variant in both prisons to assess the possible impact of vaccination status in reducing COVID-19 outbreaks for variants with a higher transmission probability (Appendix).



3 Results

3.1 Model calibration and validation: impact of model assumptions in the Australian and Canadian prisons

Our model matched both the Australian and Canadian COVID-19 outbreaks well (Figure 3). In the Australian prison, where all NPIs were in place before the outbreak, the infections peaked on day 23 (Figure 3) with the first death from COVID-19 on day 26. The model estimated that there would have been 850 cumulative infections over 120 days with 1.7% of cases hospitalized at the peak of the infection (Table 2). In the Canadian prison, the infections peaked on day 28, with the first death from COVID-19 on day 33. The model estimated that there would have been 910 cumulative infections over 120 days with 80 people hospitalized at the peak of the infection (Table 2). Although the modeled estimates were higher than the number of people who were diagnosed with COVID-19 in the Canadian prison, we believe that there were undiagnosed cases in the prison (personal communication on 28th July 2020, CIUSSS du Nord-de-l'Île-de-Montréal). Therefore, the estimated modeling outbreak (blue line) was used as the baseline to assess the impact of the interventions compared to the baseline scenario.

3.2 Absence of interventions

3.2.1 Australian prison

Our model showed that, in the absence of any interventions (no response scenario, assuming admissions and releases continue), almost 100% of people in prison would become infected within 21 days of the outbreak, with 190 infections a day at the peak of the outbreak (day 14; Table 2; Figure 3). Within 120 days of the outbreak, a total of 180 deaths due to COVID-19 were estimated (with deaths yet to plateau by 120 days; Table 2). At the peak of prevalence, approximately 84% of correctional and 92% of healthcare staff would also be infected and unable to attend work at the prison (Supplementary Figure SA.1). Furthermore, our model estimated that if no response were in place, 470 hospital including 70 ICU beds would be needed at the peak of the outbreak in the local hospital facility (Table 2).

3.2.2 Canadian prison

For the following intervention scenarios in the Canadian prison, the delta variant was used to ensure consistency with the Australian prison. The model showed that, in the absence of a public health response (no response scenario), there would have been a large spike of COVID-19 cases (assuming admissions and releases continue) with almost 100% of people in prison becoming infected within 20 days (Figure 3). In this scenario, a total of 4,520 people in prison and staff would be infected during 120 days of an outbreak, with 160 deaths (Table 2). At the peak of the prevalence among people in prison, 94% of correctional and 83% of healthcare staff would also be infected and unable to attend work at the prison (Supplementary Figure SA.1). Our model estimated that if no response were in place, 320 hospital including 50 ICU beds would be needed at the peak of the outbreak (Table 2).

TABLE 2 Key indicators from a COVID-19 outbreak (delta variant) in two prisons under the no-response and intervention scenarios (people in prison and staff).

Scenarios	No-response (with entry and discharge continuing)	Deferral/early release	Provision of PPE to all staff/ people in prison	Quarantine at reception	Isolation of people in prison	Combination of all NPIs (Baseline)	Baseline + Vaccination
NSW, Australia							
Cumulative new infections	3,740 (3,390-4,020)	1,550 (1,340-1,720)	3,350 (2,740-3,680)	3,520 (3,150-3,820)	1,790 (1,550-2,030)	850 (720–940)	0 (0-1)
Cumulative mortality	180 (160-210)	100 (80–120)	160 (140–190)	170 (150–190)	100 (90–120)	60 (40-80)	0 (0-0)
Maximum number infected	960 (830–1,080)	590 (490-650)	780 (570–900)	860 (730–980)	370 (300–440)	50 (30-60)	1 (0-1)
Maximum number of daily cases	190 (140-250)	130 (80–160)	130 (80–170)	170 (130–230)	70 (50–90)	6 (3-9)	0 (0-0)
Day on maximum number of daily cases	Day 14 (Day 12-Day17)	Day 14 (Day12-Day16)	Day 18 (Day 15-Day 23)	Day 15 (Day 12-Day 17)	Day 15 (Day 12-Day18)	Day 34 (Day 25- Day 50)	Day 1 (Day 1- Day 1)
Maximum number in hospital	400 (360-420)	240 (200–260)	360 (290–380)	360 (320–380)	170 (140–190)	30 (20-40)	0 (0-0)
Day on maximum number in hospital	Day 28 (Day 24- Day 33)	Day 27 (Day 25-Day30)	Day 33 (Day 29-Day 41)	Day 28 (Day 24-Day 33)	Day 32 (Day 28-Day 36)	Day 58 (Day 47 -Day 77)	Day 7 (Day 4-Day 8)
Maximum number in ICU	70 (60–70)	40 (30–50)	60 (50-70)	60 (50-60)	30 (20–30)	5 (3-7)	0 (0-0)
Peak hospital bed use (%)	23.1% (20.9–24.3)%	13.7% (12.8–14.5)%	20.8% (16.8–22.3)%	20.7% (18.4–22.0)%	9.7% (8.0-11.2)%	1.7% (0.9–2.3)%	0.0% (0.0-0.0)%
Quebec, Canada	<u> </u>					,	
Cumulative new infections	4,520 (4,070-4,770)	1,380 (1,350-1,400)	3,430 (2,780-3,960)	4,000 (3,490-4,280)	4,290 (3,810-4,550)	910 (740–1,050)	1 (0-2)
Cumulative mortality	160 (110–200)	90 (50–110)	130 (80–170)	140 (90–170)	160 (100–190)	60 (40-80)	0 (0-0)
Maximum number infected	740 (630–800)	640 (540–710)	520 (400-620)	550 (460-600)	670 (570–720)	190 (100–270)	10 (0-10)
Maximum number of daily cases	130 (100–160)	100 (80–140)	70 (50–100)	100 (70–130)	110 (90–150)	20 (20-40)	1 (1-1)
Days on maximum number of daily cases	Day 16 (Day 13-Day 18)	Day 15 (Day 12-Day 18)	Day 23 (Day 17-Day 27)	Day 15 (Day 13-Day 18)	Day 16 (Day 13-Day 19)	Day 24 (Day 18-Day 28)	Day 1 (Day 1- Day 1)
Maximum number in hospital	270 (220–310)	230 (190–270)	230 (170–270)	210 (160-240)	260 (200–290)	80 (40–120)	0 (0-1)
Days on maximum number in hospital	Day 34 (Day 27-Day 38)	Day 31 (Day 25-Day 35)	Day 44 (Day 34-Day 50)	Day 35 (Day 27-Day 50)	Day 35 (Day 28-Day 40)	Day 44 (Day 36-Day 50)	0 (0-0)
Maximum number in ICU	50 (40-50)	40 (30–50)	40 (30–50)	40 (30-40)	40 (30–50)	10 (8–20)	0 (0-0)
Peak hospital bed use (%)	-	-	-	_	_	-	-

Each intervention is applied separately and in combination and run for 120 days. Results are for the overall population attending the prison site and are rounded to the nearest 10 (median, 95% confidence intervals).

3.3 Interventions

3.3.1 Australian prison

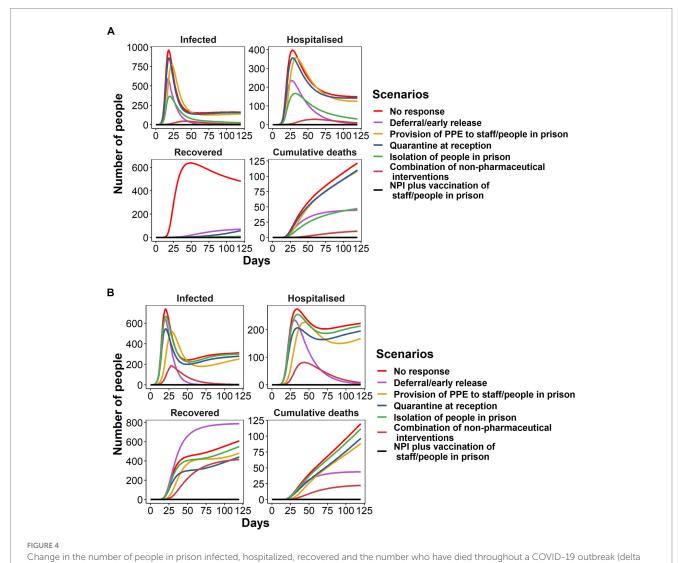
The model predicted that reducing the prison population size (decarceration) had the biggest impact in reducing infections (among both people in prison and staff) in the Australian prison (59% reduction in cumulative incidence), followed by isolation of people in prison (52% reduction), PPE (11% reduction), and quarantine at reception (6% reduction in reception prison; Figure 4A; Table 2). The model also showed that each intervention would reduce the number of occupied hospital and ICU beds (Table 2). In combination, the interventions (baseline) led to a substantially reduced outbreak with 77% fewer infections during the 120-day outbreak period compared to the no-response scenario (Figure 4A; Table 2).

3.3.2 Canadian prison

In the Canadian prison, decarceration also had the biggest impact in reducing cumulative infection over 120 days (69% reduction), followed by PPE (17% reduction), quarantine at reception (12% reduction), and isolation of people in prison (5% reduction) (Figure 4B; Table 2). The impact of isolation was smaller in the Canadian prison than in the Australian prison due to the reduced capacity for isolation and quarantine of people in prison (a maximum of 100 inmates for isolation and 252 for quarantine in the Canadian prison compared to a maximum of 900 for isolation and quarantine in the Australian prison). In the baseline scenario, 80% of COVID-19 infections were averted compared to the no-response scenario over 120 days (Figure 4B; Table 2).

3.3.3 Vaccination coverage among people in prison with/without NPIs

The model predicted immunization of people in prison and staff would have a substantial impact on COVID-19 outbreaks. Ensuring at least 50% of people in prison are vaccinated with 100% of staff fully vaccinated (following a mandate which occurred in Australia but not in Canada) from day 0 in both prison settings would completely prevent an outbreak from occurring if other NPIs remain in place during the 120-day outbreak period (Figure 4; Table 2). Our model predicted that



50% vaccination coverage among people in prison is not enough to prevent COVID-19 outbreaks when transmission probability is high such as for the omicron variant, which has twice the transmission probability of the alpha variant (Supplementary Figure SA.1). Furthermore, vaccinating 100% of people in prison and staff would still be insufficient prevent COIVD-19 outbreaks for omicron variant if NPIs are not in place (Supplementary Figure SA.1). Additionally, our model demonstrates that, if the vaccination coverage among inmates is sufficient enough (at least 50%), we can consider the relaxation of certain NPIs, provided that deferral and early release measures are in place (Supplementary Figure SA.2).

3.3.4 Coverage of vaccination among staff

Ensuring 100% of correctional and healthcare staff are fully vaccinated (defined as a minimum of two doses of any mRNA vaccine) would mitigate transmission among staff even without other NPIs ensuring there would be minimal impact on the workforce (with delta variant, Supplementary Figure SA.3). In this scenario, almost 77% of the outbreaks among staff would be reduced but would still occur among people in prison, with a slower growth rate and a lower peak in daily infections, even if the outbreak was initiated by a staff member.

4 Discussion

We developed a mathematical model incorporating the infrastructure of prison settings, COVID transmission, and disease dynamics. The model was used to assess combinations of targeted public health strategies to illustrate epidemic patterns and the effect of prevention or mitigation programs. The model can be readily adapted for application to different prison settings and to other respiratory viruses with similar transmission patterns, and so could be used for general pandemic preparedness in prison settings in the future. We applied the model to two prisons in two high-income countries -Australia and Canada, including the key characteristics of the prisons where real-world COVID-19 outbreaks occurred. Our model showed that modeling outputs predicted the COVID-19 caseload well, and highlighted the fact that there is a substantial risk of a major COVID-19 outbreak within prisons if an infected person/staff enters in the absence of control measures. Most importantly, our model demonstrated that NPI combined with vaccination (completely prevent an outbreak from occurring) was the most effective interventions, followed by decarceration (59-69% reduction in cumulative incidence over 120 days) in reducing COVID-19 outbreaks in prison settings.

The model showed that NPIs, and in particular, decarceration, can reduce the size of a COVID-19 outbreak within prisons and substantially reduce associated morbidity and mortality. Reducing the prison population size (decarceration), quarantine of people in prison at reception, and isolation of symptomatic people in prison are designed to reduce close contacts between infected and susceptible individuals—and essentially reduce the susceptible population within a prison, while the widespread use of PPE and vaccination reduces the risk of transmission during close contact. While these interventions are effective, our modeling showed that an outbreak could still occur. Our findings are important for resource-limited settings where access to vaccines in correctional settings may not available. For example, in Cambodia, prison authorities were urged to take action to reduce

COVID-19 outbreaks (53) as the average prison occupancy was greater than three times its capacity. Hence, a decision to release people from prison (primarily those who pose minimal risk to public safety) was made to reduce overcrowding (53). Reducing the number of people entering or leaving prisons to minimize the change of the COVID-19 outbreaks was also introduced in NSW prisons in the early outbreaks (54).

Where possible, vaccination of both people in prison and staff, combined with NPIs, will mitigate all future outbreaks and should be prioritized in countries where this has not occurred (55). Our model also highlighted that at the peak of prevalence among people in prison, 94% of correctional and 83% of healthcare staff would be infected and unable to attend work at prison. The loss of correctional and healthcare staff in person due to COVID-19, not only jeopardizes the safety and wellbeing of incarcerated individuals but also poses a significant threat to the public health of the wider community, as the virus can easily spread beyond the prison walls through staff members who may unknowingly carry the infection outside of the facility. Additionally, the absence of correctional staff can lead to a breakdown of order and security within the prison, making it more difficult to maintain the safety and rehabilitation of people in prison. Thus, it is crucial to prioritize the health and safety of correctional staff in order to ensure the overall well-being of both those incarcerated and the general public. It is also important to note that maintaining a high level of booster uptake is essential to ensure the immunity of both people in prison and staff in correctional settings which will help mitigate the risk of new outbreaks occurring.

Our study was calibrated to the actual COVID-19 outbreaks in both Australian and Canadian prisons with the interventions already in place. Our model showed that, in the absence of any interventions (no response scenario, assuming admissions and releases continue), almost 100% of people in prison would become infected within 3 weeks of the outbreak. In other prison settings, the prevalence of COVID-19 among inmates was 50% in the Federal Training Center of Correctional Service of Canada (9) and in a residential treatment unit at the Cook County Jail, Chicago, Illinois, United States (10). In the Louisiana prison, United States, the attack rate was estimated at 82% in dormitory C (11). It should be noted that these outbreaks occurred with the existence of intervention programs such as PPE, quarantine, isolation, and testing among symptomatic inmates. Furthermore, these outbreaks could potentially be underestimated because testing capacity was limited early in the outbreak (10), and serial testing was initiated a few weeks after the identification of the first COVID-19 case in inmates, which likely resulted in substantial transmission before the investigation (11). Therefore, it is challenging to estimate the potential scale of the outbreak in the absence of such interventions. In other prison modeling study (31), the baseline scenario in the model (with no mitigation measures in place) was calibrated to 80% of the population becoming infected, based on outbreaks that occurred in the community (51), where the transmission probability is far lower than in the prisons. Other studies have used varying transmission rates to reflect data on transmission within different parts of a prison (e.g., cells versus open areas). For our model we focused on the transmission per contact independent of where that contact occurred. We used a transmission probability per contact that aligned with other study estimates but took into consideration the increased risk due to the congregate nature and unavoidable close contacts that occur among individuals in prison settings. The model

we developed is also relatively simple so that it can be readily adapted to different prison settings and to other respiratory viruses. Any overestimation will not change the main findings and key messages of our study.

Our study also emphasized that high vaccination coverage, combined with NPIs, is required to mitigate the outbreak risk in prisons, especially for variants with high transmission probability. A recent modeling study in the United Kingdom assessed the impact of vaccination, combined with various restriction levels (different rules in place to reduce close contacts including opening of non-essential shops, retails, traveling throughout the country or abroad, national lockdown), in reducing the number of people hospitalized and deaths due to COVID-19 (56). The model highlighted that even with low level restrictions, vaccination can prevent number of people being hospitalized. The feasibility of achieving this comprehensive approach will likely vary across prisons, depending on the available resources, health and correctional infrastructure, and nature of operations within the facility. Another modeling study also showed that the combination of NPIs and vaccination can prevent deaths due to COVID-19, but required immense effort (23, 57). For example, more than doubling of the vaccination rate was needed to halve the deaths within 100 days (57). Therefore, it is evident that ongoing NPIs are needed in prison even if the vaccination rates are high, particularly with the emergence of increasingly transmissible COVID-19 variants.

There are some limitations to our study. It is important to note that as our model is compartmental, it does not capture all the complexities within a prison, or the specific interactions between individuals. This means it may overestimate the magnitude of an outbreak in a prison where the internal structure includes multiple wings and yards that can be isolated from each other in the event of an outbreak. The results from a multivariate sensitivity analysis are provided in Supplementary Figure SA.4. A total of 1,000 simulations were conducted. The most significant parameters affecting the number of new infections among both people in prison and staff were transmission probability of COVID-19 and effectiveness in wearing mark. Our sensitivity analysis demonstrates that the number of new infections of COVID-19 among people in prison from the model covers the actual outbreak cases well (Supplementary Figure SA.5). Our model is also deterministic which means it does not capture probabilistic effects when the infection numbers are small. The model describes the movement between quarantine and isolation and the general prison population as an average rate equal to the inverse of the quarantine/isolation period. This means that there can be a slow release of infected individuals from quarantine/isolation in the model catalyzing an outbreak earlier than what might be expected. Depending on the intervention parameters, these are shown as a delayed trajectory with a slightly lower peak. However, people in prison in quarantine/isolation may still interact with staff, and exposed individuals may be released at the end of their quarantine/isolation periods, meaning that this slow spread of infection from quarantine/ isolation is not unrealistic. Our model did not take into account the reduction in population size resulting from policing and court orders during COVID-19 outbreaks. For our next study, we plan to develop a more detailed individual-based model that considers the movement of inmates between prisons and courts. The model also assumed that if staff became infected with COVID-19, they would not come to work for 7 days following infection, in alignment with the work order by Corrective Services in NSW, Australia. This assumption may overestimate the actual number of staff infected and unable to attend work in the prison, as some staff may still be infected with COVID-19 but remain asymptomatic. However, we believe our primary message of emphasizing the need for interventions in prisons to prevent outbreaks in the 'no response scenario' will remain consistent and supported with the case where the prisons were temporarily closed, and inmates were kept in their cells due to a chronic staff shortage in late 2022, in NSW prisons, Australia (58). Finally, our model does not describe the impact of varied testing strategies for COVID-19.

Our study has several strengths. While our model was designed to investigate interventions for SARS-CoV-2 transmission in prisons, its structure is flexible enough to consider other respiratory infections in other closed population settings by changing the transmission probability. It also ensures flexibility to define and assess different scenarios and a combination of targeted public health strategies to illustrate epidemic patterns and the effect of prevention or mitigation programs. Here, we focused on COVID-19 outbreaks in two 'real-world' prison settings with intervention strategies to mitigate future outbreaks. Finally, the Australian and Canadian prisons were both male prisons, however, model inputs were based on published data for both females and males. Therefore, our findings are likely generalizable to female prisons.

In conclusion, our analysis demonstrates that the entry of one infected person into prison is sufficient to establish an outbreak, infecting almost all people in prison within 120 days in the absence of an intervention. A high vaccination coverage, in combination with other NPIs, would eliminate the risk of an outbreak in a prison, but the feasibility of these interventions will depend on both the health and custodial infrastructure of the facility. Lessons learnt from this study can be used to evaluate other respiratory viruses in congregate settings in the future.

Data availability statement

The model is publicly available under an open-access license (GNU General Public License, Version 3) via GitHub (33) along with a user manual. Further inquiries can be directed to the corresponding author.

Ethics statement

The studies involving humans were approved by this study was approved by the Human Research Ethics Committee at the University of New South Wales Sydney, Australia (HC200780). No additional approval from the McGill University Health Center Research Ethics Board was necessary. The studies were conducted in accordance with the local legislation and institutional requirements. Written informed consent for participation was not required from the participants or the participants' legal guardians/next of kin because This project used a quantitative research methodology (mathematical modeling) that included the secondary use of existing datasets. The study used datasets already collected and held by reference groups and made available for the project these organizations have commissioned. The study

used existing aggregated data on all persons who are in prison, designated by age, gender, security classification, and Aboriginal status. No new data collection, surveys or interviews has been undertaken for this project. Reference groups were formed to work closely with the modeling team to assist with data interpretation collation, guide the development of the models and modeling scenarios, and provide feedback on the results. The reference group met regularly to discuss the progress of the project. As such, the written informed consent was waved as seeking consent would involve re-identification individuals in order to contact them, which in itself could constitute a breach of privacy.

Author contributions

JK: Conceptualization, Data curation, Formal analysis, Methodology, Software, Validation, Visualization, Writing – original draft, Writing – review & editing. NB: Conceptualization, Writing – original draft, Writing – review & editing. NK: Conceptualization, Data curation, Methodology, Resources, Visualization, Writing – review & editing. CD: Data curation, Resources, Writing – review & editing. LG: Conceptualization, Data curation, Investigation, Methodology, Resources, Supervision, Writing – review & editing. JG: Data curation, Resources, Writing – review & editing. JB: Methodology, Resources, Writing – review & editing. JB: Methodology, Resources, Writing – review & editing. AL: Conceptualization, Funding acquisition, Investigation, Methodology, Supervision, Writing – original draft, Writing – review & editing. RG: Conceptualization, Investigation, Methodology, Supervision, Writing – original draft, Writing – review & editing.

Funding

The author(s) declare financial support was received for the research, authorship, and/or publication of this article. This study was funded by Corrective Services NSW. The Kirby Institute is funded by the Australian Government Department of Health and is affiliated with the Faculty of Medicine, UNSW Sydney.

References

- 1. The COVID Prison Project. News about COVID-19 in Prisons across the World. (2020). Available at: https://covidprisonproject.com/additional-resources/global-outbreaks/.
- 2. Yang H, Thompson JR. Fighting covid-19 outbreaks in prisons. $BMJ.\ (2020)$ 369:m1362. doi: $10.1136/\mathrm{bmj.m}1184$
- 3. Wang EA, Western B, Berwick DM. COVID-19, Decarceration, and the role of clinicians, health systems, and payers: a report from the National Academy of Sciences, engineering, and medicine. *JAMA*. (2020) 324:2257–8. doi: 10.1001/jama.2020.22109
- 4. Kronfli N, Dussault C, Maheu-Giroux M, Halavrezos A, Chalifoux S, Park H, et al. Importance of occupation for SARS-CoV-2 seroprevalence and COVID-19 vaccination among correctional workers in Quebec, Canada: a cross-sectional study. *Front Public Health*. (2022) 10:1021871. doi: 10.3389/fpubh.2022.1021871
- Kronfli N, Dussault C, Maheu-Giroux M, Halavrezos A, Chalifoux S, Sherman J, et al. Seroprevalence and risk factors for severe acute respiratory syndrome coronavirus 2 among incarcerated adult men in Quebec, Canada, 2021. Clin Infect Dis. (2022) 75:e165–73. doi: 10.1093/cid/ciac031

Acknowledgments

We acknowledge Nicola Archer-Faux from Department of Communities and Justice, Kimberley Conlan from Corrective Services NSW, Joshua Taylor from NSW health, Colette McGrath from Justice Health Forensic Mental Health Network NSW, Kevin Corcoran from Corrective Services NSW, Andrew Warren and Justine Kunz from the Recidiviz team, and David Boettiger from the Kirby Institute, UNSW for their input.

Conflict of interest

The authors declare that the research was conducted in the absence of any commercial or financial relationships that could be construed as a potential conflict of interest.

Publisher's note

All claims expressed in this article are solely those of the authors and do not necessarily represent those of their affiliated organizations, or those of the publisher, the editors and the reviewers. Any product that may be evaluated in this article, or claim that may be made by its manufacturer, is not guaranteed or endorsed by the publisher.

Author disclaimer

The views expressed in this publication do not necessarily represent the position of the Australian Government or le Ministère de la Sécurité publique, Canada.

Supplementary material

The Supplementary material for this article can be found online at: https://www.frontiersin.org/articles/10.3389/fpubh.2024.1279572/full#supplementary-material

- 6. Dumont DM, Brockmann B, Dickman S, Alexander N, Rich JD. Public health and the epidemic of incarceration. *Annu Rev Public Health*. (2012) 33:325–39. doi: 10.1146/annurev-publhealth-031811-124614
- 7. Kinner SA, Streitberg L, Butler T, Levy M. Prisoner and ex-prisoner health improving access to primary care. *Aust Fam Physician*. (2012) 41:535–7. doi: 10.3316/informit.581971833512371
- 8. Stanley LL. Influenza at san Quentin prison, California. *Public Health Rep.* (1896-1970) 34:996–1008. doi: 10.2307/4575142
- 9. Blair A, Parnia A, Siddiqi A. Testing lags and emerging COVID-19 outbreaks in federal penitentiaries: a view from Canada. *Can Commun Dis Rep.* (2021) 47:66–76. doi: 10.14745/ccdr.v47i01a10
- 10. Zawitz C, Welbel S, Ghinai I, Mennella C, Levin R, Samala U, et al. Outbreak of COVID-19 and interventions in a large jail Cook County, IL, United States, 2020. *Am J Infect Control*. (2021) 49:1129–35. doi: 10.1016/j.ajic.2021.03.020
- 11. Njuguna H, Wallace M, Simonson S, Tobolowsky FA, James AE, Bordelon K, et al. Serial laboratory testing for SARS-CoV-2 infection among incarcerated and detained persons in a correctional and detention facility Louisiana, April–may

- 2020. MMWR Morb Mortal Wkly Rep. (2020) 69:836–40. doi: 10.15585/mmwr. mm6926e2
- 12. Kinner SA, Young JT, Snow K, Southalan L, Lopez-Acuna D, Ferreira-Borges C, et al. Prisons and custodial settings are part of a comprehensive response to COVID-19. *Lancet Public Health*. (2020) 5:e188–9. doi: 10.1016/S2468-2667(20)30058-X
- 13. World Health Organization. Preparedness, prevention and control of COVID-19 in prisons and other places of detention: Interim guidance. Regional Office for Europe. Geneva: World Health Organization (2021).
- 14. Centers for Disease Control and Prevention (CDC). Interim guidance on management of Coronavirus Disease 2019 (COVID-19) in correctional and detention facilities (2022). Available at: https://www.cdc.gov/coronavirus/2019-ncov/community/correction-detention/guidance-correctional-detention.html.
- 15. Lopez WD, Kline N, LeBron AMW, Novak NL, De Trinidad Young ME, Gonsalves G, et al. Preventing the spread of COVID-19 in immigration detention Centers requires the release of detainees. *Am J Public Health*. (2021) 111:110–5. doi: 10.2105/AIPH.2020.305968
- 16. Lessard D, Ortiz-Paredes D, Park H, Varsaneux O, Worthington J, Basta NE, et al. Barriers and facilitators to COVID-19 vaccine acceptability among people incarcerated in Canadian federal prisons: a qualitative study. *Vaccine X*. (2022) 10:100150. doi: 10.1016/j.jvacx.2022.100150
- 17. Ortiz-Paredes D, Varsaneux O, Worthington J, Park H, MacDonald SE, Basta NE, et al. Reasons for COVID-19 vaccine refusal among people incarcerated in Canadian federal prisons. *PLoS One*. (2022) 17:e0264145. doi: 10.1371/journal.pone.0264145
- 18. Romanchuk K, Linthwaite B, Cox J, Park H, Dussault C, Basta NE, et al. Determinants of SARS-CoV-2 vaccine willingness among people incarcerated in 3 Canadian federal prisons: a cross-sectional study. *CMAJ Open.* (2022) 10:E922–9. doi: 10.9778/cmajo.20210248
- 19. Zolotarova T, Dussault C, Park H, Varsaneux O, Basta NE, Watson L, et al. Education increases COVID-19 vaccine uptake among people in Canadian federal prisons in a prospective randomized controlled trial: the EDUCATE study. *Vaccine*. (2023) 41:1419–25. doi: 10.1016/j.vaccine.2023.01.040
- 20. Justice Health and Forensic Mental Health Network. In response to 'Prisoners being denied vaccinations': Justice Health and Forensic Mental Health Network. Available at: https://www.justicehealth.nsw.gov.au/about-us/news-and-events/media-statements (Accessed September 31, 2021).
- 21. World Health Organization. Preparedness, prevention and control of COVID-19 in prisons and other places of detention. Denmark: World Health Organization (2021).
- 22. Duarte C, Cameron DB, Kwan AT, Bertozzi SM, Williams BA, McCoy SI. COVID-19 outbreak in a state prison: a case study on the implementation of key public health recommendations for containment and prevention. *BMC Public Health*. (2022) 22:977. doi: 10.1186/s12889-022-12997-1
- 23. Ryckman T, Chin ET, Prince L, Leidner D, Long E, Studdert DM, et al. Outbreaks of COVID-19 variants in US prisons: a mathematical modelling analysis of vaccination and reopening policies. *Lancet Public Health*. (2021) 6:e760–70. doi: 10.1016/S2468-2667(21)00162-6
- 24. Adiga A, Dubhashi D, Lewis B, Marathe M, Venkatramanan S, Vullikanti A. Mathematical models for COVID-19 pandemic: a comparative analysis. *J Indian Inst Sci.* (2020) 100:793–807. doi: 10.1007/s41745-020-00200-6
- 25. Anastassopoulou C, Russo L, Tsakris A, Siettos C. Data-based analysis, modelling and forecasting of the COVID-19 outbreak. *PLoS One.* (2020) 15:e0230405. doi: 10.1371/journal.pone.0230405
- 26. Jewell NP, Lewnard JA, Jewell BL. Predictive mathematical models of the COVID-19 pandemic: underlying principles and value of projections. *JAMA*. (2020) 323:1893–4. doi: 10.1001/jama.2020.6585
- 27. Kucharski AJ, Russell TW, Diamond C, Liu Y, Edmunds J, Funk S, et al. Early dynamics of transmission and control of COVID-19: a mathematical modelling study. *Lancet Infect Dis.* (2020) 20:553–8. doi: 10.1016/S1473-3099(20)30144-4
- 28. Irvine M, Coombs D, Skarha J, Del Pozo B, Rich J, Taxman F, et al. Modeling COVID-19 and its impacts on U.S. immigration and customs enforcement (ICE) detention facilities, 2020. *J Urban Health*. (2020) 97:439–47. doi: 10.1007/s11524-020-00441-x
- 29. Yang W, Shaman L. SARS-CoV-2 transmission dynamics in South Africa and epidemiological characteristics of the omicron variant. *medRxiv*. (2021) 2021:1268073. doi: 10.1101/2021.12.19.21268073
- 30. Madewell ZJ, Yang Y, Longini IM Jr, Halloran ME, Dean NE. Household secondary attack rates of SARS-CoV-2 by variant and vaccination status: an updated systematic review and meta-analysis. *JAMA Netw Open.* (2022) 5:e229317. doi: 10.1001/jamanetworkopen.2022.9317
- 31. Lofgren ET, Lum K, Horowitz A, Mabubuonwu B, Meyers K, Fefferman NH. Carceral amplification of COVID-19: impacts for community, corrections officer, and incarcerated population risks. *Epidemiology*. (2022) 33:480–92. doi: 10.1097/EDE.00000000000001476
- 32. Recidiviz. COVID-19 Incarceration Model (2020). Available at: https://www.recidiviz.org/.

- $33. \ Covid 19\text{-}closed\text{-}pop\text{-}models.\ (2021).\ Available\ at:\ https://github.com/The\text{-}Kirby-Institute/covid 19\text{-}closed\text{-}pop\text{-}models.$
- 34. Gouvernement du Québec. Étude des crédits 2019-2020. (2019).
- 35. Nombre de cas dans les Établissements de Détention. (2021). Available at: https://www.quebec.ca/sante/problemes-de-sante/a-z/corona-virus-2019/situation-coronavirus-quebec/#c57309 (Accessed September 30, 2021).
- 36. Kwon JA, Bretana NA, Grant L, Galouzis J, Hoey W, Blogg J, et al. The COVID-19 incarceration model: a tool for corrective staff to analyse COVID-19. *medRxiv*. (2021) 12:54–66. doi: 10.1101/2021.02.18.21252032
- 37. Lauer SA, Grantz KH, Bi Q, Jones FK, Zheng Q, Meredith HR, et al. The incubation period of coronavirus disease 2019 (COVID-19) from publicly reported confirmed cases: estimation and application. *Ann Intern Med.* (2020) 172:577–82. doi: 10.7326/M20.0504
- 38. He X, Lau EHY, Wu P, Deng X, Wang J, Hao X, et al. Temporal dynamics in viral shedding and transmissibility of COVID-19. $Nat\ Med$. (2020) 26:672–5. doi: 10.1038/s41591-020-0869-5
- 39. World Health Organization. Report of the WHO-China Joint Mission on Coronavirus Disease 2019 (COVID-19). Geneva: World Health Organization (2020).
- 40. Linton NM, Kobayashi T, Yang Y, Hayashi K, Akhmetzhanov AR, Jung SM, et al. Incubation period and other epidemiological characteristics of 2019 novel coronavirus infections with right truncation: a statistical analysis of publicly available case data. *J Clin Med.* (2020) 9. doi: 10.3390/jcm9020538
- 41. Australian Bureau of Statistics. Causes of death, Australia: Australian Bureau of Statistics (2018). Available at: https://www.abs.gov.au/statistics/health/causes-death/causes-death-australia/latest-release.
- 42. Davies NG, Klepac P, Liu Y, Prem K, Jit M, Pearson CAB, et al. Age-dependent effects in the transmission and control of COVID-19 epidemics. *Nat Med.* (2020) 26:1205–11. doi: 10.1038/s41591-020-0962-9
- 43. Davies NG, Abbott S, Barnard RC, Jarvis CI, Kucharski AJ, Munday JD, et al. Estimated transmissibility and impact of SARS-CoV-2 lineage B.1.1.7 in England. *Science*. (2021) 372. doi: 10.1126/science.abg3055
- 44. Rabie T, Curtis V. Handwashing and risk of respiratory infections: a quantitative systematic review. *Trop Med Int Health.* (2006) 11:258–67. doi: 10.1111/j.1365-3156. 2006.01568.x
- 45. Chu DK, Akl EA, Duda S, Solo K, Yaacoub S, Schunemann HJ, et al. Physical distancing, face masks, and eye protection to prevent person-to-person transmission of SARS-CoV-2 and COVID-19: a systematic review and meta-analysis. *Lancet.* (2020) 395:1973–87. doi: 10.1016/S0140-6736(20)31142-9
- 46. Gostic K, Gomez AC, Mummah RO, Kucharski AJ, Lloyd-Smith JO. Estimated effectiveness of symptom and risk screening to prevent the spread of COVID-19. *eLife*. (2020) 9:9. doi: 10.7554/eLife.55570
- 47. Pouwels KB, Pritchard E, Matthews PC, Stoesser N, Eyre DW, Vihta KD, et al. Effect of Delta variant on viral burden and vaccine effectiveness against new SARS-CoV-2 infections in the UK. *Nat Med.* (2021) 27:2127–35. doi: 10.1038/s41591-021-01548-7
- 48. Peter Doherty Institute for Infection and Immunity. Doherty modelling report for National Cabinet 30 July, 2021. (2021).
- 49. Song S, Madewell ZJ, Liu M, Longini IM, Yang Y. Effectiveness of SARS-CoV-2 vaccines against omicron infection and severe events: a systematic review and meta-analysis of test-negative design studies. *Front Public Health.* (2023) 11:1195908. doi: 10.3389/fpubh.2023.1195908
- 50. Verity R, Okell LC, Dorigatti I, Winskill P, Whittaker C, Imai N, et al. Estimates of the severity of coronavirus disease 2019: a model-based analysis. *Lancet Infect Dis.* (2020) 20:669–77. doi: 10.1016/S1473-3099(20)30243-7
- 51. Ferguson NM, Laydon D, Nedjati-Gilani G, Imai N, Ainslie K, Baguelin M, et al. Report 9: Impact of non-pharmaceutical interventions (NPIs) to reduce COVID-19 mortality and healthcare demand. London: Imperial College London (2020).
- 52. Infocentre correctionnel. Données issues du système DACOR. (2020).
- 53. Human Rights Watch. *Cambodia: Urgently Address Covid-19 Outbreak in Prisons.* (2021). Available at: https://www.hrw.org/news/2021/05/23/cambodia-urgently-address-covid-19-outbreak-prisons.
- 54. Blogg J, McGrath C, Galouzis J, Grant L, Hoey W. Lessons learned from keeping NSW's prisons COVID-free. *Int J Prison Health*. (2021) 17:398–405. doi: 10.1108/IJPH-09-2020-0073
- 55. Kronfli N, Akiyama MJ. Prioritizing incarcerated populations for COVID-19 vaccination and vaccine trials. *EClinicalMedicine*. (2021) 31:100659. doi: 10.1016/j. eclinm.2020.100659
- 56. Rinaldi G, Menon PP, Ferrara A, Strain WD, Edwards C. Epidemiological model based periodic intervention policies for COVID-19 mitigation in the United Kingdom. *Sci Rep.* (2022) 12:15660. doi: 10.1038/s41598-022-19630-6
- $57.~\rm Xu$ Z, Wu B, Topcu U. Control strategies for COVID-19 epidemic with vaccination, shield immunity and quarantine: a metric temporal logic approach. PLoS One. (2021) 16:e0247660. doi: 10.1371/journal.pone.0247660
- 58. Sato K. Inmates in lockdown, prisons closed due to chronic correctional officer staff shortages. ABC Western Plains (2023).