HHS Public Access

Author manuscript

J Am Chem Soc. Author manuscript; available in PMC 2016 February 18.

Published in final edited form as:

J Am Chem Soc. 2015 February 18; 137(6): 2195–2198. doi:10.1021/ja512946e.

Single-Electron Transmetalation: An Enabling Technology for Secondary Alkylboron Cross-Coupling

David N. Primer[†], Idris Karakaya^{†,‡}, John C. Tellis[†], and Gary A. Molander^{†,*}

[†]Roy and Diana Vagelos Laboratories, Department of Chemistry, University of Pennsylvania, Philadelphia, Pennsylvania 19104-6323, United States

[‡]Department of Chemistry, Faculty of Sciences and Letters, Osmaniye Korkut Ata University, 80000 Osmaniye, Turkey

Abstract

Single-electron-mediated alkyl transfer affords a novel mechanism for transmetalation, enabling cross-coupling under mild conditions. Here, general conditions are reported for cross-coupling of secondary alkyltrifluoroborates with an array of aryl bromides mediated by an Ir photoredox catalyst and a Ni cross-coupling catalyst.

Transition-metal-catalyzed cross-coupling reactions are an indispensable mainstay in the repertoire of modern synthetic chemists. Their tremendous impact is evidenced by everincreasing prevalence in laboratories ranging from academic settings to large-scale industrial manufacture. As an illustrative example, a recent study revealed that >60% of all C–C bondforming reactions performed by medicinal chemists can be classified as transition-metal-catalyzed cross-couplings. Despite widespread adaptation of cross-coupling methods to construct C–C bonds, these methods remain largely limited to $C_{\rm sp}^2$ -hybridized centers owing to the challenges associated with their $C_{\rm sp}^3$ -hybridized counterparts.

Often, the complications associated with alkyl cross-coupling are inherent to the nature of the $C_{sp}{}^3$ organometallic reagents themselves (Figure 1). The instability of alkylboranes, alkylzincs, or alkyl Grignard reagents often requires their preparation and immediate use in superstoichiometric amounts (2–4 equiv) to achieve high yields. Further, for many alkylmetallic reagents, harsher reaction conditions can lead to proto-demetalation instead of the desired cross-coupling. Particularly for the more attractive organoboron nucleophiles, this decomposition pathway is difficult to suppress because the conditions that exacerbate these side reactions (high temperatures and strong basicity are typically required for efficient transmetalation.

ASSOCIATED CONTENT

Supporting Information

Experimental details and spectral data. This material is available free of charge via the Internet at http://pubs.acs.org.

The authors declare no competing financial interest.

NOTE ADDED AFTER ASAP PUBLICATION

Reference 16 was replaced February 9, 2015.

^{© 2015} American Chemical Society

^{*}Corresponding Author.gmolandr@sas.upenn.edu.

In those Pd-catalyzed alkyl cross-couplings where efficient transmetalation can be achieved, often an ensuing β -hydride elimination generates alkene byproducts and off-cycle catalyst intermediates. Successive β -hydride eliminations and reinsertions lead to a mixture of difficult-to-remove regioisomeric products from an isomerically pure alkylmetal. Careful ligand and transition metal selection can overcome these issues to some extent, but regioselective cross-coupling is often impossible.

The most challenging aspect of traditional alkylboron cross-coupling is the slow rate of transmetalation, ⁶ a problem innate to the two-electron nature of the process. Because of the inherently low nucleophilicity of organoborons and the associated high energy of activation in the transmetalation, general approaches to secondary alkyl cross-coupling default to the more reactive alkylboranes, ^{6a} alkylzincs, ⁷ alkyl Grignard reagents, ⁸ and alkyllithiums. ⁹ These reagents can normally be cross-coupled in high yields, but their poor shelf life and lack of functional group tolerability limit their widespread application, particularly in the context of parallel synthesis for medicinal chemistry.

Azastannatranes provide a viable solution to this challenge, as methods developed with these stable reagents are mild, if untested with highly hindered systems. ¹⁰ However, their lack of both atom economy and commercial availability would appear to inhibit their widespread adoption, particularly given the perceived toxicity of organostannanes.

Among the more preferable organoboron reagents, a number of substrate-specific secondary alkyl cross-coupling reactions have been reported, but these always required electronic or functional group stabilization (β -carbonyl, 11 α -boryl, 12 α -alkoxy, 13 benzylic, 14 or allylic 15) to allow effective reaction. 16 A few isolated examples of cross-coupling with unactivated boronic acid derivatives exist, but these do not comprise a general strategy for alkyl cross-coupling. 4a,17 The most universal transformations to date involve cross-coupling with alkyltrifluoroborates or boronic acids under rigorous reaction conditions (3 equiv K_2CO_3 , 60–100 °C, 24–48 h). $^{4b-d}$ Most importantly, these methods are uniformly ineffective for more highly substituted systems such as 2-methylcycloalkylborons.

Recently, a novel concept for transmetalation based on a single-electron transfer (SET)-mediated pathway was reported. 18 In this alternate mechanistic approach, the traditional four-coordinate transition structure 19 was circumvented by a series of SET processes, 20 enabling cross-coupling at room temperature. It was quickly recognized that this method had profound implications for $C_{sp}{}^3-C_{sp}{}^2$ cross-coupling because of the mild nature of the reaction conditions. Instead of a high activation energy transmetalation, alkyl transfer was effected through radical combination with a transition metal-based catalyst complex—a nearly barrierless energetic process. 21 In such a transformation, exciting the photocatalyst provides virtually all of the energy necessary for the cross-coupling event, alleviating the need to heat the reactions. These conditions were anticipated to increase yields by limiting the side reactions that doomed previous alkyl Suzuki couplings.

Direct application of the previously reported SET strategy to secondary alkyltrifluoroborates was recognized as challenging because of their relatively high reduction potentials [+1.50 V vs SCE²²] as compared to their benzylic counterparts [+1.10 V vs SCE²²]. Exceeding the

electrochemical potentials of highly oxidizing photocatalyst $Ir(dFCF_3ppy)_2(bpy)PF_6$ (1) [+1.32 V vs SCE^{23}], these substrates appeared to be destined for failure because of their high electrochemical demands. Nevertheless, encouragement was found in cases where thermodynamically unfavorable SETs occur, particularly within the context of an irreversible oxidation or reduction. 22,24 Thus, only a small portion of the oxidation wave need overlap with the potential of the photocatalyst for the reaction to proceed, driven forward by irreversible C–B bond fragmentation.

Using this rationale, it was reasoned that visible light excitation of heteroleptic Ir^{III} photocatalyst **1** would generate the long-lived photoexcited *Ir^{III} complex **2**, which could perform the thermodynamically challenging oxidation of secondary alkyltrifluoroborate **3** to the corresponding secondary alkyl radical **4** and the reduced ground-state photocatalyst **5** (Figure 2). Combining this radical with ligated Ni⁰ complex **6**²⁵ would generate the alkyl-Ni^I complex **7**, which is capable of engaging aryl halide **8** in oxidative addition to form the high-valent Ni^{III} intermediate **9**. Subsequent reductive elimination would afford the cross-coupled product **10**, returning Ni^I-X species **11**. Reduction of **11**, with concurrent oxidation of **5**, regenerates the Ni⁰ and Ir catalysts.²⁶

As a result of recent computational studies, the catalytic cycle proposed here differs from that initially hypothesized, ¹⁸ where oxidative addition at Ni⁰ precedes radical combination. It is interesting, however, that both pathways converge on common intermediate 9 and, regardless of step order (oxidative addition before radical combination or vice versa), 9 is predicted to exist in equilibrium with ligated ArNi^{II}X species 12 and alkyl radical 4 through rapid and reversible homolytic cleavage of the Ni–C bond. Both pathways are energetically viable, but the low barrier for radical addition at Ni⁰ relative to oxidative addition at Ni⁰ would appear to favor the mechanism proposed in Figure 2 as being more representative of the predominant reaction pathway. Full computational details are forthcoming.²⁷

Initially, attempts to apply previous conditions for the crosscoupling of benzylic and secondary \alpha-alkoxyalkyltrifluoroborates [2.0 mol\% 1, 3.0 mol\% Ni(COD)₂/dtbbpy, acetone/ MeOH (10:1), 3.5 equiv lutidine] proved ineffective (<10% yield). The low yields achieved using that protocol appeared to be a consequence of the differing nature of the unstabilized, secondary alkyl radicals, where radical alkylation of arenes²⁸ and H-atom abstraction from the solvent²⁹ could outcompete combination with the Ni catalyst, which was present in low concentration. Using knowledge of established H-atom abstraction rates, ³⁰ these side reactions could be suppressed by the use of dioxane as solvent with careful monitoring of the reaction temperature. Next, various additives were determined to have a profound effect on the rate of the reaction and the amount of protodehalogenation side product observed. Of those additives screened, Cs₂CO₃ was the best for maximizing productive cross-coupling while limiting side reactions. The precise role of the base is not defined, but rate studies reveal that BF₃ appears to inhibit the reaction. Its removal by added base allows reactions to proceed to completion in a more timely manner. Applying these conditions to the crosscoupling of methyl 4-bromobenzoate with potassium cyclopentyltrifluoroborate furnished product 14 in a satisfactory 92% yield (see Supporting Information for full optimization studies). Control experiments in the absence of Ni, Ir, and light all confirmed the dual catalytic nature of this cross-coupling.

With suitable conditions [2.5 mol% **4**, 5 mol% NiCl₂·dme, 5 mol% dtbbpy, 1.5 equiv Cs₂CO₃, dioxane, 26 W compact fluorescent lightbulb (CFL), 24 °C, 24 h] in hand, the scope of the alkyltrifluoroborate component was explored (Table 1). Organoborons possessing various ring sizes were coupled in good to excellent yields. To ensure the scalability and efficiency of this secondary alkyl coupling, a gram-scale reaction generating **13** was performed with reduced loadings of Ir and Ni catalysts. Importantly, only 1.0 mol% of the photoredox catalyst and 2.0 mol% of the Ni catalyst were required, and under these conditions the cross-coupling of methyl 4-bromobenzoate with potassium cyclohexyltrifluoroborate was accomplished to afford **13** in 73% yield after 36 h.

When moving to smaller ring sizes, particularly cyclobutyl and cyclopropyl systems, where occupying an orbital with greater s-character destabilizes the resultant radical, yields suffered. In fact, for the cyclopropyl substrate, no reaction was observed. This poor reactivity serves to highlight the complementary nature of this method compared to established methods for C_{sp}^2 - and C_{sp}^2 -like cross-coupling, where the two-electron transmetalation regime has proven quite effective. Isopropyl- and *sec*-butyltrifluoroborates were also coupled in good yields. For these substrates, where isomerization would lead to different products, only the desired regioisomer was observed.

To probe further the limits of the isomeric fidelity observed in this transformation, several more bulky secondary alkyltrifluoroborates were explored. Gratifyingly, products derived from 2-methylcyclopentyl and 2-methylcyclohexyl substrates were also isolated without rearrangement, and the products were exclusively the trans diastereomer. Remarkably, an even more sterically demanding pinane derivative, 23, was an able partner.

Aliphatic heterocyclic ring systems containing oxygen (22) and protected nitrogen (21), which have proven to be recalcitrant in previous cross-coupling methods, ^{4b} did not significantly reduce yields under the photoredox cross-coupling protocol. In particular, aryl piperidines structurally analogous to 21, which are highly desired for incorporation into pharmaceutical libraries, ³² could be accessed in excellent yield.

Substituted aryl bromides were screened to explore the scope of functional group tolerance (Table 2). During this process, a variety of trifluoroborates were used, particularly those that were *both unsymmetrical and sterically encumbered*, in an effort to showcase the mild nature of these cross-couplings. In previous work under Pd catalysis, 2-methylcycloalkylborons were observed to isomerize during the reaction, leading to a complex mixture where cross-coupling at the less sterically crowded positions was preferred. Ab,d In contrast, the ability to couple even more crowded trifluoroborates with a range of aryl bromides under the current paradigm serves to highlight the mechanistic differences between a traditional transmetalation and the radical-mediated alkyl transfer described here.

For the aryl bromide component, both electron-poor (24) and electron-rich systems (25) were coupled in good to excellent yields. Substitution ortho to the halide in 26 and 28 was tolerated without significant reduction in yield. Selective cross-coupling was observed in compounds with multiple electrophilic handles; both bifunctional aryl chlorides (leading to

26 and **29**) and an aryl triflate, providing **38**, coupled exclusively at the bromide. Ketones and esters (**39** and **41**), which can be intolerant of Kumada-type conditions, could be embedded within substrates to afford products in excellent yields. Further, nitrile-substituted bromides **24** and **36**, which were unreactive under the previously developed Pd chemistry for alkyltrifluoroborates, ^{4b} served as competent reaction partners.

Protic groups did not diminish reactivity for the acetanilide substrate leading to **31**. A number of N-heterocyclic bromides, providing privileged substructures of use in medicinal chemistry, ³² readily participated in the cross-coupling. Pyridines (**29**, **30**, **32**, **35**, **36**), pyrimidine (**34**), and protected heterocycles (indazole **28**, azaindole **33**) were all accessed in acceptable yields. In addition to the more desirable N-heterocycles, a bromobenzothiophene was also reactive under the conditions, returning coupled product **40** in reasonable yield. Overall, the functional group tolerance for bromides shown here rivals or exceeds that of any previously developed method for secondary alkyl Suzuki cross-coupling, particularly within the context of heteroaryl substrates.

In summary, extremely mild conditions (rt, 1.5 equiv base, 26 W CFL irradiation) for the cross-coupling of secondary alkyltrifluoroborates with aryl bromides have been developed. The best previously reported Pd-catalyzed conditions for secondary alkylboron coupling 4b,d required a significant excess of base and elevated temperatures to achieve less general overall results. Moreover, extensive Pd source, ligand, and reaction condition screenings have so far failed to identify satisfactory results for systems such as 2-methyl-substituted cycloalkylborons. Only slight modification of the initially reported conditions for benzylic coupling was required to extend both the nucleophilic and electrophilic scope of secondary alkyl cross-couplings with the photoredox cross-coupling dual catalytic system. The ease of this transformation across a broad array of radical precursors (α -amino, 33 α -alkoxy, 18,33 benzylic, 18 and now secondary alkyl) speaks to the power of the SET-mediated approach. Further investigations into Ni precatalysts and ligands (entities that yielded vast improvements in analogous Pd chemistry 34) can arguably afford similar gains when applied to this system. With proper screening and catalyst design, extensions to extremely hindered electrophiles and aryl chlorides appear feasible.

Finally, it should be noted that several Pd-catalyzed processes allow the conversion of enantiomerically enriched organoborons to cross-coupled products with high stereochemical fidelity. 4d,11,13–15 Although such a process is clearly not feasible under the current paradigm, where radical intermediates are generated from the organoboron precursors, the prochiral radicals generated can be engaged in stereoconvergent transformations by employing enantioenriched ligands around the Ni catalyst. 18,35 The fine-tuning of stereoconvergent protocols by ligand development and screening has the potential to provide a unique tactic for asymmetric synthesis by eliminating the need to synthesize optically active organometallic reagents, approaches to which are often long, tedious, and intolerant of sensitive functional groups. 36

The most attractive feature of the reported photoredox cross-coupling may be its operational simplicity. By eliminating the need to prepare sensitive organometallics, titrate reagents, or use glovebox techniques, these methods greatly enhance the approachability of secondary

alkyl cross-couplings. Consequently, the methods described here provide a significant advancement to $C_{sp}^3 - C_{sp}^2$ cross-coupling.

Supplementary Material

Refer to Web version on PubMed Central for supplementary material.

ACKNOWLEDGMENTS

Alexandra Nilova (University of Pennsylvania) is acknowledged for some substrate preparation and reaction screening. Dr. Simon Berritt and Seth Martin (University of Pennsylvania) developed a photoredox screening platform that greatly facilitated the research. Frontier Scientific is thanked for the donation of boron compounds used in this investigation. Johnson-Matthey is acknowledged for the donation of IrCl₃ used for the synthesis of the photocatalyst. We thank Pfizer, NIGMS (R01 GM081376), and TÜB TAK for financial support of this research.

REFERENCES

- 1. Roughley SD, Jordan AM. J. Med. Chem. 2011; 54:3451. [PubMed: 21504168]
- 2. Jana R, Pathak TP, Sigman MS. Chem. Rev. 2011; 111:1417. [PubMed: 21319862]
- 3. Lozada J, Liu Z, Perrin DM. J. Org. Chem. 2014; 79:5365. [PubMed: 24826787]
- 4. (a) Littke AF, Dai C, Fu GC. J. Am. Chem. Soc. 2000; 122:4020.(b) Dreher SD, Dormer PG, Sandrock DL, Molander GA. J. Am. Chem. Soc. 2008; 130:9257. [PubMed: 18582050] (c) van den Hoogenband A, Lange JHM, Terpstra JW, Koch M, Visser GM, Visser M, Korstanje TJ, Jastrzebski JTBH. Tetrahedron Lett. 2008; 49:4122.(d) Li L, Zhao S, Joshi-Pangu A, Diane M, Biscoe MR. J. Am. Chem. Soc. 2014; 136:14027. [PubMed: 25226092]
- 5. Hartwig, JF. Organotransition Metal Chemistry: From Bonding to Catalysis. Sausalito, CA: University Science Books; 2009.
- Miyaura N, Ishiyama T, Sasaki H, Ishikawa M, Satoh M, Suzuki A. J. Am. Chem. Soc. 1989;
 111:314. Organoboron transmetalation rates mirror the trends established for the corresponding organostannanes: Labadie JW, Stille JK. J. Am. Chem. Soc. 1983; 105:6129.
- 7. (a) Han C, Buchwald SL. J. Am. Chem. Soc. 2009:7532. [PubMed: 19441851] (b) Pompeo M, Froese RDJ, Hadei N, Organ MG. Angew. Chem. Int. Ed. 2012; 51:11354.
- 8. Hayashi T, Konishi M, Kobori Y, Makoto K, Taiichi H, Hirotsu K. J. Am. Chem. Soc. 1984; 106:158.
- 9. Vila C, Giannerini M, Hornillos V, Fañanás-Mastral M, Feringa BL. Chem. Sci. 2014; 5:1361.
- 10. Li L, Wang C-Y, Huang R, Biscoe MR. Nat. Chem. 2013; 5:607. [PubMed: 23787752]
- 11. Sandrock DL, Jean-Gerard L, Chen C, Dreher SD, Molander GA. J. Am. Chem. Soc. 2010; 132:17108. [PubMed: 21077687]
- 12. Endo K, Ohkubo T, Hirokami M, Shibata T. J. Am. Chem. Soc. 2010; 132:11033. [PubMed: 20698667]
- 13. Molander GA, Wisniewski SR. J. Am. Chem. Soc. 2012; 132:16856. [PubMed: 23025482]
- (a) Imao D, Glasspoole BW, Laberge S, Crudden CM. J. Am. Chem. Soc. 2009:5024. [PubMed: 19301820]
 (b) Ohmura T, Awano T, Suginome M. J. Am. Chem. Soc. 2010; 132:13191. [PubMed: 20822146]
- 15. Glasspoole BW, Ghozati K, Moir JW, Crudden CM. Chem. Commun. 2012; 48:1230.
- Bonet A, Odachowski M, Leonori D, Essafi S, Aggarwal VK. Nature Chem. 2014; 6:584.
 [PubMed: 24950327]
- Kataoka N, Shelby Q, Stambuli JP, Hartwig JF. J. Org. Chem. 2002; 67:5553. [PubMed: 12153253]
- 18. Tellis JC, Primer DN, Molander GA. Science. 2014; 345:433. [PubMed: 24903560]
- 19. Lennox AJJ, Lloyd-Jones GC. Angew. Chem. Int. Ed. 2013; 52:7362.
- 20. Recent reviews on photoredox catalysis: Schultz DM, Yoon TP. Science. 2014; 343:985. Prier CK, Rankic DA, Macmillan DWC. Chem. Rev. 2013; 113:5322. [PubMed: 23509883] Tucker JW,

- Stephenson CRJ. J. Org. Chem. 2012; 77:1617. [PubMed: 22283525] Review on photoredox and transition metal catalysis: Hopkinson MN, Sahoo B, Li J-L, Glorius F. Chem.- Eur. J. 2014; 20:3874. [PubMed: 24596102]
- 21. Breitenfeld J, Ruiz J, Wodrich MD, Hu X. J. Am. Chem. Soc. 2013; 135:12004. [PubMed: 23865460]
- 22. Yasu Y, Koike T, Akita M. Adv. Synth. Catal. 2012; 354:3414.
- 23. Koike T, Akita M. Inorg. Chem. Front. 2014; 1:562.
- Shih H-W, Vander Wal MN, Grange RL, MacMillan DWC. J. Am. Chem. Soc. 2010; 132:13600.
 [PubMed: 20831195]
- 25. In this catalytic cycle, initial reduction of the Ni^{II}Cl₂ is required to access an active Ni⁰ catalyst. This is likely mediated by the photocatalyst through sacrificial oxidation of trifluoroborate and subsequent reduction of Ni^{II}Cl₂ to generate the active Ni⁰ species.
- 26. We also recognize the possibility of an alternative quenching cycle, where reduction of Ni^I occurs from *Ir^{III} to generate an Ir^{IV} species, which can then oxidize the secondary potassium alkyltrifluoroborate and generate Ir^{III} in the ground state. However, the high concentration of RBF₃Krelative to Ni in the reaction mixture at the outset leads us to favor the mechanism outlined in the text and Figure 2.
- 27. Gutierrez O, Tellis JC, Primer DN, Molander GA, Kozlowski MC. manuscript submitted.
- 28. Giese, B. Radicals in Organic Synthesis: Formation of Carbon- Carbon Bonds. New York: Pergamon Press; 1986.
- 29. For example, in THF as solvent coupling at the carbon alpha to oxygen was observed alongside the desired alkyl cross-coupling product.
- 30. Hallen RT, Gleicher GJ, Mahiou B, Clapp GE. J. Phys. Org. Chem. 1989; 2:367.
- 31. Molander GA, Gormisky PE. J. Org. Chem. 2008; 73:7481. [PubMed: 18759480]
- 32. Welsch ME, Snyder SA, Stockwell BR. Curr. Opin. Chem. Biol. 2010; 14:347. [PubMed: 20303320]
- 33. Zuo Z, Ahneman D, Chu L, Terrett J, Doyle AG, MacMillan DWC. Science. 2014; 345:437. [PubMed: 24903563]
- 34. (a) Bruno NC, Niljianskul N, Buchwald SL. J. Org. Chem. 2014; 79:4161. [PubMed: 24724692] (b) Martin R, Buchwald SL. Acc. Chem. Res. 2008; 41:1461. [PubMed: 18620434]
- 35. For list of asymmetric secondary bromide cross-coupling ligands and substrates see: Tasker SZ, Standley EA, Jamison TF. Nature. 2014; 509:299. [PubMed: 24828188] For an example of asymmetric cross-coupling of a secondary bromide see: Binder JT, Cordier CJ, Fu GC. J. Am. Chem. Soc. 2012; 134:17003. [PubMed: 23039358]
- 36. (a) Matteson DS. Tetrahedron. 1998; 54:10555.(b) Brown HC, Singaram B. Acc. Chem. Res. 1988; 21:287.(c) Larouche-Gauthier R, Fletcher CJ, Couto I, Aggarwal VK. Chem. Commun. 2011; 47:12592.

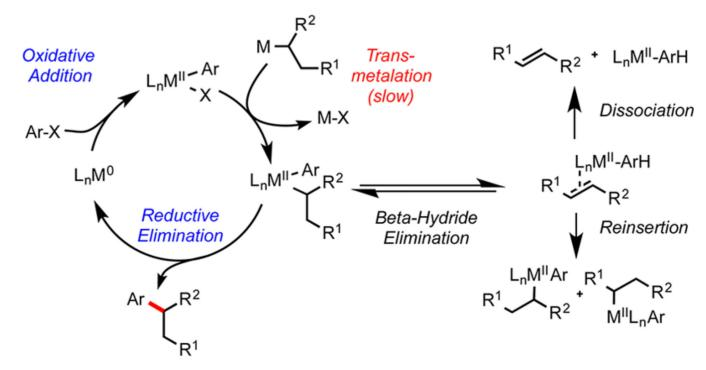
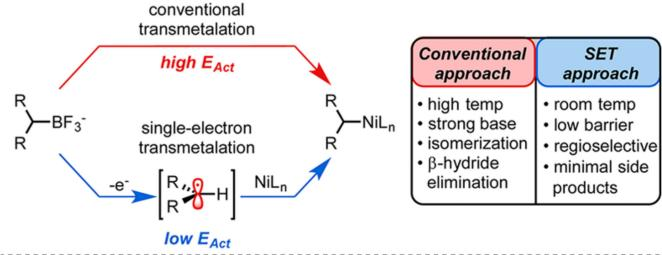


Figure 1. General catalytic cycle for secondary alkyl cross-coupling, depicting side reactions and off-cycle intermediates that may occur.

Single-Electron Transmetalation in Secondary Alkyl Cross-Coupling:



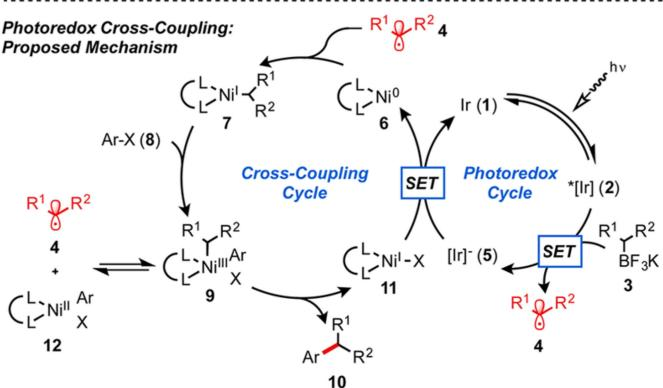
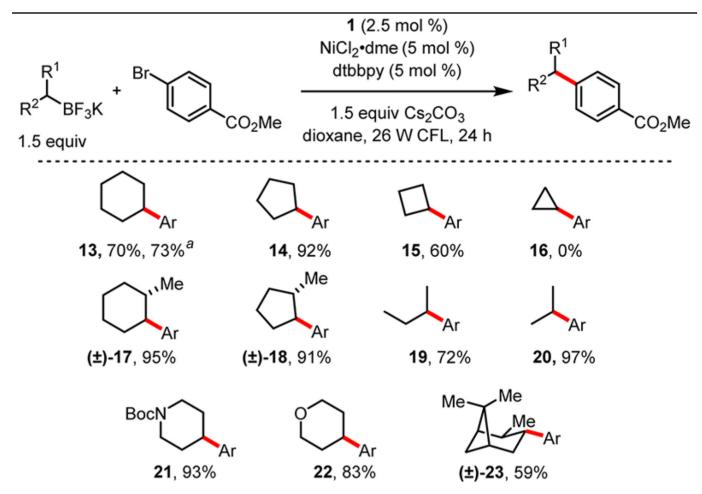


Figure 2.Comparison between traditional transmetalation and single-electron-mediated activation, and proposed catalytic cycle for photo-redox cross-coupling.

Table 1
Scope of Secondary Potassium Alkyltrifluoroborates in Ni/Photoredox Cross-Coupling



 $^{{}^{}a}\text{Reaction run on gram scale with 1.0 mol\% Ir(dFCF3ppy)2bpy·PF6 and 2.0 mol\% NiCl2·dme/dtbbpy.}$

Table 2

Aryl Bromide Scope with Both Symmetric and Nonsymmetric Secondary Potassium Alkyltrifluoroborates

