### REVIEW

7263

# Androgen deprivation therapy as backbone therapy in the management of prostate cancer

### Axel S Merseburger<sup>1</sup> Antonio Alcaraz<sup>2</sup> Christoph A von Klot<sup>3</sup>

<sup>1</sup>Department of Urology, University Hospital Schleswig-Holstein, Campus Lübeck, Germany; <sup>2</sup>Department of Urology, Hospital Clínic, Barcelona, Spain; <sup>3</sup>Department of Urology and Urologic Oncology, Hannover Medical School, Hannover, Germany

Correspondence: Axel S Merseburger Department of Urology, University Hospital Schleswig-Holstein, Campus Lübeck, Ratzeburger Allee 160, 23562 Lübeck, Germany Tel +49 451 500 2271 Fax +49 451 500 3388 Email axel.merseburger@uksh.de



Abstract: Androgen deprivation therapy (ADT) is well established as a backbone therapy for metastatic prostate cancer (mPCa), and both European and American guidelines emphasize the importance of maintaining ADT after progression to metastatic castration-resistant prostate cancer (CRPC). However, the use of ADT varies widely in clinical practice despite these recommendations. Both research and development of increasingly precise assay technologies have improved our understanding of androgen production and signaling, and the recent data have suggested that a new serum testosterone cutoff value of <0.7 nmol/L should be employed. Most clinical trials to date have used the historical 1.7 nmol/L cutoff, but the <0.7 nmol/L cutoff has been associated with improved patient outcomes. Combining agents with different mechanisms of action to achieve intense androgen blockade may improve survival both before and after progression to CRPC. Data suggest that this intensive approach to androgen deprivation could delay the transition to CPRC and hence improve survival dramatically. Various combinations of backbone ADT with chemotherapy or radiotherapy are under investigation. Administration of ADT is established in patients with intermediate or high-risk localized prostate cancer (PCa) receiving radiotherapy with curative intent. This article reviews the current and potential role of ADT as backbone therapy in both hormone-sensitive PCa and CRPC with a focus on mPCa.

**Keywords:** prostate cancer, androgen deprivation therapy, ADT, chemotherapy, radiotherapy, treatment guidelines

## Introduction

The androgen sensitivity of prostate cancer (PCa) is well established,<sup>1</sup> and androgen deprivation therapy (ADT) has become a cornerstone of treatment, with the potential to halt, or at least slow, the disease progression.<sup>2</sup> Surgical castration remains the gold standard for ADT, but its effects are permanent, continuous and irreversible.<sup>3</sup> Nonsurgical treatments have become a more popular choice for ADT, because they allow intermittent therapy and have a lower psychological impact than surgical castration. The National Comprehensive Cancer Network (NCCN) now states that medical castration is as effective as bilateral orchiectomy.<sup>4</sup>

ADT can delay metastatic PCa (mPCa) progression for around 2 years on average, but most patients will eventually develop castration-resistant PCa (CRPC).<sup>5</sup> PCa growth remains dependent on androgen receptor (AR) signaling, even after the development of CRPC, highlighting the need to maintain ADT.<sup>6</sup>

This review outlines the importance of ADT as backbone therapy in CRPC and considers its continued use with existing and new treatment modalities in CRPC.

OncoTargets and Therapy 2016:9 7263-7274

© 2016 Merseburger et al. This work is published and licensed by Dove Medical Press Limited. The full terms of this license are available at https://www.dovepress.com/terms.php hereby accept the Terms. Non-commercial uses of the work are permitted without any further permission from Dove Medical Press Limited, provided the work is properly attributed. For permission for commercial use of this work, please see paragraph 4.2 and 5 of our Terms (http://www.dovepress.com/terms.php).

# **Treatment guidelines**

There is a clear consensus on the role of ADT, among current treatment guidelines published by the European Association of Urology, the American Urological Association and the NCCN.<sup>3,7–9</sup> ADT is recommended in addition to radiotherapy (intermediate and high-risk disease) and for selected patients with biochemical failure (defined as rising prostate-specific antigen [PSA] values).<sup>3,6–8</sup> Guidelines agree that ADT is the gold standard treatment for mPCa and that hormone therapy should remain a backbone of treatment following the transition from castration-sensitive disease to CRPC.<sup>3,6–8</sup>

# Adherence to guidelines

Despite consistent guidance to maintain backbone ADT in CRPC, there is a wide variation in actual clinical practice (Figure 1).<sup>5</sup> Cross-sectional survey data from 3,477 patients with CRPC in five countries (France, Germany, Italy, Spain and the UK) revealed that between 19% and 45% (in the UK and Italy, respectively) of patients received chemotherapy alone with no ADT (Figure 1). The reasons for this divergence between guidelines and clinical practice are unclear, and this study reported no consistent link between years of practice and likelihood of continuing ADT in CRPC.<sup>5</sup> However, this apparent tendency for some clinicians to overlook the need for continued ADT may expose patients to unnecessary risk.

# Defining medical castration with ADT

In defining ADT, regulatory authorities recommend the historical castration cutoff value of <1.7 nmol/L (<50 ng/dL) testosterone, based on early tests that could only detect

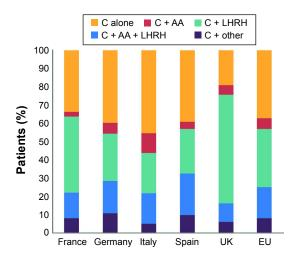


Figure I Treatment patterns across Europe for patients with mCRPC receiving their first chemotherapy regimen.

**Note:** Reproduced from Sternberg CN, Baskin-Bey ES, Watson M, Worsfold A, Rider A, Tombal B. Treatment patterns and characteristics of European patients with castration-resistant prostate cancer. *BMC Urol.* 2013;13:58. © Sternberg et al; licensee BioMed Central Ltd. 2013.<sup>5</sup>

Abbreviations: AA, antiandrogen; C, chemotherapy; LHRH, luteinizing hormonereleasing hormone; mCRPC, metastatic castration-resistant prostate cancer. testosterone above this level. However, modern assays, with improved sensitivity, have revealed that the mean testosterone level following bilateral orchiectomy is 0.5 nmol/L (15 ng/dL), and a lower cutoff at < 0.7 nmol/L testosterone may be beneficial.<sup>10</sup> A 6-month retrospective study of 73 men with non-mPCa found that any recorded testosterone peak above 1.1 nmol/L (32 ng/dL) was associated with significantly impaired survival free of androgen independent progression (88 months [95% CI, 55-121] versus 137 months [95% CI, 104–170], respectively; P < 0.03).<sup>11</sup> In addition, rising PSA levels are commonly used to diagnose CRPC in the clinic, with a minority of oncologists or urologists citing testosterone levels as an additional marker, according to a European survey.<sup>5</sup> Clinical trials have continued to use the <1.7 nmol/L testosterone cutoff, although some studies are starting to explore lower cutoff values.<sup>12</sup> A recent trial found that gonadotropin-releasing hormone agonist therapy was associated with a 90.0% probability of maintaining serum testosterone levels of <0.7 nmol/L up to 26 weeks, compared with a 96.0% probability of testosterone levels of <1.7 nmol/L (95% CI, 85.0-95.0 and 92.0-99.0, respectively).<sup>12</sup>

Data from 626 patients with PCa with baseline serum testosterone levels above 5.0 nmol/L, more than 12 months after completing definitive radiotherapy in the PR-7 trial, have shown that testosterone values below 0.7 nmol/L are associated with delayed progression to CRPC and cancer-related death, compared with values above 0.7 nmol/L.13 Patients whose testosterone values reached a nadir below 0.7 nmol/L had a median time to CRPC of 10 years, versus 7.21 years and 3.62 years with testosterone nadirs between 0.7 nmol/L and 1.7 nmol/L, and >1.7 nmol/L, respectively (hazard ratio [HR], 1.62 and 1.90;  $P \le 0.015$ ).<sup>13</sup> Median and maximum testosterone levels below 0.7 nmol/L were also associated with significantly longer times to CRPC, compared with testosterone levels between 0.7 nmol/L and 1.7 nmol/L, and >1.7 nmol/L.<sup>13</sup> Similarly, patients with minimum or maximum testosterone levels of >1.7 nmol/L had significantly shorter times to death due to PCa than patients with minimum or maximum testosterone values of <0.7 nmol/L (HR, 2.93 and 2.08 for nadir and maximum value comparisons, respectively; P=0.02).<sup>13</sup>

This link between very low testosterone levels and improved outcomes corresponds to the observation that lower PSA levels predict longer survival, even to the point of any detectable PSA being linked to worsened outcomes.<sup>14</sup>

# Optimizing treatment regimens in hormone-sensitive PCa

The optimal timing of ADT, whether as monotherapy or in combination with other agents, remains a subject of

		.,		
Study no/name	Phase	No of	Patient population	Design
		patients		
NCT00309985 (CHAARTED) <sup>16</sup>	3	780	High-volume metastatic and	Randomized, open-label
			hormone-sensitive PCa	
NCT00104715 (GETUG-AFU15) <sup>15</sup>	3	385	Metastatic hormone-sensitive PCa	Open-label
NCT00924469 <sup>28</sup>	2	58	Neoadjuvant treatment, localized	Randomized, open-label,
			hormone-sensitive PCa	parallel-group
NCT00002855 <sup>29</sup>	3	286	mPCa or unresectable PCa	Randomized, open-label
NCRN322 (TERRAIN) <sup>37</sup>	2	375	mPCa	Randomized, double-blind

Table I Completed studies with ADT as backbone therapy in PCa

Abbreviations: ADT, androgen deprivation therapy; mPCa, metastatic PCa; PCa, prostate cancer.

debate, and research is ongoing to optimize ADT regimens (Tables 1–3).<sup>2</sup> Studies have tested androgen blockade using different agents alone or in combination, and whether adding chemotherapy to backbone ADT before transition to CRPC can improve the overall survival (OS) for patients with mPCa (Table 1).<sup>15,16</sup>

# Intense androgen blockade for hormone-sensitive mPCa

The European Organization for Research and Treatment of Cancer (EORTC) conducted two Phase III studies using intense androgen blockade in mPCa, with apparently conflicting results.<sup>17–20</sup> The EORTC GU Group Trial 30843 compared maximal androgen blockade using a luteinizing hormone-releasing hormone (LHRH) agonist plus cyproterone acetate versus standard LHRH monotherapy or bilateral orchiectomy.<sup>19,20</sup> Investigators reported no significant difference between survival times, response rates or times to progression in all three treatment groups.<sup>19</sup> In contrast, the EORTC Phase III trial 30853 found that an intensive androgen-blocking regimen using LHRH plus flutamide was associated with significantly improved outcomes compared with bilateral orchiectomy.<sup>17,18</sup> Time to death due to malignant disease, time to first progression, progression-free survival (PFS) and duration of survival were significantly better in patients receiving intense androgen blockade compared with bilateral orchiectomy (P=0.008, P=0.009, P=0.02, and P=0.04, respectively).<sup>17</sup> The HR for overall

Study no/name	No of Pts	Design	Treatments	Pts, end points/planned completion
NCT01786265	200	Randomized, open- label, crossover	LHRH alone vs LHRH + abiraterone acetate + prednisone	Pts with PSA progression after prostatectomy and/or radiotherapy. Pts with PSA progression will enter crossover phase Primary: PSA-free survival (PSA <0.1 ng/mL) at 12 months after treatment (February 2017)
NCT01946165	69	Randomized, open-label	Abiraterone acetate + LHRH agonist vs abiraterone acetate + LHRH agonist and enzalutamide for 6 months	Pts with PCa at high risk of recurrence Difference in pathological stage $\leq$ pT2 at prostatectomy over 6 months. Proportion of Pts with $\leq$ pT2 (October 2021)
NCT01751451	120	Randomized, open- label, parallel group	Abiraterone acetate only vs abiraterone acetate + degarelix vs degarelix only	Pts with PCa with a rising PSA or a rising PSA and nodal disease following definitive radical prostatectomy Primary: PFS (undetectable PSA), soft tissue complete response. Secondary: PSA response rate, percentage with a non-castrate level of testosterone, overall QoL, non-hematological adverse events, LH recovery rates (October 2016)
NCT02077634 (SPARE)	70 (recruiting)	Randomized, open-label	Abiraterone acetate + prednisone ± LHRH therapy	Pts with progressive chemotherapy-naïve CRPC (October 2016)
NCT02640534 (IMPROVE)	168 (to start recruiting, June 2016)	Randomized, open-label, active comparator, parallel assignment	Enzalutamide $\pm$ metformin	Pts with CRPC, which is progressing on ADT

Abbreviations: ADT, androgen deprivation therapy; CRPC, castration-resistant PCa; LH, luteinizing hormone; LHRH, LH-releasing hormone; PCa, prostate cancer; PFS, progression-free survival; PSA, prostate-specific antigen; Pts, patients; QoL, quality of life.

etuilated         Contract         Contract         Contract         Contract           NCT01/1536         1.20         Randomized, double-bind, paralle/group         Ahmaterone accetate + low-dose provisione + ADT vs ADT alon         Ps with incervy advanced on mCL3.         There ion tex SKL time to EAS progression (A) provisione + ADT vs ADT alon           NCT00328475         1.20         Randomized, double-bind, dram runs orging; comparios?         Paralle/group         Ahmaterone accetate + low-dose provisione + ADT vs ADT alon         Ps with income/ar. FFS. Time to meS SKL time to EAS progression (A) provisione acids, failure-free survival, cost effectiveness, QoL toxidy, SKIS (Sep advanced on mFC3.           NCT0030394         1.500         Randomized, double-bind, Randomized, double-bind, Randomized, double-bind, RAN-509         ANN-509         Ps with incomFC3 while rectaining ADT primary FKS secondary C5, mine to pain progression, time to in orging ADT in both group)           NCT0331516         1.300         Randomized, double-bind, Randomized, double-bind, Randomized, double-bind, RAN-509         ANN-509         Ps with incomFC3 while rectaining ADT in many FKS secondary C5, mine to pain orging and progression, time to in orging ADT in both group)           NCT0331516         1.300         Randomized, double-bind, Randomized, double-bind, Randomized, double-bind, RAN-509         Ps with insort contraction or measures, QD1, toxidy, SRE, SRE Many 7RS, Secondary 7GS, mine to pain orgension, time to in organise is organised in the interval Randomized, double-bind, Randomized, double-bind, Randomized, double-bind, Randomized, double	estimated enrollment 1,209 2,962 for docetaxel/ zoledronic acid comparisons, <sup>35</sup> other arms ongoing 1,560 1,500 1,	Randomized, double-blind, parallel-group Randomized, open-label Randomized, double-blind, parallel group	Abiraterone acetate + low-dose prednisone + ADT vs ADT alone ADT alone vs ADT + zoledronic acid, docetaxel, prednisolone, celecoxib, abiraterone, enzalutamide and/or rradiotherapy	
errollment         Aimaterone acetate + low-dose parallel-group           1209         Randomized, double-blind, 2-952 for docetaxel, colledronic acid conditionic acid comparisons, <sup>21</sup> Abimaterone acetate + low-dose predisione + ADT vs ADT alone andomized, double-blind, parallel group           1,560         Randomized, double-blind, parallel group         Almaterone, enzalutamide and/or radiotherapy           1,500         Randomized, double-blind, parallel group         ANN-509 vs placebo (with orgoing ADT in both groups)           1,500         Randomized, double-blind, parallel group         ANN-509 vs placebo (with orgoing ADT in both groups)           1,500         Randomized, double-blind, andomized, double-blind, hordomized, double-blind	enrollment 1,209 2,962 for docetaxel/ zoledronic acid comparisons, <sup>25</sup> other arms ongoing 1,560 1,500 1,500 1,500 1,500 1,500 (recruiting) 1,000 (recruiting) 960 (recruiting)	Randomized, double-blind, parallel-group Randomized, open-label Randomized, double-blind, parallel group	Abiraterone acetate + low-dose prednisone + ADT vs ADT alone ADT alone vs ADT + zoledronic acid, docetaxel, prednisolone, celecoxib, abiraterone, enzalutamide and/or rradiotherapy	
1,209     Randomized, double-blind, prednisone + ADT vs ADT alone parallel-group     Abit aterone acetate + low-dose prednisone + ADT vs ADT alone comparisons, <sup>35</sup> 2,962 for doceaxel/ comparisons, <sup>35</sup> other arms ongoing     Randomized, open-label and oceaxel, prednisone, celecoxib, binaterone, eradutamide and/or radiotherapy     ADT alone ws ADT + prednisone, celecoxib, binaterone, eradutamide and/or radiotherapy       1,560     Randomized, double-blind, parallel group     Randomized, double-blind, ongoing ADT in both groups)       1,500     Randomized, double-blind, parallel group     ARN-509 vs placebo (with parallel assessment       1,500     Randomized, double-blind, parallel assessment     ARN-509 vs placebo (with parallel assessment       1,500     (recruiting)     Randomized, double-blind, ARN-509 v blacebo GnRH agonist + radiotherapy + ARN-509 vplacebo       1,500     (recruiting)     Randomized, double-blind, ADT + placebo       1,500     (recruiting)     Randomized, double-blind, ANT + RAN-509       1,500     (recruiting)     Randomized, ouble-blind, ADT + placebo       1,000     (recruiting)     Randomized, open-label, ADT + placebo       2,001     ADT + placebo     ADT + placebo       2,001     ADT + placebo     Anterrone + prednisone + prednisone       3,001     (recruiting)     Randomized, open-label, ADT + placebo       3,001     (recruiting)     Randomized, open-label, ADT + placebo-controled, ADT + placebo-controled	<ul> <li>1,209</li> <li>2,962 for docetaxel/ zoledronic acid comparisons,<sup>25</sup> other arms ongoing</li> <li>1,560</li> <li>1,500</li> <li>1,500 (recruiting)</li> <li>1,000 (recruiting)</li> </ul>	Randomized, double-blind, parallel-group Randomized, open-label Randomized, double-blind, parallel group	Abiraterone acetate + low-dose prednisone + ADT vs ADT alone ADT alone vs ADT + zoledronic acid, docetaxel, prednisolone, celecoxib, abiraterone, enzalutamide and/or radiotherapy	
2762 for doceaxel/ zoledronic acid comparisons. <sup>3</sup> dother arms ongoing     parallel-group andornic acid, doceaxel, prednisolone, celecoxib, abrinaterone, enzalutamide and/or radiotherapy       1,560     Randomized, double-blind, parallel group     ADT alone ws ADT + alone ws ADT + prednisolone, celecoxib, abrinaterone, enzalutamide and/or radiotherapy       1,560     Randomized, double-blind, parallel group     ANN-509 vs placebo (with ongoing ADT in both groups)       1,500     Randomized, double-blind, parallel group     ANN-509 vs placebo (with ongoing ADT in both groups)       1,500     Randomized, double-blind, parallel group     ANN-509 vs placebo (with ongoing ADT in both groups)       1,500     Randomized, double-blind, parallel group     ANN-509 vs placebo (with agoinst r radiotherapy + ANN-509 vs placebo assignment       1,500     Randomized, double-blind, parallel assessment     ADT + ARN-509 vs placebo (with agoinst r radiotherapy + ANN-509 vs placebo assignment       960     (recruiting)     Randomized, double-blind, ADT + Placebo assignment     ADT + Placebo assignment       916     Randomized, open-label, ADT + placebo     ADT + placebo ADT + placebo       1,1     S00     Andomized, open-label, ADT + placebo       800     recruiting)     Randomized, open-label, ADT + placebo       916     Randomized, open-label, ADT + placebo     ADT + placebo       800     recruiting)     Randomized, open-label, ADT + placebo       916     Randomized, open-label, ADT + placebo	2,962 for docetaxel/ zoledronic acid comparisons. <sup>25</sup> other arms ongoing 1,560 1,500 1,500 (recruiting) 1,500 (recruiting) 1,000 (recruiting)	parallel-group Randomized, open-label Randomized, double-blind, parallel group	prednisone + ADT vs ADT alone ADT alone vs ADT + zoledronic acid, docetaxel, prednisolone, celecoxib, abiraterone, enzalutamide and/or radiotherapy	Pts with newly diagnosed high-risk, metastatic hormone-naïve PCa
2962 for docetaxel/ zoledronic acid comparisons, <sup>33</sup> other arms ongoing       Randomized, open-label zoledronic acid, docetaxel, zoledronic acid, docetaxel, radiotherapy       ADT alone w ADT + zoledronic acid, docetaxel, radiotherapy         1,560       Randomized, double-blind, parallel group       Randomized, double-blind, ongoing ADT in both groups)       ANN-509 vs placebo (with ongoing ADT in both groups)         1,500       Randomized, double-blind, parallel group       RNN-509 vs placebo (with ongoing ADT in both groups)         1,500       Randomized, double-blind, parallel assessment       ANN-509 + bicaluramide GnRH agonist + radiotherapy + ARN-509 + placebo         1,500 (recruiting)       Randomized, double-blind, assignment       ADT + placebo         1,500 (recruiting)       Randomized, double-blind, ANN-509 + placebo       ADT + placebo         1,500 (recruiting)       Randomized, double-blind, ADT + placebo       ADT + placebo         1,000 (recruiting)       Randomized, double-blind, ADT + placebo       ADT + placebo         1,000 (recruiting)       Randomized, double-blind, ADT + placebo       ADT + placebo         2,060 (recruiting)       Randomized, double-blind, ADT + placebo       ADT + placebo         9,16       Randomized, open-label, ANN-509       ADT + placebo       ADT + placebo         1,000 (recruiting)       Randomized, open-label, ANN-509       ADT + placebo       ADT + placebo         1,000 <t< td=""><td>2,962 for docetaxel/ zoledronic acid comparisons.<sup>25</sup> other arms ongoing 1,560 1,500 1,500 1,500 1,500 (recruiting) 1,000 (recruiting)</td><td>Randomized, open-label Randomized, double-blind, parallel group</td><td>ADT alone vs ADT + zoledronic acid, docetaxel, prednisolone, celecoxib, abiraterone, enzalutamide and/or radiotherapy</td><td>OS up to 60 months, rPFS. Time to next SRE, time to PSA progression (August 2018)</td></t<>	2,962 for docetaxel/ zoledronic acid comparisons. <sup>25</sup> other arms ongoing 1,560 1,500 1,500 1,500 1,500 (recruiting) 1,000 (recruiting)	Randomized, open-label Randomized, double-blind, parallel group	ADT alone vs ADT + zoledronic acid, docetaxel, prednisolone, celecoxib, abiraterone, enzalutamide and/or radiotherapy	OS up to 60 months, rPFS. Time to next SRE, time to PSA progression (August 2018)
zoledronic acid comparisons. <sup>35</sup> other arms ongoing         zoledronic acid, docetaxel, perednisolone, celecoxib, abiraterone, enzalutamide and/or radiotherapy           1,560         Randomized, double-blind, parallel group         Randomized, double-blind, ongoing ADT in both groups)           1,500         Randomized, double-blind, parallel group         ARN-509 vs placebo (with ongoing ADT in both groups)           1,500         Randomized, double-blind, parallel assessment         ARN-509 vs placebo (with ongoing ADT in both groups)           1,500         Randomized, double-blind, parallel assessment         ARN-509 v placebo (mRH agonist + radiotherapy + ARN-509 + placebo on sigmment           1,000         (recruiting)         Randomized, double-blind, ADT + placebo assigmment         ADT + placebo (areatorie v placebo on sigmment           1,000         (recruiting)         Randomized, double-blind, ADT + placebo on sigmment         ADT + placebo assigmment           1,000         (recruiting)         Randomized, double-blind, ADT + placebo on sigmment         ADT + placebo ADT + placebo on sigmment           1,0         Randomized, open-label, Placebo-controlled         ADT + placebo ADT + placebo on sigmment         ADT + placebo ADT + placebo on sigmment           1,0         Randomized, open-label, Placebo-controlled         ADT + placebo ADT + placebo of recruiting         ADT + placebo ADT + placebo of recruiting           1,0         Randomized, open-label, Placebo-controlled         ADT	zoledronic acid comparisons. <sup>25</sup> other arms ongoing 1,560 1,500 1,500 (recruiting) 1,000 (recruiting) 960 (recruiting)	Randomized, double-blind, parallel group	zoledronic acid, docetaxel, prednisolone, celecoxib, abiraterone, enzalutamide and/or radiotherapy	Pts with locally advanced or mPCa
comparisons. <sup>35</sup> prednisolone, celecoxib, abiraterone, enzalutamide and/or radiotherapy1.560Randomized, double-blind, parallel groupRandomized, double-blind, ongoing ADT in both groups)1.500Randomized, double-blind, parallel groupRNN-509 vs placebo (with ongoing ADT in both groups)1.500Randomized, double-blind, parallel groupGnRH agonist + radiotherapy + ARN-509 + placebo (with aprallel assessment1.500Randomized, double-blind, parallel assessmentGnRH agonist + radiotherapy + ARN-509 + placebo1.500recruiting)Randomized, double-blind, ADT + placeboADT + placebo1.500recruiting)Randomized, open-label, ADT + placeboADT + placebo1.500Randomized, open-label, Abiraterone acetate and placebo-controlled placebo-controlledADT + local radiotherapy ± abiraterone acetate and placebo-controlled1.500Randomized, open-label, abiraterone acetate and placebo-controlledADT + local radiotherapy ± abiraterone acetate and placebo-controlled1.500Randomized, open-label, placebo-controlledADT + local radiotherapy ± abiraterone acetate and placebo-controlled1.501Randomized, open-label, placeb	comparisons. <sup>25</sup> other arms ongoing 1,560 1,500 1,500 (recruiting) 1,000 (recruiting) 960 (recruiting)	Randomized, double-blind, parallel group	prednisolone, celecoxib, abiraterone, enzalutamide and/or radiotherapy	Primary: OS
other arms ongoing     abiraterone, enzalutamide and/or radiotherapy       1.560     Randomized, double-blind, parallel group     RN-509 vs placebo (with ongoing ADT in both groups)       1.200     Randomized, double-blind, parallel group     ARN-509 vs placebo (with ongoing ADT in both groups)       1.500     Randomized, double-blind, parallel assessment     ARN-509 vs placebo (with ongoing ADT in both groups)       1.500     Randomized, double-blind, parallel assessment     ARN-509 + placebo ANN-509 + placebo assignment       1.500     (recruiting)     Randomized, double-blind, ADT + BAY181788 (ODM-201)       260     (recruiting)     Randomized, double-blind, ADT + placebo assignment       916     Randomized, double-blind, ADT + placebo assignment     ADT + placebo assignment       916     Randomized, open-label, ADT + placebo     ADT + placebo assignment       916     Randomized, open-label, ADT + placebo     ADT + placebo assignment       1.000     (recruiting)     Randomized, open-label, ADT + placebo     ADT + placebo assignment       1.0     Randomized, open-label, ADT + placebo     ADT + placebo     ADT + placebo       1.0     Randomized, open-label, ADT + placebo     ADT + local radiotherapy ± ANT-509       1.0     Randomized, open-label, ADT + blacebo     ADT + local radiotherapy ± ANT-509       1.0     Randomized, open-label, ADT + blacebo     ADT + local radiotherapy ± ANT-509       1.	other arms ongoing 1,560 1,200 1,500 1,500 (recruiting) 1,000 (recruiting) 960 (recruiting)	Randomized, double-blind, parallel group	abiraterone, enzalutamide and/or radiotherapy E	Secondary: failure-free survival, cost effectiveness, QoL, toxicity, SREs (September 2017)
I560     Randomized, double-blind, parallel group     radiotrerapy tradiotrerapy       1.200     Randomized, double-blind, parallel group     RNN-509 vs placebo (with ongoing ADT in both groups)       1.500     Randomized, double-blind, parallel group     RNN-509 vs placebo (with ongoing ADT in both groups)       1.500     Randomized, double-blind, parallel assessment     RNN-509 vs placebo (with ongoing ADT in both groups)       1.500     Randomized, double-blind, parallel assessment     ARN-509 vs placebo (with ongoing ADT in both groups)       1.500     Randomized, double-blind, parallel assessment     ARN-509 vs placebo ADT + BAX1841788 (ODM-201)       1.000     (recruiting)     Randomized, double-blind, placebo-controlled, parallel ADT + placebo       260     (recruiting)     Randomized, double-blind, ADT + placebo       916     Randomized, open-label, assignment     ADT + placebo       1.000     ADT + placebo     ADT + placebo       201     ADT + placebo     ADT + placebo       203     Randomized, open-label, assignment     ADT + placebo       300     (recruiting)     Randomized, oben-label, abiraterone acetate and prednisone       300     (recruiting)     Randomized, double-blind, abiraterone acetate and prednisone	1,560 1,200 1,500 1,500 (recruiting) 1,000 (recruiting) 960 (recruiting)	Randomized, double-blind, parallel group	radiotherapy Environmide vs ploceho (with	
1,560     Randomized, double-blind, parallel group     Enzalutamide vs placebo (with ongoing ADT in both groups)       1,200     Randomized, double-blind, parallel group     ARN-509 vs placebo (with ongoing ADT in both groups)       1,500     Randomized, double-blind, arallel group     ARN-509 vs placebo (with ongoing ADT in both groups)       1,500     Randomized, double-blind, arallel assessment     ARN-509 + bicalutamide GnRH agonist + radiotherapy + ARN-509 + placebo       1,500     (recruiting)     Randomized, double-blind, placebo-controlled, parallel     ADT + Placebo       260     (recruiting)     Randomized, double-blind, ADT + placebo     ADT + placebo       383gmment     ADT + placebo     ADT + placebo       916     Randomized, double-blind, ABIraterone + prednisone + placebo-controlled, parallel     ADT + placebo       916     Randomized, ouble-blind, ABIraterone + prednisone + placebo-controlled, parallel     ADT + placebo       1.0     800 (recruiting)     Randomized, double-blind, prednisone     ADT + placebo	1,560 1,200 1,500 1,500 (recruiting) 1,000 (recruiting) 960 (recruiting)	Randomized, double-blind, parallel group	Enanlistamida ve alacaha (with	
parallel group     parallel group     ongoing ADT in both groups)       1.200     Randomized, double-blind, parallel group     ARN-509 vs placebo (with ongoing ADT in both groups)       1.500     Randomized, double-blind, parallel assessment     ARN-509 + bicalutamide       1.500     Randomized, double-blind, parallel assessment     ARN-509 + bicalutamide       1.500     (recruiting)     Randomized, double-blind, ADT + PAC1841788 (ODM-201)       placebo-controlled, parallel     ADT + placebo       assignment     ADT + placebo       1.000     (recruiting)       P60     recruiting)       Randomized, double-blind, placebo-controlled, parallel       ADT + placebo     ADT + placebo       assignment     ADT + placebo       960     (recruiting)       916     Randomized, double-blind, placebo-controlled       1.     ADT + placebo       1.     B00       1.     ADT + placebo       1.     Placebo-controlled, parallel       ADT + placebo     ADT + placebo       assignment     ADT + placebo       1.     B00 (recruiting)       1.     Placebo-controlled, parallel       1.     Placebo-controlled       2.     ADT + placefo       2.     B00 (recruiting)       2.     ADT + placebo	1,200 1,500 1,500 (recruiting) 1,000 (recruiting) 960 (recruiting)	parallel group	בווזמוחומוווחב גא מומרבחה לאיניו	Pts with non-mPCa while receiving ADT
<ul> <li>I,200 Randomized, double-blind, parallel group, parallel group, parallel group,</li> <li>I,500 Randomized, double-blind, RN-509 v placebo (with ongoing ADT in both groups).</li> <li>I,500 (recruiting) Randomized, double-blind, RN-509 + bicalutamide GnRH agonist + radiotherapy + ARN-509 + placebo</li> <li>I,000 (recruiting) Randomized, double-blind, PAT + placebo</li> <li>I,000 (recruiting) Randomized, double-blind, PAT + placebo</li> <li>S60 (recruiting) Randomized, double-blind, ADT + placebo</li> <li>S80 (recruiting) Randomized, double-blind, Abiraterone + arednisone + placebo</li> <li>S80 (recruiting) Randomized, double-blind, Placebo (adonbie-blind, Abiraterone acetate and placebo-controlled placebo</li> </ul>	1,200 1,500 1,500 (recruiting) 1,000 (recruiting) 960 (recruiting)		ongoing ADT in both groups)	Primary: MFS. Secondary: OS, time to pain progression, time to opiate use for pain, time to first use of cytotoxic chemotherapy, time to first use of new antineoplastic, time to PSA
1,200Randomized, double-blind, parallel groupARN-509 vs placebo (with ongoing ADT in both groups)1,500Randomized, double-blind, parallel assessmentGnRH agonist + radiotherapy + ARN-509 + picalutamide GnRH agonist + radiotherapy + ARN-509 + placebo1,500 (recruiting)Randomized, double-blind, placebo-controlled, parallel assignmentADT + BAY1841788 (ODM-201) ADT + placebo1,000 (recruiting)Randomized, double-blind, placebo-controlled, parallel assignmentADT + placebo ADT + placebo960 (recruiting)Randomized, double-blind, ADT + placeboADT + placebo ADT + placebo1,000 (recruiting)Randomized, double-blind, ADT + placeboADT + placebo ADT + placebo960 (recruiting)Randomized, open-label, ADT + placeboADT + placebo ADT + placebo1)916Randomized, open-label, ADT + placeboADT + local radiotherapy ± abiraterone + prednisone + placebo -controlled ADT + placebo1)800 (recruiting)Randomized, double-blind, abiraterone acetate and prednisone £	1,200 1,500 1,500 (recruiting) 1,000 (recruiting) 960 (recruiting)			progression, QoL (2017–2019)
I,500     parallel group     ongoing ADT in both groups)       1,500     Randomized, double-blind, parallel assessment     GnRH agonist + radiotherapy + ARN-509 + bicalutamide GnRH agonist + radiotherapy + ARN-509 + placebo       1,500 (recruiting)     Randomized, double-blind, placebo-controlled, parallel     ADT + BAY 184 1788 (ODM-201)       1,000 (recruiting)     Randomized, double-blind, assignment     ADT + Placebo       1,000 (recruiting)     Randomized, double-blind, placebo-controlled, parallel     ADT + Placebo       960 (recruiting)     Randomized, double-blind, placebo-controlled, parallel     ADT + Placebo       916     Randomized, double-blind, placebo-controlled, parallel     ADT + Prachrisone + Placebo       916     Randomized, open-label, placebo-controlled     ADT + prednisone + Placebo       916     Randomized, open-label, placebo     ADT ± local radiotherapy ± placebo       000 (recruiting)     Randomized, open-label, placebo     ADT ± local radiotherapy ± placebo       1)     800 (recruiting)     Randomized, open-label, placebo     ADT ± local radiotherapy ± placebo	1,500 1,500 (recruiting) 1,000 (recruiting) 960 (recruiting)	Randomized, double-blind,	ARN-509 vs placebo (with	Pts with non-mPCa while receiving ADT
1,500Randomized, double-blind, parallel assessmentGnRH agonist + radiotherapy + ARN-509 + bicalutamide GnRH agonist + radiotherapy + ARN-509 + placebo1,500 (recruiting)Randomized, double-blind, placebo-controlled, parallelADT + BAY1841788 (ODM-201) ADT + Placebo1,000 (recruiting)Randomized, double-blind, assignmentADT + Placebo ADT + placebo1,000 (recruiting)Randomized, double-blind, placebo-controlled, parallelADT + Placebo ADT + placebo916Randomized, double-blind, placebo-controlled, parallelADT + placebo ADT + placebo1)916Randomized, double-blind, ARN-509ADT + placebo ADT + placebo1)800 (recruiting)Randomized, open-label, placebo-controlled, parallel-groupADT ± local radiotherapy ± abiraterone + prednisone + placebo1)800 (recruiting)Randomized, double-blind, prednisoneADT ± local radiotherapy ± abiraterone acetate and prednisone	1,500 1,500 (recruiting) 1,000 (recruiting) 960 (recruiting)	parallel group	ongoing ADT in both groups)	Primary: MFS. Secondary: OS, time to symptomatic progression, time to initiation of
<ul> <li>I,500 Randomized, double-blind, GnRH agonist + radiotherapy + parallel assessment ARN-509 + bicalutamide GnRH agonist + radiotherapy + ARN-509 + picalutamide GnRH agonist + radiotherapy + ARN-509 (recruiting) Randomized, double-blind, ADT + placebo assignment</li> <li>I,000 (recruiting) Randomized, double-blind, ADT + placebo assignment</li> <li>960 (recruiting) Randomized, double-blind, ADT + placebo assignment</li> <li>960 (recruiting) Randomized, double-blind, ADT + placebo assignment</li> <li>916 Randomized, open-label, ANN-509 Abiraterone + prednisone + placebo-controlled, parallel.group</li> <li>916 Randomized, open-label, ADT ± local radiotherapy ± abiraterone acetate and prednisone</li> <li>1.)</li> </ul>	1,500 1,500 (recruiting) 1,000 (recruiting) 960 (recruiting)			cytotoxic chemotherapy, time to metastasis, QoL (2016–2019)
I,500 (recruiting)     Parallel assessment     ARN-509 + bicalutamide GnRH agonist + radiotherapy + ARN-509 + placebo       I,500 (recruiting)     Randomized, double-blind, placebo-controlled, parallel     ADT + BAY 184 1788 (ODM-201)       RNN-509     ADT + Placebo     ADT + placebo       assignment     ADT + placebo     ADT + placebo       1,000 (recruiting)     Randomized, double-blind, placebo-controlled, parallel     ADT + placebo       960 (recruiting)     Randomized, double-blind, placebo-controlled, parallel     ADT + placebo       916     Randomized, double-blind, placebo-controlled, parallel     ADT + placebo       916     Randomized, open-label, placebo-controlled, parallel     ADT + placebo       916     Randomized, open-label, placebo     ADT ± local radiotherapy ± placebo       916     Randomized, open-label, placebo-controlled     ADT ± local radiotherapy ± placebo       910     Rerouiting)     Randomized, double-blind, prednisone     ADT ± local radiotherapy ± placebo	1,500 (recruiting) 1,000 (recruiting) 960 (recruiting)	Randomized, double-blind,	GnRH agonist + radiotherapy +	Subjects with high-risk, localized or locally advanced PCa receiving primary radiation therapy.
I,500 (recruiting)       Randomized, double-blind, ARN-509 + placebo       APT + BAY 184 1788 (ODM-201)         I,500 (recruiting)       Randomized, double-blind, placebo-controlled, parallel       ADT + BAY 184 1788 (ODM-201)         I,000 (recruiting)       Randomized, double-blind, placebo-controlled, parallel       ADT + placebo         960 (recruiting)       Randomized, double-blind, placebo-controlled, parallel       ADT + placebo         960 (recruiting)       Randomized, double-blind, assignment       ADT + placebo         960 (recruiting)       Randomized, double-blind, placebo-controlled       ADT + placebo         916       Randomized, open-label, placebo-controlled       ANN-509         916       Randomized, open-label, placebo       ADT ± local radiotherapy ± abiraterone acetate and prednisone         910       Rerouting)       Randomized, obuble-blind, prednisone       ADT ± local radiotherapy ± abiraterone acetate and prednisone	1,500 (recruiting) 1,000 (recruiting) 960 (recruiting)	parallel assessment	ARN-509 + bicalutamide	Primary: MFS. Secondary: time to local-regional recurrence, time to CRPC, time to distant
I.500 (recruiting)       Randomized, double-blind, placebo-controlled, parallel       ADT + BAY1841788 (ODM-201)         1,500 (recruiting)       Randomized, double-blind, assignment       ADT + Placebo         1,000 (recruiting)       Randomized, double-blind, assignment       ADT + ARN-509         960 (recruiting)       Randomized, double-blind, assignment       ADT + placebo         960 (recruiting)       Randomized, double-blind, ADT + placebo       ADT + placebo         916       Randomized, double-blind, ARN-509       Aliraterone + prednisone + placebo         916       Randomized, open-label, ARN-509       Aliraterone + prednisone + placebo         916       Randomized, open-label, ADT ± local radiotherapy ± placebo       ADT ± local radiotherapy ± placebo         910       Rendomized, obuble-blind, prednisone       ADT ± local radiotherapy ± placebo         910       Rendomized, double-blind, prednisone       ADT ± local radiotherapy ± placebo         910       Rendomized, double-blind, prednisone       ADT ± local radiotherapy ± placebo         910       Rendomized, double-blind, prednisone       ADT ± local radiotherapy ± placebo         910       Rendomized, double-blind, prednisone       ADT ± local radiotherapy ± placebo         910       Rendomized, double-blind, prednisone       ADT ± local radiotherapy ± placebo	1,500 (recruiting) 1,000 (recruiting) 960 (recruiting)		GnRH agonist + radiotherapy +	metastasis, OS (December 2022 to January 2026)
I,500 (recruiting)       Randomized, double-blind, Placeboo-controlled, parallel       ADT + BAY1841788 (ODM-201)         placebo-controlled, parallel       ADT + placeboo       assignment         1,000 (recruiting)       Randomized, double-blind, ADT + placeboo       ADT + ARN-509         960 (recruiting)       Randomized, double-blind, ADT + placeboo       ADT + placeboo         960 (recruiting)       Randomized, double-blind, ADT + placeboo       ADT + placeboo         960 (recruiting)       Randomized, double-blind, Abiraterone + prednisone + placeboo       Abiraterone + prednisone + placeboo         916       Randomized, open-label, Abiraterone actate and placeboo       Abiraterone actate and placeboo         1.)       800 (recruiting)       Randomized, double-blind, prednisone       Abiraterone actate and placeboo         1.       800 (recruiting)       Randomized, double-blind, prednisone       Abiraterone actate and prednisone	1,500 (recruiting) 1,000 (recruiting) 960 (recruiting)		ARN-509 + placebo	
I,000 (recruiting)     placebo-controlled, parallel     ADT + placebo       1,000 (recruiting)     Randomized, double-blind,     ADT + ARN-509       placebo-controlled, parallel     ADT + ARN-509       960 (recruiting)     Randomized, double-blind,     ADT + placebo       960 (recruiting)     Randomized, double-blind,     ADT + placebo       916     Randomized, double-blind,     Abiraterone + prednisone + placebo       916     Randomized, open-label,     ADT ± local radiotherapy ± placebo       1)     Placebo-controlled     ADT ± local radiotherapy ± placebo       10     Randomized, ouble-blind,     Plaraterone acetate and placebo-controlled       11     Randomized, double-blind,     Abiraterone acetate and prednisone	1,000 (recruiting) 960 (recruiting)	Randomized, double-blind,	ADT + BAY1841788 (ODM-201)	Men with high-risk non-mCRPC, already receiving ADT. Primary: MFS. Secondary: OS, time
I,000 (recruiting)     assignment       I,000 (recruiting)     Randomized, double-blind, placebo-controlled, parallel     ADT + ARN-509 ADT + placebo       960 (recruiting)     Randomized, double-blind, ARN-509     ADT + rednisone + Placebo-controlled       916     Randomized, double-blind, Placebo     ABIraterone + prednisone + Placebo       916     Randomized, open-label, Placebo     ADT ± local radiotherapy ± Placebo       1)     800 (recruiting)     Randomized, double-blind, prednisone	1,000 (recruiting) 960 (recruiting)	placebo-controlled, parallel	ADT + placebo	to first SSE, time to initiation of first cytotoxic chemotherapy, time to pain progression
1,000 (recruiting)       Randomized, double-blind, ADT + ARN-509         placebo-controlled, parallel       ADT + placebo         960 (recruiting)       Randomized, double-blind, ADT + placebo         916       Randomized, double-blind, ARN-509         916       Randomized, open-label, ARN-509         916       Randomized, open-label, ARN-509         916       Randomized, open-label, Bairaterone + prednisone + Predni + Predniso	1,000 (recruiting) 960 (recruiting)	assignment		(March 2018 to June 2020)
<ul> <li>placebo-controlled, parallel</li> <li>ADT + placebo</li> <li>assignment</li> <li>960 (recruiting)</li> <li>Randomized, double-blind,</li> <li>Abiraterone + prednisone +</li> <li>placebo-controlled</li> <li>ARN-509</li> <li>Albiraterone + prednisone +</li> <li>placebo</li> <li>916</li> <li>Randomized, open-label,</li> <li>ADT ± local radiotherapy ±</li> <li>parallel-group</li> <li>abiraterone acetate and</li> <li>prednisone</li> <li>Randomized, double-blind,</li> <li>Rendomized, double-blind,</li> <li>Prednisone</li> <li>Abiraterone acetate and</li> <li>placebo-controlled</li> <li>prednisone</li> </ul>	960 (recruiting)	Randomized, double-blind,	ADT + ARN-509	Men with low-volume metastatic hormone-sensitive PCa. Primary: rPFS, OS
960 (recruiting) assignment Placebo-controlled Abiraterone + prednisone + placebo-controlled ARN-509 Abiraterone + prednisone + placebo P16 Randomized, open-label, ADT ± local radiotherapy ± parallel-group abiraterone acetate and prednisone prednisone + prednisone + prednisone ± radium-223 dichoride	960 (recruiting)	placebo-controlled, parallel	ADT + placebo	Secondary: time to pain progression, time to SRE, time to chronic opioid use, time to
960 (recruiting)     Randomized, double-blind,     Abiraterone + prednisone + placebo-controlled       RN-509     ARN-509       916     Randomized, open-label,     ADT ± local radiotherapy ± placebo       91     Placebo     ADT ± local radiotherapy ± placebo       91     Randomized, open-label,     ADT ± local radiotherapy ± placebo       1)     Randomized, open-label,     ADT ± local radiotherapy ± placebo       10     Randomized, open-label,     ADT ± local radiotherapy ± placebo       10     Placebo     ADT ± local radiotherapy ± placebo       11     Placebo     ADT ± local radiotherapy ± placebo       12     Randomized, double-blind,     Placebo       13     Placebo-controlled     Placebo	960 (recruiting)	assignment		initiation of cytotoxic chemotherapy (February to December 2022)
placebo-controlled       ARN-509         916       Abiraterone + prednisone + placebo         916       Randomized, open-label, ADT ± local radiotherapy ± parallel-group         800 (recruiting)       Randomized, double-blind, prednisone         800 (recruiting)       Randomized, double-blind, prednisone/prednisolone ± radium-223 dichloride		Randomized, double-blind,	Abiraterone + prednisone +	Pts with chemotherapy-naïve mCRPC. Primary: rPFS. Secondary: OS, time to chronic opioid
916       Abiraterone + prednisone + placebo         916       Randomized, open-label, Placebo         Placebo       ADT ± local radiotherapy ± parallel-group         B00 (recruiting)       Randomized, double-blind, Prednisone         B00 (recruiting)       Randomized, double-blind, Prednisone         Placebo-controlled       Plaraterone acetate and placebo-controlled	_	placebo-controlled	ARN-509	use, time to initiation of cytotoxic chemotherapy, time to pain progression
Placebo     Placebo       916     Randomized, open-label,     ADT ± local radiotherapy ±       parallel-group     abiraterone acetate and       prednisone     prednisone       800 (recruiting)     Randomized, double-blind,     Abiraterone acetate and       placebo-controlled     prednisone/prednisolone ±			Abiraterone + prednisone +	(December 2018)
916     Randomized, open-label,     ADT ± local radiotherapy ± parallel-group       parallel-group     abiraterone acetate and prednisone       800 (recruiting)     Randomized, double-blind,       placebo-controlled     prednisone/prednisolone ± radium-223 dichloride			placebo	
parallel-group abiraterone acetate and prednisone 800 (recruiting) Randomized, double-blind, Abiraterone acetate and placebo-controlled prednisone/prednisolone ± radium-223 dichloride	916	Randomized, open-label,	ADT $\pm$ local radiotherapy $\pm$	Pts with metastatic hormone-naïve PCa
prednisone 800 (recruiting) Randomized, double-blind, Abiraterone acetate and placebo-controlled prednisone/prednisolone ± radium-223 dichloride		parallel-group	abiraterone acetate and	Primary: OS and PFS
800 (recruiting) Randomized, double-blind, Abiraterone acetate and placebo-controlled prednisone/prednisolone ± radium-223 dichloride	GETUG-AFU 21)		prednisone	Secondary: PSA response rate, PCa-specific survival, time to pain progression, time to next
800 (recruiting) Randomized, double-blind, Abiraterone acetate and placebo-controlled prednisone/prednisolone ± radium-223 dichloride				SRE, time to chemotherapy, time to severe local symptoms, toxicity, rPFS (2016–2023)
placebo-controlled prednisone/prednisolone $\pm$ radium-223 dichloride	800 (recruiting)	Randomized, double-blind,	Abiraterone acetate and	Asymptomatic or mildly symptomatic chemotherapy naïve, with bone-predominant mCRPC.
		placebo-controlled	prednisone/prednisolone $\pm$	Primary: symptomatic skeletal event-free survival. Secondary: OS, time to opiate use for
			radium-223 dichloride	cancer pain, time to pain progression, time to cytotoxic chemotherapy, rPFS, number of
				participants with adverse events (2017–2020)

Table 3 Summary of ongoing Phase III (and IV) clinical studies with ADT as backbone therapy in PCa

(Continued)

Hormone-sensitive localized PCa at high risk for recurrence deemed suitable for external beam radiation therapy. Primary: OS time. Secondary: cause-specific survival time, PSA PFS time, clinical PFS time, time to subsequent hormonal therapy (restarting ADT), time to castration-resistant disease (PCWG2 criteria), MFS, adverse events, health-related QoL, health ourcomes relative to costs (incremental cost-affectiveness ratio) (Sentember 2011)	High-risk non-mPCa progressing after radical prostatectomy or radiotherapy or both. Primary: MFS. Secondary: OS, proportion of Pts per group who remain treatment-free 2 years after suspension of study drug treatment at week 37 due to undetectable PSA, time to castration resistance, PCa-specific survival, time to first symptomatic skeletal event,	First-line ADT for newly diagnosed mPCa. Primary: OS time. Secondary: PSA PFS time, clinical PFS time, adverse events, health-related QoL, health care resource cost-effectiveness (December 2020)	mCRPC Pts prescribed enzalutamide as part of standard clinical practice. Primary: TTF, time from baseline (treatment initiation) to treatment discontinuation of enzalutamide for any reason. Secondary: time to PSA progression, time from the initiation of enzalutamide to the date of PSA progression, PSA progression, PSA progression or clinical progression according to the investigator's assessment, OS (France only), time from the initiation of enzalutamide to the initiation of enzalutamide to the atte of radiographic progression, PSA progression or clinical progression according to the investigator's assessment, OS (France only), time from the initiation of enzalutamide to death or Pt survival at the end of the study, treatment duration, reason for the initiation of treatment with enzalutamide, reason for enzalutamide discontinuation, subsequent anti-neoplastic therapy for mCRPC, time to opiate use, pain assessed using FACT-P, number of participants hospitalized, number of visits to health care professionals, safety assessed by reported adverse events, number of deaths duration of treatment with enzalutamide as a response to adverse events, number of deaths due to any cause (luly 2018)	mPCa, progressing on enzalutamide. Primary: PFS; secondary: time to PSA progression, PSA response, objective response rate, time to pain progression (BPI-SF), time to opiate use for cancer-related pain, time to first SRE, QoL (FACT-P and EQ-5D-5L) (January 2018)	Chemotherapy-naïve Pts with progressive mCRPC. Primary: OS, rPFS. Secondary: time to first SRE, time to initiation of cytotoxic chemotherapy, time to PSA progression, percentage of Pts with PSA response ≥50%, best overall soft tissue response (September 2013)	mCRPC. Primary: OS. Secondary: Grade 3 or higher toxicity profile, decline in PSA, PFS, objective response rate, rPFS, tumor burden and bone activity (December 2019)
LHRHA and radiotherapy + enzalutamide LHRHA and radiotherapy + conventional NSAA	Enzalutamide monotherapy Enzalutamide + leuprolide Leuprolide + placebo	Standard LHRA or surgical castration (standard of care) + enzalutamide Standard LHRA or surgical castration (standard of care) +	Enzalutamide as part of standard clinical practice	Docetaxel + prednisolone + enzalutamide Docetaxel + prednisolone + placebo	Enzalutamide monotherapy Placebo	Enzalutamide monotherapy Enzalutamide + abiraterone + prednisone
Randomized, open-label, parallel assignment, active comparator	Randomized, double-blind, parallel-assessment, active comparator and placebo- controlled	Randomized, open-label, active-comparator, parallel assignment	Observational (case-only), prospective	Randomized, double-blind, placebo-controlled	Randomized, double-blind, placebo-controlled, parallel assessment	Randomized, open-label, parallel assignment
800 (recruiting)	I,860 (recruiting)	I,I00 (recruiting)	1,930 (recruiting)	650 (recruiting)	1,717	I,224 (recruiting)
NCT02446444 (ENZARAD)	NCT02319837 (EMBARK)	NCT02446405 (ENZAMET)	NCT02495974 (PREMISE)	NCT02288247 (PRESIDE)	NCT01212991 (PREVAIL) <sup>36,39</sup>	NCT01949337

-				
Study no/name No of Pts/ estimated	No of Pts/ estimated	Design	Treatments	Pts, end points/planned completion
	enrollment			
NCT01995513	509	Randomized, double-	Abiraterone + prednisolone +	Chemotherapy-naïve mCRPC. Primary: PFS. Secondary: time to PSA progression,
(PLATO)		blind, placebo-controlled	enzalutamide	PSA response (December 2016)
		Phase IV safety/efficacy	Abiraterone + prednisolone +	
		study	placebo	
NCT0	424	Open-label, post-	Enzalutamide + ongoing ADT	mCRPC with disease progression; at least one risk factor for seizures. Proportion of
(UPWARD)		marketing safety study		evaluable subjects with at least one confirmed seizure (February to October 2016)
		(Phase IV)		
Abbreviations: AD <sup>-</sup> Cancer Therapy – Pri mPCa, metastaric PCa	T, androgen deprivation th ostate; GnRH, gonadotroj v: NSAA, nonsteroidal anti	ierapy; BPI-SF, Brief Pain Inventory Jin-releasing hormone; LHRH, lutei F-androsen: OS, overall survival: PC	Short Form; CRPC, castration-resistant P inizing hormone-releasing hormone; LHR a. prostrate cancer: PFS, progression-free	Abbreviations: ADT, androgen deprivation therapy; BPI-SF, Brief Pain Inventory Short Form; CRPC, castration-resistant PCa; EQ-5D-5L, EuroQol5 dimension 5 level health state utility index – 5L; FACT-P, Functional Assessment of Cancer Therapy – Prostate; GnRH, gonadotropin-releasing hormone; LHRHA, Iuteinizing hormone-releasing hormone analog; mCRPC, metastasis -free survival; mPCa, metastaric PCa: NSAA, nonsteroidal anti-androean: OS, overall survival; PCa, nostate cancer; PS, noression-free survival; PSA, nonsteroideal anti-androeance; OS, overall survival; PCa, nostate cancer; PS, nostate-specific, antieno; PCA, nonsteroideal anti-androeance; OS, overall survival; PCa, nostate cancer; PS, noression-free survival; PSA, nonsteroideal anti-androeance; OS, overall survival; PCa, nostate cancer; PS, noression-free survival; PSA, nonsteroideal anti-androeance; OS, coverall survival; PCa, nostate cancer; PS, nostate-specific, antieno; Pts, nationer; OA, nonsteroideal anti-androeance; OS, overall survival; PCa, nostate cancer; PS, nostate-specific, antieno; Pts, nationer; OA, quality of life: rPS, nationer; antiove; DCa, nonsteroideal anti-androeance; OS, sociall survival; PCa, nostate cancer; PS, nostate-specific, antieno; Pts, nationer; PS, nostate-specific, antieno; Pts, nationer; OA, quality of life: rPS, nationer; PS
related event; SSE, syr	nptomatic skeletal event;	related event; SSE, symptomatic skeletal event; TTF, time to treatment failure.		

mortality in the intense androgen blockade group was 0.73 (95% CI, 0.53–0.95).<sup>18</sup>

A subgroup analysis of both trials suggested that intense androgen blockade might be more beneficial for patients with good prognoses compared with those whose prognoses were poor.<sup>20</sup> There were very few patients with a good prognosis in trial 30843 (n=93) to allow a comprehensive analysis, but the investigators concluded that intense androgen blockade only improved outcomes for patients with a good prognosis.<sup>20</sup> Most patients in trial 30843 had a poor prognosis (72%), and the average prognosis of participants in this trial was worse than in trial 30853, which was consistent with this explanation.<sup>20</sup> Overall median survival was 2.1 years in trial 30843 versus 2.5 years in trial 30853, but there was no significant difference between outcomes in the control groups (orchiectomy) in the two trials.<sup>20</sup>

Ongoing Phase III trials such as the Study of Abiraterone Acetate Plus Low-Dose Prednisone Plus Androgen Deprivation Therapy (ADT) versus ADT Alone in Newly Diagnosed Participants With High-Risk, Metastatic Hormone-Naive Prostate Cancer (LATITUDE), Study of JNJ-56021927 (ARN-509) Plus Androgen Deprivation Therapy (ADT) versus ADT in Participants With Low-Volume mHSPC (TITAN), Phase III of ADT  $\pm$  Local RT  $\pm$  Abiraterone Acetate in Metastatic Hormone-naïve Prostate Cancer (PEACE-1) and Enzalutamide in First Line Androgen Deprivation Therapy for Metastatic Prostate Cancer (ENZAMET) are assessing the impact of different androgen deprivation regimens, using new forms of androgen deprivation and AR target drugs, such as abiraterone acetate and enzalutamide, on OS in patients with hormone-sensitive mPCa (Table 3).

# Intense androgen blockade with novel agents for localized PCa

Other trials are investigating the benefit of combining agents that target androgen activity via different mechanisms to maximize androgen blockade and potentially improve clinical outcomes in localized PCa (<u>ClinicalTrials.gov</u>: NCT01547299, NCT00924469).<sup>28</sup> A Phase II study comparing neoadjuvant therapy with the AR inhibitor enzalutamide as monotherapy or in combination with ADT plus the dihydrotestosterone blocker dutasteride found lower tissue testosterone levels and a higher rate of pathologically complete response after 6-month combination therapy including ADT, compared with enzalutamide alone (Table 1).<sup>28</sup> Another Phase II trial found that intense ADT plus abiraterone acetate was more effective than intense ADT alone in patients with localized PCa (Table 1).<sup>28</sup>

**Dove**press

Table 3 (Continued)

ADT in the management of prostate cancer

Two Phase III trials are also investigating intense androgen blockade for patients with hormone-sensitive nonmPCa: Enzalutamide in Androgen Deprivation Therapy With Radiation Therapy for High Risk, Clinically Localized, Prostate Cancer (ENZARAD; <u>ClinicalTrials.gov</u>: NCT02446444) and Safety and Efficacy Study of Enzalutamide Plus Leuprolide in Patients With Nonmetastatic Prostate Cancer (EMBARK; NCT02319837).

## Chemotherapy in metastatic hormonesensitive PCa

An increasing body of evidence suggests that adding chemotherapy to ADT may improve survival in patients with hormone-sensitive mPCa. Studies have generated apparently conflicting results, and these trials, such as the intensive androgen blockade studies described earlier, have also identified subsets of patients who seem most likely to benefit from this treatment approach.

### The CHAARTED trial

The Eastern Cooperative Oncology Group ChemoHormonal Therapy versus Androgen Ablation Randomized Trial for Extensive Disease in Prostate Cancer (ECOG-CHAARTED) demonstrated a significant survival benefit for patients who received six cycles of docetaxel at the start of ADT compared with ADT alone (Figure 2).<sup>16</sup> A significant OS survival benefit was seen in patients with high-volume disease (defined as having visceral metastases or  $\geq$ 4 bone lesions, including at least one outside the vertebrae and pelvis): median OS was 49.2 months versus 32.2 months, respectively, for combined treatment or ADT monotherapy; HR for death, 0.60; 95% CI, 0.45–0.81; P<0.001.<sup>17</sup> It is interesting that there was such a strong survival advantage for adding docetaxel to ADT in early phase mPCa, even though 147 of the 287 patients who progressed to CRPC in the ADT-only group subsequently received docetaxel.<sup>16</sup> The frequency of Grade 3 or higher adverse events in the combined therapy group was comparable with frequencies reported in the docetaxel summary of product characteristics.<sup>16,21</sup>

### The GETUG-AFU 15 trial

In contrast, investigators on the smaller androgen deprivation therapy alone or with docetaxel in non-castrate mPCa (GETUG-AFU 15) trial concluded that docetaxel should not be used in the first-line treatment regimens for patients with hormone-sensitive mPCa.<sup>15,22</sup> PFS was significantly longer in the ADT-plus-docetaxel group, versus ADT alone: 22.9 months versus 12.9 months; HR, 0.72; *P*=0.005 (biological PFS; clinical PFS was also significantly different), but there was no significant OS advantage for combination therapy (Table 1).<sup>15,22</sup> Common toxic effects in the ADT plus docetaxel group included neutropenia (50% vs 3% on ADT monotherapy), anemia (72% vs 22% on ADT monotherapy) and fatigue (74% vs 20% on ADT monotherapy).<sup>15</sup> Mean quality of life scores were also significantly poorer

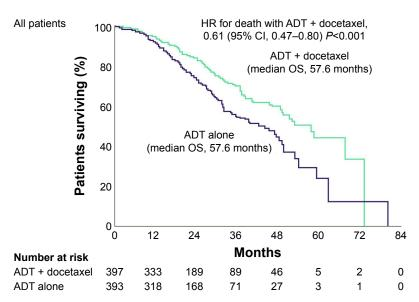


Figure 2 Kaplan–Meier estimates of OS following six cycles of docetaxel at the start of ADT versus ADT alone in the CHAARTED study. Notes: The median duration of follow-up was 28.9 months among all patients. From N Engl J Med. Sweeney CJ, Chen YH, Carducci M, et al. Chemohormonal therapy in metastatic hormone-sensitive prostate cancer. 373(8):737–746. Copyright © 2015 Massachusetts Medical Society. Reprinted with permission from Massachusetts Medical Society.<sup>16</sup> Abbreviations: ADT, androgen deprivation therapy; CHAARTED, Androgen Ablation Therapy with or without Chemotherapy in Treating Patients with Metastatic Prostate Cancer; HR, hazard ratio; OS, overall survival.

#### Table 4 Survival outcomes in STAMPEDE trial

Results	ADT monotherapy	ADT + docetaxel	ADT + zoledronic acid	ADT + docetaxel +
	(standard of care)			zoledronic acid
Number of patients	1,184	592	593	593
Number of deaths	415	175	201	187
OS, HR (95% CI)	I	0.78 (0.66, 0.93); P=0.003	0.94 (0.79, 1.11); P=0.437	0.82 (0.69, 0.97); P=0.02
5-year survival	55.00%	63.00%	57.00%	60.00%
Failure-free survival, HR	I	0.62 (0.54, 0.70);	0.93 (0.82, 1.05); P=0.26	0.62 (0.54, 0.71);
(95% CI)		P<0.000000001		P<0.000000001
5-year failure-free survival	28.00%	38.00%	31.00%	34.00%

**Note:** Copyright © James et al. Adapted from James ND, Sydes MR, Clarke NW, et al; STAMPEDE Investigators. Addition of docetaxel, zoledronic acid, or both to firstline long-term hormone therapy in prostate cancer (STAMPEDE): survival results from an adaptive, multiarm, multistage, platform randomised controlled trial. *Lancet.* 2016;387(10024):1163–1177.<sup>26</sup>

Abbreviations: HR, hazard ratio; OS, overall survival.

on combined therapy compared with ADT alone, at both 3- and 6-month follow-up.<sup>15</sup>

These contrasting results have stimulated debate on the value of adding docetaxel to ADT in hormone-sensitive mPCa, and the GETUG-AFU 15 investigators performed a subset analysis, at a mean follow-up of 82.9 months, to assess whether the different outcomes were due to different case mixes in their patient populations.<sup>16,22</sup> This new analysis found no significant difference in OS between groups receiving ADT plus docetaxel, or ADT alone, neither for the whole study population nor for the subgroup of high-volume disease (using the same definitions as the CHAARTED study), although the authors noted that their subsets were underpowered for this retrospective analysis.<sup>22</sup>

### The STAMPEDE trial

The ongoing Systemic Therapy in Advancing or Metastatic Prostate cancer: Evaluation of Drug Efficacy (STAMPEDE) trial is already generating clear evidence on whether to add docetaxel-or other agents-to ADT in early/hormone-naïve PCa.<sup>23,24</sup> STAMPEDE is comparing ADT monotherapy versus ADT plus chemotherapy, anti-androgen treatment and/or radiotherapy, and has recruited more than 7,000 patients to date (Table 3).<sup>23,25,26</sup> Results are now available for 2,962 patients randomized to four arms (control/ADT monotherapy, ADT plus six cycles of 75 mg/m<sup>2</sup> docetaxel [with 10 mg prednisolone], ADT plus zoledronic acid, or ADT plus docetaxel and zoledronic acid).<sup>26,27</sup> Adding docetaxel (but not zoledronic acid) to ADT significantly improved OS, with a 10-month extension in median survival from 71 months on ADT alone to 81 months on ADT plus docetaxel (Table 4).<sup>26</sup> There was no benefit for zoledronic acid on either survival or skeletalrelated events, despite good compliance with therapy.<sup>26</sup>

# Conclusion from STAMPEDE and CHAARTED trials for patients with high-risk PCa

The result of STAMPEDE is consistent with the findings of the CHAARTED study, but, interestingly, STAMPEDE data

suggest that docetaxel may be of benefit in both metastatic and non-mPCa.<sup>16,26</sup> The investigators reported that estimated treatment effects of docetaxel in both PCa-specific survival and failure-free survival were comparable in both patient groups, although the relatively low population size and smaller number of deaths (compared with men who presented with metastatic disease) meant that the non-metastatic subgroup was underpowered to demonstrate improved survival.<sup>26</sup> STAMPEDE will generate long-term data on these four arms.<sup>26</sup> The authors concluded that "Standard of care should be updated to include docetaxel chemotherapy in suitable patients with metastatic disease, and docetaxel may be considered for men with high-risk non-metastatic prostate cancer with or without radiotherapy."<sup>26</sup>

Future STAMPEDE publications will also report on similar comparisons for celecoxib, abiraterone, combination therapy using enzalutamide plus abiraterone and prostate radiotherapy.<sup>26</sup>

It is interesting to note that an earlier study of 589 men with advanced PCa, of whom 46% had locally advanced T3 or T4 disease and 52% had metastatic disease, also found a similar benefit of intensive androgen blockade in both groups.<sup>26</sup> The authors reported a nonsignificant improvement in survival when they added flutamide to LHRH therapy in patients who were hormone naïve.<sup>27</sup>

# **Optimizing therapy in CRPC**

A number of clinical studies have investigated the benefit of combining ADT with various other agents, including enzalutamide, abiraterone acetate, chemotherapy, radium-223 and novel agents, following the development of CRPC (Table 1 and Figure 3).<sup>29–37</sup> Figure 3 shows the findings of Phase III trial in patients with previously untreated mPCa that tested hypothesis that three 8-week cycles of ketoconazole and doxorubicin alternating with vinblastine and estramustine, given in addition to standard androgen deprivation, would delay the appearance of castration-resistant disease.

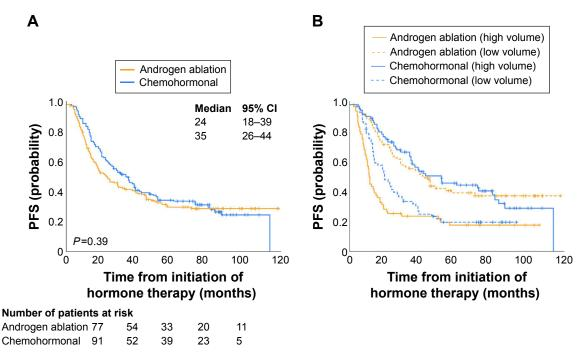


Figure 3 TPP with standard androgen ablation therapy versus three cycles of systemic chemotherapy in a Phase III trial in advanced PCa. Notes: (A) TTP by assigned treatment. (B) TTP by treatment, stratified by disease volume at entry. Reprinted with permission. © 2008 American Society of Clinical Oncology. All rights reserved. Millikan RE, Wen S, Pagliaro LC, et al. Phase III trial of androgen ablation with or without three cycles of systemic chemotherapy for advanced prostate cancer. J Clin Oncol. 2008;26(36):5936–5942.<sup>29</sup>

Abbreviations: PCa, prostate cancer; PFS, progression-free survival; TTP, time to progression.

# ADT during radium-223

Radium-223 has been associated with significantly improved survival, versus placebo: in an interim analysis (n=809) of a Phase III trial of men with metastatic CRPC (mCRPC), the median OS was 14.0 months versus 11.2 months on placebo; HR 0.70 (95% CI, 0.58–0.83); P=0.002.<sup>38</sup> This study applied a pragmatic approach, allowing clinicians to prescribe best standard of care, at their own discretion, throughout the study, meaning that the results may be more applicable to clinical practice than other trials.<sup>38</sup> It is unclear how many of these patients received ADT during the study, although they were required to continue their maintenance treatment.<sup>38</sup>

### Abiraterone acetate

Abiraterone acetate has demonstrated the efficacy in Phase III trials when added to ADT for men with progressive mCRPC, both before and after receiving chemotherapy.<sup>33,35</sup>

The COU-AA-301 study revealed a significant survival benefit of abiraterone acetate in 1,195 men with mCRPC, which had progressed following docetaxel.<sup>33</sup> Median OS was 15.8 months in the abiraterone acetate plus prednisone group versus 11.2 months on prednisone plus placebo, after a median follow-up of 20.2 months (HR, 0.74; 95% CI, 0.64–0.86; P<0.0001).<sup>34</sup> This OS benefit was consistent across subgroups (according to prespecified analyses).<sup>33</sup> Median radiographic PFS (rPFS) was 5.6 months

and 3.6 months on abiraterone acetate and placebo, respectively (HR, 0.66; 95% CI, 0.58–0.76; P<0.0001).<sup>33</sup>

In the COU-AA-302 study, abiraterone acetate (with prednisone) was linked with significantly improved survival versus placebo (plus prednisone) in 1,088 patients with mCRPC who were asymptomatic or minimally symptomatic and had received no prior chemotherapy.<sup>35</sup> There were 147 deaths in the abiraterone-treated group (n=546; 27%) and 186 deaths in the prednisone-only group (n=542; 34%), at a median follow-up of 22.2 months.<sup>35</sup> HRs for OS and rPFS were 0.75 (95% CI, 0.61–0.93; P=0.01) and 0.53 (95% CI, 0.45–0.62; P<0.001), respectively.<sup>35</sup> Abiraterone showed a consistent benefit across subgroups.<sup>35</sup>

### Enzalutamide

Adding the oral AR inhibitor enzalutamide to ongoing ADT also significantly improves survival in CRPC, according to two large Phase III studies.<sup>34,39</sup> Both trials (Safety and Efficacy Study of MDV3100 in Patients With Castration-Resistant Prostate Cancer Who Have Been Previously Treated With Docetaxel-based Chemotherapy [AFFIRM] and Safety and Efficacy Study of Oral MDV3100 in Chemotherapy-Naive Patients With Progressive Metastatic Prostate Cancer [PREVAIL]) included patients with progressive mCRPC, and serum testosterone levels of 1.7 nmol/L (50 ng/dL) or less, maintained with regular hormonal ADT (unless they had previously undergone orchiectomy).<sup>34,39</sup> The AFFIRM study investigators recruited patients who had previously received docetaxel, while the PREVAIL trial included patients who had not received chemotherapy.<sup>34,39</sup> Both studies were stopped after interim analyses that revealed significant survival benefits of treatment.<sup>34,39</sup>

AFFIRM included 1,199 patients who were randomized to receive either enzalutamide (n=800) or placebo (n=399) with backbone ADT and bisphosphonate therapy.<sup>34</sup> Median OS was 18.4 months in the enzalutamide group versus 13.6 months on placebo (HR, 0.63; 95% CI, 0.53–0.75; P<0.001).<sup>34</sup> All secondary end points also showed significant improvements on enzalutamide, including time to PSA progression (HR, 0.25; 95% CI, 0.20–0.30; P<0.001) and rPFS (HR, 0.40; 95% CI, 0.45–0.47; P<0.001).<sup>34</sup> Adverse event rates were similar in the enzalutamide and placebo groups, even though the observation period for enzalutamide was more than double that of the placebo group.<sup>34</sup>

Chemotherapy-naïve patients entering the PREVAIL study were also randomized to receive either enzalutamide (n=872) or placebo (n=845) in combination with ongoing ADT.<sup>39</sup> Enzalutamide-treated men had better OS than controls, with an estimated median survival time of 32.4 months versus 30.2 months on placebo (HR, 0.71; 95% CI, 0.60–0.84; P<0.001).<sup>36,39</sup> The HR for rPFS was 0.19 (95% CI, 0.15–0.23; P<0.001).<sup>39</sup> Several ongoing Phase III trials are comparing different therapeutic approaches to mCRPC, as summarized in Table 3.

### Non-mCRPC

Optimizing management of non-mCRPC could dramatically improve survival for many thousands of men with PCa. A recent large-scale data analysis reported a total PCa prevalence of 2,219,280 in the USA in 2009, with an annual all-cause mortality of 168,290.<sup>40</sup> The authors estimated an mCRPC incidence of only 36,100 (1.6%), but this group contributed 34,525 annual deaths (20.5% of total deaths in men with PCa).<sup>40</sup> Optimal treatment at the non-mCPRC stage could delay progression to metastatic disease, in which this model predicted to be 34% each year.<sup>40</sup> Annual all-cause mortality in mCPRC was 56%, and 86% of mCPRC had progressed from non-mCPRC.<sup>40</sup> Reducing annual progression from non-mCPRC to mCPRC by 11.5% could prevent 3,694 deaths per year, according to this model.<sup>40</sup>

Results of four large-scale Phase III trials with a total planned population over 5,800 patients with non-mCRPC are due to become available over the next 1–10 years (Table 3). Tables 2 and 3 summarize some key ongoing Phase II and III randomized clinical trials investigating the efficacy and

safety of abiraterone, enzalutamide or ARN-509, with or without ADT and other treatments, in both metastatic and non-mPCa.

### **Future developments**

Accumulating evidence for the benefits of combining ADT with chemotherapy, at least using docetaxel, may encourage many clinicians to adopt this approach. This could substantially increase OS in a large population of men with PCa. Enzalutamide or abiraterone acetate may potentially be used before CRPC develops, either as an alternative to ADT or in combination with ADT (Tables 2 and 3).

The optimal approach to treating patients with nonmCRPC remains an open question. Limited data availability and the small number of ongoing studies (notably PROSPER, SPARTAN and ARAMIS; Table 3) means these decisions may remain uncertain, although there are encouraging preliminary results from the ongoing STAMPEDE trial. There is a clear need for more research in this area, to allow clinicians to make informed decisions for this group of patients, which could transform outcomes in PCa. Increased numbers of reliable biomarkers and genetic profiling may help to determine which patients to treat, with which type of treatment and by when. Personalized/individualized medicine in PCa will become a reality as more treatment options/combinations that include ADT become available which are supported by clinical data.

## Conclusion

Clinical studies to date have shown the benefit of maintaining ADT as backbone therapy in combination with other treatment modalities in mPCa, but data are limited. Further studies are needed to determine the most appropriate use of backbone ADT therapy in CRPC. The safety and tolerability of chemotherapy regimens are not markedly changed by continuing ADT as backbone treatment. The key question is whether continuing ADT following the development of CRPC, irrespective of the additional treatments given, prolongs survival for patients with an acceptable level of side effects.

## **Acknowledgments**

Editorial assistance was provided by Shari Barber-Bailey and Catherine Amey for Touch Medical Media, funded by Ipsen.

## Disclosure

ASM is the advisor and speaker for Bayer, Astellas, Janssen, TEVA, Novartis, BMS, Ipsen, Medac, Pfizer, GSK, Takeda, Astra Zeneca and Merck. CAvK is the advisor and/or speaker for Janssen, TEVA, Novartis, BMS, Astellas, Galil Medical,

Bayer and Sennewald. AA is the lecturer for Astellas, Olympus, Janssen, Sanofi and Ipsen. The authors report no other conflicts of interest in this work.

### References

- Huggins C, Stevens RE, Hodges CV. Studies on prostatic cancer, II: the effect of castration on advance prostatic carcinoma of the prostate gland. *Arch Surg.* 1941;43:209–228.
- Schulman CC, Irani J, Morote J. Deprivation therapy in prostate cancer: a European Expert Panel Review. *Eur Urol Suppl.* 2010;9: 675–691.
- Mottet N, Bellmunt N, Briers E, et al. European Association of Urology Guidelines on Prostate Cancer, 2015. Available from: http://uroweb. org/wp-content/uploads/EAU-Guidelines-Prostate-Cancer-2015-v2. pdf. Accessed August 17, 2015.
- National Comprehensive Cancer Network. 2015 NCCN Guideline Prostate Cancer. Available from: https://www.nccn.org/patients/ guidelines/prostate/. Accessed November 4, 2015.
- Sternberg CN, Baskin-Bey ES, Watson M, Worsfold A, Rider A, Tombal B. Treatment patterns and characteristics of European patients with castration-resistant prostate cancer. *BMC Urol.* 2013;13:58.
- Merseburger AS, Hammerer P, Rozet F, et al. Androgen deprivation therapy in castrate-resistant prostate cancer: how important is GnRH agonist backbone therapy? *World J Urol.* 2015;33(8):1079–1085.
- Cookson MS, Roth BJ, Dahm P, et al. Castration-resistant prostate cancer: AUA guideline. *J Urol.* 2013;190(2):429–438.
- Heidenreich A, Bastian PJ, Bellmunt J, et al; European Association of Urology. EAU guidelines on prostate cancer. Part II: treatment of advanced, relapsing, and castration-resistant prostate cancer. *Eur Urol.* 2014;65(2):467–479.
- Rodriguez-Vida A, Galazi M, Rudman S, Chowdhury S, Sternberg CN. Enzalutamide for the treatment of metastatic castration-resistant prostate cancer. *Drug Des Devel Ther*. 2015;9:3325–3339.
- Oefelein MG, Feng A, Scolieri MJ, Ricchiutti D, Resnick MI. Reassessment of the definition of castrate levels of testosterone: implications for clinical decision making. *Urology*. 2000;56(6):1021–1024.
- Morote J, Orsola A, Planas J, et al. Redefining clinically significant castration levels in patients with prostate cancer receiving continuous androgen deprivation therapy. *J Urol.* 2007;178(4 pt 1):1290–1295.
- Lebret T, Rouanne M, Hublarov O, et al. Efficacy of triptorelin pamoate 11.25 mg administered subcutaneously for achieving medical castration levels of testosterone in patients with locally advanced or metastatic prostate cancer. *Ther Adv Urol.* 2015;7(3):125–134.
- Klotz L, O'Callaghan C, Ding K, et al. Nadir testosterone within first year of androgen-deprivation therapy (ADT) predicts for time to castration-resistant progression: a secondary analysis of the PR-7 trial of intermittent versus continuous ADT. *J Clin Oncol.* 2015;33(10): 1151–1156.
- Keto CJ, Aronson WJ, Terris MK, et al. Detectable prostate-specific antigen Nadir during androgen-deprivation therapy predicts adverse prostate cancer-specific outcomes: results from the SEARCH database. *Eur Urol.* 2014;65(3):620–627.
- Gravis G, Fizazi K, Joly F, et al. Androgen-deprivation therapy alone or with docetaxel in non-castrate metastatic prostate cancer (GETUG-AFU 15): a randomised, open-label, phase 3 trial. *Lancet Oncol.* 2013; 14(2):149–158.
- Sweeney CJ, Chen YH, Carducci M, et al. Chemohormonal therapy in metastatic hormone-sensitive prostate cancer. *N Engl J Med.* 2015; 373(8):737–746.
- Denis LJ, Keuppens F, Smith PH, et al. Maximal androgen blockade: final analysis of EORTC phase III trial 30853. EORTC Genito-Urinary Tract Cancer Cooperative Group and the EORTC Data Center. *Eur Urol.* 1998;33(2):144–151.
- Denis LJ, Carnelro de Moura JL, Bono A, et al. Goserelin acetate and flutamide versus bilateral orchiectomy: a phase III EORTC trial (30853). EORTC GU Group and EORTC Data Center. Urology. 1993; 42(2):119–129. [discussion 129–130].

- de Voogt HJ, Studer U, Schröder FH, Klijn JG, de Pauw M, Sylvester R. Maximum androgen blockade using LHRH agonist buserelin in combination with short-term (two weeks) or long-term (continuous) cyproterone acetate is not superior to standard androgen deprivation in the treatment of advanced prostate cancer. Final analysis of EORTC GU Group Trial 30843. European Organization for Research and Treatment of Cancer (EROTC) Genito-Urinary Tract Cancer Cooperative Group. *Eur Urol.* 1998;33(2):152–158.
- Sylvester RJ, Denis L, de Voogt H. The importance of prognostic factors in the interpretation of two EORTC metastatic prostate cancer trials. European Organization for Research and Treatment of Cancer (EORTC) Genito-Urinary Tract Cancer Cooperative Group. *Eur Urol.* 1998;33(2): 134–143.
- European Medicines Agency. Summary of Product Characteristics Taxotere. Available from: http://www.ema.europa.eu/docs/en\_GB/ document\_library/EPAR\_-\_Product\_Information/human/000073/ WC500035264.pdf. Accessed April 22, 2016.
- 22. Gravis G, Boher J-M, Joly F, et al; GETUG. Androgen deprivation therapy (ADT) plus docetaxel (D) versus ADT alone for hormone-naïve metastatic prostate cancer (PCa): long-term analysis of the GETUG-AFU 15 phase III trial. *J Clin Oncol.* 2015;33(suppl 7):abstr140.
- 23. Stampede Trial. *Protocol v13*. Available from: http://www. stampedetrial.org/PDF/STAMPEDE\_Protocol\_v13.0\_clean.pdf. Accessed April 22, 2016.
- James ND, Spears MR, Clarke NW, et al. Survival with newly diagnosed metastatic prostate cancer in the "Docetaxel Era": data from 917 patients in the control arm of the STAMPEDE Trial (MRC PR08, CRUK/06/019). *Eur Urol.* 2015;67:1028–1038.
- James ND, Sydes MD, Mason MD. Docetaxel and/or zoledronic acid for hormone-naïve prostate cancer: first overall survival results from STAMPEDE (NCT00268476). *J Clin Oncol.* 2015; 33(suppl):abstr5001.
- 26. James ND, Sydes MR, Clarke NW, et al; STAMPEDE Investigators. Addition of docetaxel, zoledronic acid, or both to first-line long-term hormone therapy in prostate cancer (STAMPEDE): survival results from an adaptive, multiarm, multistage, platform randomised controlled trial. *Lancet.* 2016;387(10024):1163–1177.
- 27. Tyrrell CJ, Altwein JE, Klippel F, et al. Comparison of an LH-RH analogue (Goeserelin acetate, 'Zoladex') with combined androgen blockade in advanced prostate cancer: final survival results of an international multicentre randomized-trial. International Prostate Cancer Study Group. *Eur Urol.* 2000;37(2):205–211.
- Taplin ME, Montgomery B, Logothetis CJ, et al. Intense androgendeprivation therapy with abiraterone acetate plus leuprolide acetate in patients with localized high-risk prostate cancer: results of a randomized phase II neoadjuvant study. *J Clin Oncol*. 2014;32(33):3705–3715.
- Millikan RE, Wen S, Pagliaro LC, et al. Phase III trial of androgen ablation with or without three cycles of systemic chemotherapy for advanced prostate cancer. *J Clin Oncol.* 2008;26(36):5936–5942.
- 30. de Bono JS, Oudard S, Ozguroglu M, et al; TROPIC Investigators. Prednisone plus cabazitaxel or mitoxantrone for metastatic castrationresistant prostate cancer progressing after docetaxel treatment: a randomised open-label trial. *Lancet*. 2010;376(9747):1147–1154.
- Liu G, Kelly WK, Wilding G, Leopold L, Brill K, Somer B. An open-label, multicenter, phase I/II study of single-agent AT-101 in men with castrate-resistant prostate cancer. *Clin Cancer Res.* 2009;15: 3172–3176.
- 32. Kantoff PW, Higano CS, Shore ND, et al; IMPACT Study Investigators. Sipuleucel-T immunotherapy for castration-resistant prostate cancer. *N Engl J Med.* 2010;363(5):411–422.
- 33. Fizazi K, Scher HI, Molina A, et al; COU-AA-301 Investigators. Abiraterone acetate for treatment of metastatic castration-resistant prostate cancer: final overall survival analysis of the COU-AA-301 randomised, double-blind, placebo-controlled phase 3 study. *Lancet* Oncol. 2012;13(10):983–992.
- 34. Scher HI, Fizazi K, Saad F, et al; AFFIRM Investigators. Increased survival with enzalutamide in prostate cancer after chemotherapy. *N Engl J Med.* 2012;367(13):1187–1197.

- Ryan CJ, Smith MR, de Bono JS, et al; COU-AA-302 Investigators. Abiraterone in metastatic prostate cancer without previous chemotherapy. *N Engl J Med.* 2013;368(2):138–148.
- Beer TM, Armstrong AJ, Sternberg CN, et al. Enzalutamide in men with chemotherapy-naïve metastatic prostate cancer (mCRPC): results of phase III PREVAIL Study. *J Clin Oncol.* 2014;32(suppl 4).
- Chowdhury S, Heidenreich A, Villers A, et al. TERRAIN. J Clin Oncol. 2015;33(suppl):Abstract5049.
- Parker C, Nilsson S, Heinrich D, et al; ALSYMPCA Investigators. Alpha emitter radium-223 and survival in metastatic prostate cancer. *N Engl J Med.* 2013;369(3):2130223.
- Beer TM, Armstrong AJ, Rathkopf DE, et al; PREVAIL Investigators. Enzalutamide in metastatic prostate cancer before chemotherapy. *NEngl J Med.* 2014;371(5):424–433.
- Scher HI, Solo K, Valant J, Todd MB, Mehra M. Prevalence of prostate cancer clinical states and mortality in the United States: estimates using a dynamic progression model. *PLoS One*. 2015;10(10):e0139440.

### **OncoTargets and Therapy**

### Publish your work in this journal

OncoTargets and Therapy is an international, peer-reviewed, open access journal focusing on the pathological basis of all cancers, potential targets for therapy and treatment protocols employed to improve the management of cancer patients. The journal also focuses on the impact of management programs and new therapeutic agents and protocols on

Submit your manuscript here: http://www.dovepress.com/oncotargets-and-therapy-journal

patient perspectives such as quality of life, adherence and satisfaction.

The manuscript management system is completely online and includes

a very quick and fair peer-review system, which is all easy to use. Visit

http://www.dovepress.com/testimonials.php to read real quotes from

published authors.