

Cartoon Editorial



Necessary or Sufficient Condition for Gastroscopy

Min Suk Chung 🕞

Department of Anatomy, Ajou University School of Medicine, Suwon, Korea

► See the article "Common Locations of Gastric Cancer: Review of Research from the Endoscopic Submucosal Dissection Era" in volume 34, number 35, e231.

OPEN ACCESS

Received: Aug 22, 2019 **Accepted:** Aug 29, 2019

Address for Correspondence:

Min Suk Chung, MD, PhD

Department of Anatomy, Ajou University School of Medicine, 164 World Cup-ro, Yeongtong-gu, Suwon 16499, Republic of Korea.

E-mail: dissect@ajou.ac.kr

© 2019 The Korean Academy of Medical

This is an Open Access article distributed under the terms of the Creative Commons Attribution Non-Commercial License (https://creativecommons.org/licenses/by-nc/4.0/) which permits unrestricted non-commercial use, distribution, and reproduction in any medium, provided the original work is properly cited.

ORCID iDs

Min Suk Chung 🝺

https://orcid.org/0000-0002-0527-9763

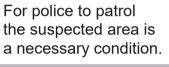
Disclosure

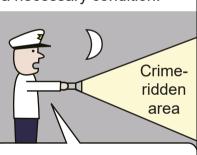
The author has no potential conflicts of interest to disclose.



MS Chung (anatomy.co.kr)

Necessary or sufficient condition for gastroscopy



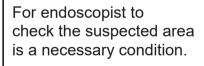


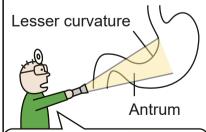
This area needs intensive surveillance.

To patrol all the spots is a sufficient condition.



A systematic screening protocol to map the entire city is prepared.





This area needs intensive surveillance.

To check all 24 spots of stomach is a sufficient condition.

Thorough gastroscopy



A systematic screening protocol to map the entire stomach is prepared.