

Since January 2020 Elsevier has created a COVID-19 resource centre with free information in English and Mandarin on the novel coronavirus COVID-19. The COVID-19 resource centre is hosted on Elsevier Connect, the company's public news and information website.

Elsevier hereby grants permission to make all its COVID-19-related research that is available on the COVID-19 resource centre - including this research content - immediately available in PubMed Central and other publicly funded repositories, such as the WHO COVID database with rights for unrestricted research re-use and analyses in any form or by any means with acknowledgement of the original source. These permissions are granted for free by Elsevier for as long as the COVID-19 resource centre remains active. Contents lists available at ScienceDirect





Journal of Ethnopharmacology

journal homepage: www.elsevier.com/locate/jethpharm

Potential anti-influenza effective plants used in Turkish folk medicine: A review

Seyid Ahmet Sargin

Alanya Alaaddin Keykubat University, Faculty of Education, 07400, Alanya, Antalya, Turkey

ARTICLE INFO	A B S T R A C T
Keywords: Anti-influenza Antiviral Antimalarial COVID-19 Traditional treatment Turkey	<i>Ethnopharmacological relevance:</i> Due to the outbreaks such as SARS, bird flu and swine flu, which we frequently encounter in our century, we need fast solutions with no side effects today more than ever. Due to having vas ethnomedical experience and the richest flora (34% endemic) of Europe and the Middle East, Turkey has a higl potential for research on this topic. Plants that locals have been using for centuries for the prevention and treatment of influenza can offer effective alternatives to combat this problem. In this context, 224 herbal tax belonging to 45 families were identified among the selected 81 studies conducted in the seven regions of Turkey However, only 35 (15.6%) of them were found to be subjected to worldwide <i>in vitro</i> and <i>in vivo</i> research con ducted on anti-influenza activity. Quercetin and chlorogenic acid, the effectiveness of which has been prover many times in this context, have been recorded as the most common (7.1%) active ingredients among the othe 56 active substances identified. <i>Aim of the study:</i> This study has been carried out to reveal the inventory of plant species that have been used in flut reatment for centuries in Turkish folk medicine, which could be used in the treatment of flu or flu-like pan demics, such as COVID 19, that humanity has been suffering with, and also compare them with experimenta studies in the literature. <i>Materials and methods:</i> The investigation was conducted in two stages on the subject above by using electronid databases, such as Web of Science, Scopus, ScienceDirect, ProQuest, Medline, Cochrane Library, EBSCO, High Wire Press, PubMed and Google Scholar. The results of both scans are presented in separate tables, together with
	their regional comparative analysis. <i>Results</i> : Data obtained on taxa are presented in a table, including anti-influenza mechanism of actions and the active substances. <i>Rosa canina</i> (58.7%) and <i>Mentha x piperita</i> (22.2%) were identified as the most common plant used in Turkey. Also, <i>Sambucus nigra</i> (11.6%), <i>Olea europaea</i> (9.3%), <i>Eucalyptus spp., Melissa officinalis, and Origanum vulgare</i> (7.0%) emerged as the most investigated taxa. <i>Conclusion:</i> This is the first nationwide ethnomedical screening work conducted on flu treatment with plants in Turkey. Thirty-nine plants have been confirmed in the recent experimental anti-influenza research, which strongly shows that these plants are a rich pharmacological source. Also, with 189 (84.4%) taxa, detections that have not been investigated yet, they are an essential resource for both national and international pharmacological researchers in terms of new natural medicine searches. Considering that the production of antimalaria drugs and their successful use against COVID-19 has begun, this correlation was actually a positive and remarkable piece of data, since there are 15 plants, including <i>Centaurea drabifolia</i> subsp. <i>Phlocosa</i> (an endemit taxon), that were found to be used in the treatment of both flu and malaria.

1. Introduction

Plants have always been the primary choice for preventing and treating various diseases faced by human beings, and contain specific or broad-spectrum active compounds for almost any type of disease (Alaoui-Jamali, 2010). People living in Turkey have also benefited from

plants in the prevention and treatment of various diseases for centuries. People living in rural areas still have an especially rich medicinal plant repertoire (Ertuğ, 2004). Although herbal cures such as rosehip tea, peppermint-lemon tea and garlic-lemon tea, which are used to prevent and treat flu outbreaks, are well known by the local people, the vast majority of them and their anti-influenza effects have not yet been

E-mail address: sasargin@gmail.com.

https://doi.org/10.1016/j.jep.2020.113319

Received 20 May 2020; Received in revised form 18 August 2020; Accepted 22 August 2020 Available online 31 August 2020 0378-8741/© 2020 Elsevier B.V. All rights reserved. adequately investigated *in vitro* by the related industries (Bekut et al., 2018).

In virus classification, influenza viruses are RNA viruses that comprise 4 of the 7 genera of the family Orthomyxoviridae (Kawaoka, 2006), while Human Rhinoviruses (HRVs) are within the genus Enterovirus and the family Picornaviridae (Jacobs et al., 2013). Nevertheless, the flu caused by influenza viruses and the common cold caused by Human Rhinovirus are very similar, although both are types of respiratory virus in terms of disease symptoms (CDC, 2019). In general, it is the most common cause of respiratory viral disease in spring, summer and autumn, while the flu virus is dominant in winter. On the other hand, flu or flu-like viruses are highly contagious and cause serious complications and outbreaks that erupt with a different genetic code each year and even life-threatening pandemics (Jacobs et al., 2013). Nowadays, COVID-19 is one of the most striking examples of a flu-like virus. Due to its fast transmission through direct contact with infected people and contaminated substances or droplets, thousands of patients are dying every day with a fever, cough, and shortness of breath, and, currently, there is no definitive treatment or vaccine, except for some available malaria medicines (Basiri, 2020). There is an urgent need to identify new naturally occurring antiviral molecules, as resistance to anti-influenza drugs appears to be prevalent to an alarming extent (Haidari et al., 2009). Herbal remedies have been used for centuries to treat flu symptoms, and essential oils derived from them have been prescribed as complementary and alternative treatments against influenza (Setzer, 2016). Therefore, to contribute to the treatment of influenza disease and bearing in mind their greater importance, we focused on plants whose successful anti-influenza effects have been tried and trusted by Turkish people for centuries.

Essentially, some antiviral medicines, such as Oseltamivir and Zanamivir, are available for treatment; however, the emergence of drugresistant strains as a new type of virus is a serious concern (Watanabe and Kawaoka, 2015). In addition, vaccines are only around 50% effective in the elderly, where the highest mortality rates occur (Wang et al., 2006; Rajasekaran et al., 2013), and side effects, such as nausea, vomiting, neuropsychiatric events, abdominal pain, diarrhoea, sinusitis, headache and dizziness, are very common (Grienke et al., 2009). For this reason, natural active ingredients or traditional applications with proven effectiveness are accepted more in the world (Rajasekaran et al., 2013).

Empirical information and bio experiments based on the ethnomedical benefits of plants show that they have the potential to identify new antivirals that can be used against influenza. In particular, the results of research on plant-based antiviral activity and active ingredients against influenza viruses using purified plant chemicals are promising (Grienke et al., 2012). Some of them include determination of the antiviral and cytotoxic effect of quercetin 3-glucoside (Q3G) from *Dianthus superbus* on influenza virus infection and replication by Nile et al. (2020), revealing the neuraminidase inhibitory effect (on the Influenza Virus replication) of agathisflavone derived from the *Anacardium occidentale* by De Freitas et al. (2020), and discovering the inhibitory effect of pomegranate (*Punica granatum* L.) peel extract polymerase activity, RNA replication, and protein expression of the influenza virus by Moradi et al. (2020).

As Velavan and Meyer (2020) stated, the emergence of the COVID-19 flu-like pandemic with high epidemic and mortality rates in early 2020 shows that there is an urgent need for new, effective and various measures against this viral disease. Turkey has the potential for serious research on this topic due to having a very rich (34% of endemic) flora and folkloric experience in plant utilization that has existed for centuries (Güner et al., 2012). Notwithstanding, local research to date, such as detecting *Galanthus elwesii* and *Rheum ribes* had a strong antiviral effect against Herpes simplex virus and Sindbis virus among 16 plant influences (Hudson et al., 2000), and investigating the antiviral and cytotoxic effects of the *Salvia* species (Özçelik et al., 2011) have generally remained at the antiviral level.

In this study, the total list of plant taxa used in Turkish folk medicine against diseases caused by influenza viruses is presented for the first time. It also reveals which of these plants are researched worldwide for anti-influenza activity, along with their active compounds. Taxa that do not have a research record are an important resource for new drug researchers.

2. Materials and methods

2.1. Data collection

This research was conducted in two stages. While, in the first stage, a list of herbs that are used for the treatment of flu in Turkish folk medicine is presented, in the second stage, it was investigated whether there are experimental studies of "anti-influenza" effects of the plants from this list in the world literature. Among these studies those with active compound determination were especially preferred. Various electronic databases, such as Web of Science, Scopus, ScienceDirect, ProQuest, Medline, Cochrane Library, EBSCO, HighWire Press, PubMed and Google Scholar, have been scanned for both studies. In the interest of the plant inventory survey, the national studies conducted in all regions (Fig. 1) of Turkey were taken into account. Moreover, to achieve detailed coverage, the database of the Higher Education Council of Turkey National Thesis Center was also included in the research literature. The results of both scans are presented in Tables 3 and 4.

Only English and Turkish words were used in the search engines. If they exist, their English translations were reviewed for the studies conducted in different languages, such as Chinese, Korean and French. In this context, approximately 700 articles conducted between January 1977 and February 2020 throughout Turkey were excluded since they did not meet the inclusion criteria and a consensus has been provided among the 81 works on the determination of medicinal plants used by local people for centuries. The list of selected plants from these studies is presented in Table 1.

2.2. Data selection

The studies determined to be within the scope of plant screening were reviewed, compared and carefully selected according to the following criteria. Accordingly, a study should:

- be carried out in an area within the borders of Turkey.
- performed on ethnobotanical or ethnopharmacological concept layout.
- include scientific names and local names of the plants used.

In addition, the criterion for choosing the book sources was either the writer having an academic title or the work having been cited. If neither of these were in case, the work was not taken into consideration.

The screening of the resulting plants in the world literature was carried out considering the following criteria. Accordingly, a study should be:

- an experimental (in vitro or in vivo) study, not a review.
- included the scientific name of the plant in its title. In case of writing only the English name of the plant, it is obligatory to include the scientific name in the text.
- carried out under the headings of "anti-flu, anti-influenza or antiviral activities against influenza".

If it contains the active compound(s), it becomes preferable and the mechanism of action is recorded.

2.3. Data arrangement

Table 1 contains the scientific names of plants, their families, local

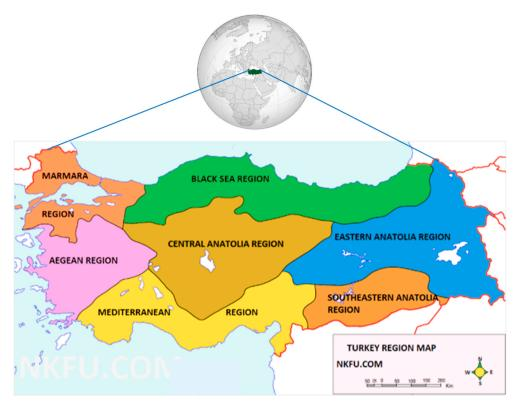


Fig. 1. Regional map of Turkey.

names, English common names, parts used, forms used, and references. The validation of the scientific names of the specified plant taxa was provided by the book Turkey Plant List (Vascular Plants) (Güner et al., 2012), the International Plant Names Index (IPNI: http://www.ipni.org) and the Plant List (http://www.theplantlist.org). English common names of the taxa are placed in the table using the following databases or search engines: EPPO Global Database (https://gd.eppo.int), Plants Database (http://garden.org/plants), USDA PLANTS (https://plants.sc. egov.usda.gov/java), Encyclopedia of Life (https://eol.org), Lebanon Flora (http://www.lebanon-flora.org), Springer Link (https://link.sp ringer.com/article), Flora of Israel Online (http://flora.org.il), Altervista Flora Italiana (http://luirig.altervista.org/flora), and Plants of the World online (http://www.plantsoftheworldonline.org). Taxa for which common English names could not be found have been noted as endemic to Turkey, or containing Irano-Turanian elements.

Finally, the plants were arranged in alphabetical order according to family names. In order to prove the scientific validity of the ethnobotanical data obtained, the research data of the experimental studies regarding the taxa in the list, as found in the world literature, are shown in a separate table (Table 4). In this table, the mechanism of action, active compounds and used parts are also included, in addition to the researched taxa and their references. Great care has been taken to ensure that the findings obtained in these screening studies belong to experimental studies (*in vitro* or *in vivo*), not a review.

2.4. Comparative analysis

After obtaining the total list of plants with anti-influenza potential in Turkish folk medicine, a comparison was made to determine the similarity percentages in similar studies conducted in neighboring and nearby countries (Table 2). To avoid distraction from the subject integrity, not all studies in those countries were included in our comparison. Therefore, only the study with the richest content and the highest percentage of similarity from each country was included in the comparison list. Studies with a similarity percentage >10% were eliminated in the primary elections.

3. Results and discussion

The demand for new antimicrobial agents, especially antivirals, is constantly increasing. This demand arises from the lack of antiviral agents in the market and the emergence of resistant mutants to existing drugs (Vijayan et al., 2004). Throughout our existence, human beings have always been in search of healing from plants in the fight against winter diseases, but clinical studies have to this point been limited. Although the following work is relatively new in Turkey, they are promising for future study: Duman et al. (2018) elicited in vitro antiviral activity of Ribes uva-crispa L and Ribes multiflorum Kit ex Schult, which are naturally grown in Turkey, use the methanol and aqueous extracts of the leaves and fruits; Dogan et al. (2020) revealed anti-RSV effects of *Ribes uva-crispa* juicy fruit and leaf methanol extracts against the respiratory syncytial virus (RSV) (the cause of a worldwide viral infection), and emphasized their advantages to synthetic drugs; finally, Adem et al, (2020) found that natural polyphenols, such as hesperidin, routine, diosmin and apiin were more effective than nelfinavir in treating COVID-19. The plants (Table 3), which have been used by locals in Turkey for centuries for the prevention and treatment of influenza and its adverse effects - from colds to sudden deaths from respiratory failure need to be investigated in this way. Today, much more research is needed, as outbreaks such as SARS, avian influenza, swine influenza and COVID-19 threaten the existence of human beings every year.

3.1. Regional analysis

Distribution of 81 studies by region was performed as follows: 13 in the Mediterranean (16.0%), 11 in Eastern Anatolia (13.6%), 10 in the Marmara and Aegean region (12.3%), 8 in the Black Sea (12%), 7 in Central and Southeastern Anatolia (11.1%), and 15 general studies across all regions (18.5%). The regional distribution of 921 total citations received was as follows: Mediterranean: 150 (16.3%), Eastern

Eighty one carefully selected works from ethnomedicinal studies conducted in Turkey.

Selected Studies	Cited	Citation	Region
	Taxa	%	
Şenkardeş (2014)	39	17.4	Central Anatolia
Tuzlacı (2006)	34	15.2	All Regions
Baytop (1999)	33	14.7	All Regions
Ertuğ et al. (2004),	29	12.9	Aegean
Özhatay et al. (2009)	26	11.6	Marmara
Sargin (2015)	25	11.2	Mediterranean
Olgun (2019)	23	10.3	Eastern Anatolia
Polat et al. (2013)	23	10.3	Eastern Anatolia
Gökçe (2014)	22	9.8	All Regions
Kılıç (2019)	22	9.8	Southeastern
			Anatolia
Genç (2010)	21	9.4	All Regions
Köse (2019)	20	8.9	Black sea
Arituluk (2010)	19	8.5	Mediterranean
Sargin et al. (2015a)	19	8.5	Aegean
Cakilcioglu et al. (2011)	18	8.0	Eastern Anatolia
Demirci-Kayıran (2019)	18	8.0	Mediterranean
İşler (2017)	17	7.6	All Regions
Polat (2019)	17	7.6	Eastern Anatolia
Gürbüz et al. (2019)	16	7.1	Black sea
Kalafatçılar and Kalafatçılar (2010)	16	7.1	All Regions
			0
Bulut and Tuzlacı (2015)	15	6.7	Marmara
Bulut et al. (2019)	15	6.7	Southeastern
			Anatolia
Güneş (2017)	15	6.7	Marmara
Günbatan et al. (2016)	14	6.3	Central Anatolia
Çiçek (2019)	13	5.8	Southeastern
ÇIÇCK (2019)	15	5.0	
			Anatolia
Karaköse and Karaköse (2017)	13	5.8	Black sea
Ozturk et al. (2017) a	13	5.8	Southeastern
			Anatolia
Sargin and Büyükcengiz (2019)	13	5.8	Mediterranean
Tuzlacı and Doğan (2010)	13	5.8	Eastern Anatolia
Tuzlaci and Erol (1999)	13	5.8	Mediterranean
Ertuğ (2004)	11	4.9	
			Aegean
Güneş and Ozhatay (2011)	11	4.9	Eastern Anatolia
Kılıç (2016)	11	4.9	Eastern Anatolia
Kilic and Bagci (2013)	11	4.9	Eastern Anatolia
Guzel and Guzelsemme (2018)	10	4.5	Mediterranean
Ozturk et al. (2017b)	10	4.5	Mediterranean
Saraç (2005)	10	4.5	All Regions
Tetik et al. (2013)	10	4.5	Eastern Anatolia
Yeşilyurt et al. (2017b)	10	4.5	Marmara
Akgül et al. (2016)	9	4.0	Central Anatolia
Bulut et al. (2017a)	9	4.0	Aegean
Cansaran and Kaya (2010)	9	4.0	Black sea
Güner and Selvi (2016)	9	4.0	Marmara
Nacakcı and Dutkuner (2015)	9	4.0	Mediterranean
Özçelik et al. (2016)	9	4.0	Mediterranean
Akan and Bakır-Sade (2015)	8	3.6	Southeastern
			Anatolia
AkBulut et al. (2019)	8	3.6	Aegean
Kurt and Karaoğul (2018)	8	3.6	Black sea
Paksoy et al. (2016)	8	3.6	Central Anatolia
Sargin et al. (2013)	8	3.6	Aegean
Yılmaz (2019)	8	3.6	Aegean
Demirci and Özhatay (2012)	7	3.1	Southeastern
Demirci and Oznatay (2012)	/	5.1	
	_		Anatolia
Kaval et al. (2014)	7	3.1	Eastern Anatolia
Kocabaş and Gedik (2016)	7	3.1	Mediterranean
Maranki and Maranki (2016)	7	3.1	All Regions
Tuzlacı and Eryaşar-Aymaz	7	3.1	Marmara
(2001)			
Ugulu et al. (2009)	7	3.1	Aegean
Tanker et al. (1998)	7	3.1	All Regions
Dalar et al. (2018)	6	2.7	Eastern Anatolia
Güneş et al. (2018)	6	2.7	Mediterranean
Kocabas et al. (2017)	6	2.7	Mediterranean
Bağcı et al. (2016)	5	2.2	Central Anatolia
Bulut and Tuzlaci (2013)	5	2.2	Aegean
Bulut et al. (2017b)	5	2.2	Aegean
Koçyiğit and Özhatay (2006)	5	2.2	Marmara
Rogrifit and Oznatay (2000)	5	4.4	man man d

Table 1 (continued)

Selected Studies	Cited Taxa	Citation %	Region
Özer et al. (2005)	5	2.2	All Regions
Sargin et al. (2015b)	5	2.2	Mediterranean
Uzun and Kaya (2016)	5	2.2	Central Anatolia
Akgul et al. (2018)	4	1.8	Southeastern Anatolia
Bulut (2016)	4	1.8	Marmara
Ergül-Bozkurt and Terzioğlu (2017)	4	1.8	Black sea
Tuzlacı and Tolon (2000)	4	1.8	Marmara
Yeşilada (2012)	4	1.8	All Regions
Yeşilyurt et al. (2017a)	4	1.8	Black sea
Kartal and Güneş (2017)	3	1.3	Marmara
Bozyel and Merdamert-Bozyel (2020)	2	0.9	All Regions
Ekşi et al. (2020)	2	0.9	All Regions
Han and Bulut (2015)	2	0.9	Central Anatolia
Karamanoğlu (1977)	2	0.9	All Regions
Saraçoğlu (2014)	2	0.9	All Regions
Sağıroğlu et al. (2013)	1	0.4	Black sea

Anatolia: 141 (15.3%), Aegean: 109 (11.8%), Marmara: 98 (10.6%), Central and Southeastern Anatolia: 82 (8.9%), Black Sea: 75 (8.1%), and general studies covering all regions: 184 (20.0%). The reason why the studies conducted in the Mediterranean and Eastern Anatolia regions were highly cited may be due to the fact that there are more plant options, which is the result of having a higher rate of biodiversity and endemism in these regions (Güner et al., 2012) compared to others, that the locals can use in the treatment of influenza. In addition, the topographic structure of the region, and the fact that the region is isolated from city centers in winter conditions (Doğanay and Orhan, 2016) may have been a factor for the people living in these rural areas to choose mostly natural treatment methods.

3.2. Data analysis of ethnomedicinal plants used in flu treatment in Turkey

It has been determined that 224 plants, selected from 81 studies composing of 57 articles, 13 books, seven theses, three chapters and one congress report in total, belonging to 43 families. These plant taxa most commonly belong to the Lamiaceae (88 taxa, 39.3%), Compositae (32 taxa, 14.3%), Rosaceae (21 taxa, 9.4%), Malvaceae (13 taxa, 5.8%), and other families (70 taxa, 31.3%). The most preferred outcome of the Lamiaceae family may be due to the Turkish people's preference for flu treatment, as it is the family that contains the highest dosage of essential oils (Askun et al., 2012). The second family, Compositae, is known as Turkey's most common family (Güner et al., 2012). Infusions prepared from taxa with capitula flower structures such as its representative Chamomile are widely used by local people. Therefore, this was an expected result.

According to studies conducted in different regions of Turkey (Fig. 1), the most common genera are Sideritis (16 taxa, 7.1%), Salvia (12 taxa, 5.4%), Thymus (12 taxa, 5.4%), and Origanum (10 taxa, 4.5%). This finding may indicate that these genus members are more effective in anti-influenza treatment than other genera. In addition, they are the most favored medicinal tea for the locals of Turkey, and even without natural nationwide distribution, it is possible to find these products in almost every public market, herbal and spice shop (Ertuğ, 2004; Dogan, 2012). Some species, such as thyme (Thymus spp.), melissa (Melissa officinalis), lavender (Lavandula angustifolia), cassidony (Lavandula stoechas) and sage (Salvia officinalis), are today being grown in home gardens, balconies or on small farms by rural people for folk medicine use, or for trade and household income (Güneş, 2017; Ekşi et al., 2020). like thyme, melissa, lavender, and sage, Among the identified plants, 145 were wild (64.7%), 49 were wild and cultivated (21.9%), 27 were endemic (12.1%) and 3 (Allium cepa, Allium sativa and Malus domestica)

Similarity percentages of neighboring studies (sorted by descending order according to the similarity index).

Countries	Regions	Total taxa used for influenza	Similar Taxa #	Similarity %	References
Iraq	Sulaymaniyah (Northern)	20	15	75.0	Ahmed (2016)
Bosnia and Herzegovina	Javor Mountain	15	11	73.3	Savić et al. (2019)
Cyprus	All	26	19	73.1	Karousou and Deirmentzoglou (2011)
Bulgaria	All	18	13	72.2	Kozuharova et al. (2013)
Romania	Dobruja (South-Eastern)	24	17	70.8	Pieroni et al. (2014)
Kosovo	Southern	20	14	70.0	Mustafa et al. (2015)
Croatia	Knin	18	12	66.7	Varga et al. (2019)
Georgia	Caucasus	20	13	65.0	Bussmann et al. (2016)
Syria	Aleppo	14	9	64.3	Alachkar et al. (2011)
Iran	Sirjan in Kerman	14	9	64.3	Nasab and Khosravi (2014)
Albania	Alps	30	18	60.0	Mustafa et al. (2012)
Greece	Thessaloniki (Northern)	74	44	59.5	Hanlidou et al. (2004)
Serbia	South-eastern	36	20	55.6	Jarić et al. (2015)
Macedonia	Sharr Mountains	20	9	45.0	Rexhepi et al. (2013)
Jordan	Northern Badia	14	6	42.9	Alzweiri et al. (2011)
Israel	All	21	8	38.1	Lev and Amar (2000)
Montenegro	Prokletije Mountains	22	7	31.8	Menković et al (2011)

were cultivated (1.3%). These parameters are shown in a column in Table 3; wild taxa as "W", cultivated "C", cultivated & wild "CW" and endemic "E". Most of the plant pieces used are aerial parts (41.1%), flowers/flowering branches/petals (30.8%), leaves (25.0%), fruits (17.4%), seeds/cones (8.5%), roots/bulbs/tubers (6.7%), and other parts (stems, buds, barks, whole parts, resins, tars, cupula, bracts, fruit stalks, essential oils and fixed oils) (14.3%). Those parts were mostly used as infusions (78.6%), decoction/boiling (19.2%), raw eating/swallowing/salad (12.9%), molasses/jam/syrup/juice (7.6%), lotion/drop/cataplasm/vapor compression (6.3%) and other consumption types (roasting, mouthwash, tincture, mixture and pastes) (5.4%) and powdered for spice use (3.1%). The taxa having with the most usage types are Citrus spp (7 types, 3.1%), Rosa canina and Rubus sanctus (5 types, 2.2%) and Vitis vinifera (4 types, 1.8%), while the taxa with the maximum number of consumption parts belong to Rosa canina and Tilia tomentosa (6 parts, 2.7%), and Juniperus oxycedrus (5 parts, 2.2%). Additionally, Rosa canina (with 5 different types of use and 6 different parts) have appeared as the most efficient plants in terms of the total of both part and usage type (Table 3).

3.3. Comparative evaluation of the data with studies of nearby countries

16 taxa, such as *Rosa canina* (with 46 references and 56.8%) and *Mentha x piperita* (with 17 references and 21.0%) (Fig. 2, red color), have been identified as the most frequently cited plants. The reason why these herbs are highly cited may be a reflection of their stronger protective and therapeutic effects against flu; this may be the result of the experience gained in Turkish folk medicine for centuries. We would obviously see this when comparing similar studies between 17 geographically close countries (Fig. 2, blue color). The emergence of the data presented in Table 2 in a similar manner as in Fig. 2 confirms the superior efficacy of these plants, with 76.7% similarity.

As a matter of fact, similar results were obtained from studies conducted in 17 neighboring countries, comparing with the taxon list presented in the study, including especially *Rosa canina* (11 countries with 64.7%), *Sambucus nigra* (8 countrIes with 47.1%) and *Mentha x piperita* (6 countries with 35.3%). While the similarity was seen mostly in Iraq (75.0%), Bosnia and Herzegovina (73.3%), and Cyprus (73.1%), the least similarity was seen in Montenegro (31.8%) and Israel (38.1%). This may due to the fact that, besides the resemblance of landforms, climate and vegetation, we lived together with the cultures of those countries during the Ottoman period for about 500 years. The reason for the low similarity in Israel and Montenegro may be due to the geographical distance as well as the difference of social-cultural habits, religious rituals, topography and flora (Table 2). It was not very surprising that *Matricaria chamomilla* emerged as the plant used most in influenza treatment in 12 countries (70.6%) since the spreading area of this plant is very wide and it is very easy for the public to access and use (Fig. 2).

3.4. Comparative analysis with studies in the global literature

Experimental research studies carried out in the world in terms of anti-influenza activities have been determined only for 35 out of 224 taxa (15.6%). Still, among these studies, the active substances were detected for only 18 taxa (8.0%); for the remaining 17 taxa (7.6%), it was observed that they had not been specified (Table 4). In Table 4, only "the parts used in research" were given as an idea for these taxa for which active gradients had been "not specified". It is noteworthy that no investigation has been conducted for 189 (84.4%) taxa yet (they are highlighted in bold in Table 3). Among these 35 taxa, the most common active chemicals are quercetin and chlorogenic acid (7.1%), mentofin (5.4%) and 1,8-cineole (3.6%). The most preferred mechanisms in research are inhibition of viral replication by inhibiting viral nucleoprotein synthesis or polymerase and neuraminidase activity (40.4% out of the 47 mechanisms in total), blocking the receptor site of the viruses by inhibition of neuraminidase, reducing the hemagglutination, or blocking hemadsorption (31.9%), inhibition of the virus-induced cytopathic effect by blocking hemadsorption (21.3%), and stimulating and boosting of the immunity (6.4%). The reason that the six taxa at the end of the list are shown as a line separated from the alphabetical sequence is that there was no significant result for virus inactivation in the experimental studies conducted for them (Table 4).

According to screening results found in the global literature, the most preferred plants in experimental anti-influenza studies are Sambucus nigra (14.3%, out of 35 taxa), Olea europaea (11.4%), followed by Eucalyptus camaldulensis, E. globules, Melissa officinalis and Origanum vulgare (8.6%). The reason for this may be that these plants are easily accessible in nature or from the virtual market environment, and can be obtained for less money. Additionally, eucalyptus trees in Turkey are also known as "malaria trees", as the infusion prepared from its leaves is used against malaria in traditional medicine (Baytop, 1999; Ertuğ, 2004). Although its effectiveness against COVID-19 has not been fully proven by clinical trials, the widespread use and mass production of chloroquine and similar malaria drugs are permitted in many countries, and positive results continue to be achieved (Millán-Oñate et al., 2020; Touret and de Lamballerie, 2020). This correlation of data has been positive and unexpected because there are fourteen more plants, including Centaurea drabifolia subsp floccosa (an endemic taxon), which have been detected in this study to be used in the treatment of malaria. These fifteen plants are presented in Table 3 by adding the "*" sign to the end of their scientific names.

The percentage of compatibility of the plant parts belonging to these

olicit sumitace signal L handbaseesewill be were form perspone der perspone der 	Families	Sc. names	W/ C/E	English names	Parts	Preparations	References
Mediancese Sumbacos nigra L. W. Elderberry, European ander Frais Lowes, Flower, Frais Infanion Obanay et al. (2009), Upilo et al. (2009), Verailes de (2000), Verailes de (2000), Verailes de (2000), Verailes de (2000), Verailes de (2000), Verailes de (2000), Selande et al. (2009), Quint et al. (2007), Outret et al. (2007), Galicia et al. (2007), Contra et al. (2007), Galicia et	Adoxaceae	Sambucus ebulus L.	W	-	Aerial parts	Decoction	Baytop (1999), Tuzlacı and Tolon (2000), Gürbüz et al. (2019)
NameraliancesAmeranikar corderiousN Reduce jagenceLeavesInfusionAntician antician (2010, Nate et al. (2013), Sagence (2013), Sagence (2013), Sagence (2014), Sagence	Adoxaceae	Sambucus nigra L.	W	Elderberry,		Infusion	Özhatay et al. (2009), Ugulu et al. (2009), Kalafatçılar and Kalafatçılar (2010), Yeşilada (2012), Karaköse and Karaköse
InstantinuccesChenopodium album, LWLamb's quartersArtial partsDecoctionBeyon(1999), Scalande (2014), Kair (2014)InamyllidecesAlbun cep LCOuion, Julio ouionBulb, LarvesEaten raw, fooling, JulieCaten ra	Amaranthaceae	Amaranthus retroflexus L.	W		Leaves	Infusion	Arıtuluk (2010), Polat et al. (2013), Sargi et al. (2013), Yeşilyurt et al. (2017b),
with some honey with some honey (2013), GALC (2014), Simroght (2014), Gubbanet at (2014), Marcald (2015), Galax (2019), Galax (Amaranthaceae	Chenopodium album L.	W	Lamb's quarters	Aerial parts	Decoction	Baytop (1999), Şenkardeş (2014), Kılıç
ImarylikiaceaAlliam sairwam LCGarite, conton, shallot, teck, chir, bEveres, Bubb, shallot, teck, chir, bEner raw or a babiegond; bubb, lemon and vinegar bubb, lemon and vinegar 	Amaryllidaceae	Allium cepa L.	С		Bulbs, Leaves		(2013), Gökçe (2014), Saraçoğlu (2014), Günbatan et al. (2016), Maranki and Maranki (2016), Paksoy et al. (2016), Uzun and Kaya (2016), Köse (2019), Ekşi
AnacardiacceeRue coriaria LCWTamer's sumach, Scillan sumaLeaves, FruitsInfusion, SpiceTuzbes and Revol (1999), Tuzbes and Biscillan sumaupiacceePrangos flatzhinara Boiss, SupiacceeCumitum cymitum L UpiacceCWCumitumSeedsSpiceBaytop (1999), fusice et al. (2016), Ugul et al. (2016), Ugul et al. (2016), Ugul et al. (2016), Ugul et al. (2016), Ugul 	amaryllidaceae	Allium sativum L.	С	shallot, leek, chive,		a tincture prepared with the bulbs, lemon and vinegar is	Tuzlacı (2006), Sargin et al. (2013), Gökç (2014), Şenkardeş (2014), Köse (2019),
pipaceeCurninum cyminum L. pipaceeCWCurnin Anise, anisecdSeedsSpiceBayrop (1999), Gineg et al. (2018), et al. (2016), Ugui et al. (2009)pipaceePrangos placychlaena Boiss.ENo English nameLeavesInfusion after powderingTuzlec and Doga (2010), Olgun (201 et al. (2009)sparague acutifolius L. 	Anacardiaceae	Rhus coriaria L.	CW		Leaves, Fruits		Tuzlacı and Erol (1999), Tuzlacı and Eryaşar-Aymaz (2001), Akgül et al. (2016
pinacea Boiss. suparagues acutifolius L. erberdiaceaF.No English name 						•	Genç (2010), Akgül et al. (2016), Ugulu
sparagaceae Agaragus acuifolius L. CW Wild asparagus Aerial parts Infusion Denirei and Oxhavy (2012), Polat et 21 (2013), Sorgin et al. (2013), Sorgin et al. (2013), Sorgin et al. (2014), Sorgin et al. (2015), Denirei-Kayran (2019), Polat (2019) trassicaceae Erysinum × cheiri (L.) CW Poperidge Roots, Stems Decoction Eaten raw, Salad trassicaceae Erysinum × cheiri (L.) CW Wallforver Flowers Infusion Baytop (1999), Sargit et al. (2013) trassicaceae Lepidium sativum L CW Garden cress Aerial parts Infusion Baytop (1999), Sargit et al. (2013) trassicaceae Raphanus raphanistrum subsp. sativus (L.) CW Radish Tubers Eaten after mixing with some honey Sargin et al. (2013), Gihatet et al. (2013), Colume et al. (2014), Bulut end Tuzlae (2015) actaceae Opunia ficus-indica (L.) CW Perickiy pear, cactus Stems, Fruits Cataplasm Baytop (1999), Sargit et al. (2013), Gihate (2017) apardeficiaceae Routia orientalis L. W Oriental widow Flowers Infusion Semiarde (2014), Cultor, et al. (2013), Gihate (2019), Olgur (2019) aparteficiaceae Achillea orientalis L. W Oriental widow Flowers Infusion Semiarde (2014), Kulic (2019), Cultor, et al. (2013), Cultor, et al. (2013), Cultor, et al. (2015), Cultor, et al. (2015)	piaceae		Е	No English name	Leaves	Infusion after powdering	Tuzlacı and Doğan (2010), Olgun (2019)
erberidaceae Berberis crataegina D.C. [*] W Pipperidge Roots, Stems Decortion Sear, et al. (1992), Antubak (2010) rassicaceae Eruca vesicaria (L.) Cav. W Rocket, garden Leaves Eaten raw, Salad Akan and Bakr-Sade (2015), Demiric-Raynan (2019) rassicaceae Erysimum × cheiri (L.) CW W Willflower Flowers Infusion Baytop (1999), Sargin et al. (2013) Crantz rassicaceae Raphanus raphanistrum L W Radish Tubers Some honey (2016), Gineg (2017) rassicaceae Raphanus raphanistrum C. W Radish Tubers Some honey (2016), Gineg (2017) Domain actaceae Opuntia ficus-indica (L.) CW Prickly pear, cactus Stems, Fruits Decotion Polat et al. (2013), Ginbatan et al. Some honey (2016) annabaceae Cettis tournefortii Lam. CW Oriental hackberry Fruits Decotion Polat et al. (2013), Ginbatan et al. (2019) aprifoliaceae Knautia orientalis L W Oriental hackberry Fruits Decotion Polat et al. (2013), Polat (2019), Olgu (2019) aprifoliaceae Knautia orientalis L W Oriental widow Flowers Infusion after drying Gineg and Orhatry (2011), Gineg (2017) monposite Achillea arabica Kotsby W Arabian milfoll Flowering Infusion Achillea arabica Kotsby W Arabian milfoll Fruits Eaten after howers Honey Senkardeg (2014), Uturk et al. (2017), Mana (2019), Mana (2019), Mana (2019), Mana (2019), Mana (2019) monposite Achillea arabica Kotsby W Arabian milfoll Fruits Eaten raw, Infusion Tuzkaci and Erol (1999), Kult (2016) monposite Achillea arabica Kotsby W Arabian milfoll Fruits Eaten raw, Infusion Bulut et al. (2017), Mana (2019) monposite Achillea rabica Kotsby W Arabian milfoll Fruits Eaten raw, Infusion Bulut et al. (2017), Mana (2019) manches Flowers Infusion Bulut et al. (2017), Mana (2019) monposite Achillea rabica Kotsby W Arabian milfoll Flowering Infusion Bulut et al. (2017), Mana (2019) monposite Achillea arabica Kotsby W Arabian milfoll Flowering Infusion Bulut et al. (2017), Mana (2019) monposite Achillea rabita Kotscher W Arabian milfoll Flowering Infusion Bulut et al. (2017), Mana (2019) monposite Achillea rabita Kotscher W M Common yarrow Leaves, Flowe	sparagaceae		CW	Wild asparagus	Aerial parts	Infusion	· · · · ·
rassicaceae brysinum x cheiri (L.) CW Wallfower Flowers Infusion Baytop (1999), Sargin et al. (2013) Crant: rassicaceae Lapidium sativum L. CW Garden cress Aerial parts Infusion Baytop (1999), Ugulu et al. (2009), Gö (2014), Bulut and Tuzbaci (2015) arassicaceae Raphanus raphanistrum subsp. sativus (L.) CW Radish Tubers Eaten after mixing with subsp. sativus (L.) CW Prickly pear, cactus Stems, Fruits Cataplasm Baytop (1999), Sargin et al. (2013), actaceae Opuntia ficus-indica (L.) CW Prickly pear, cactus Stems, Fruits Cataplasm Baytop (1999), Sargin and Buyikenggi (2019) annabaceae Celtis tournefortii Lam. CW Oriental hackberry Fruits Decoction Polat et al. (2013), Ginhatan et al. (2019) aprifoliaceae Knautia orientalis L. W Oriental widow Flowers Infusion after drying Gaine and Özhatay (2011), Güneş (201 flower Flowers Infusion Achillea aleppica DC. W Sweet yarrow Aerial parts Infusion Achillea aleppica DC. W Cretan milfoil Flowering Infusion Achillea anebica Kotschy W Cretan milfoil Pruits Eaten raw, Infusion Baytop (1999), Özhatay et al. (2015) ompositae Achillea anebica Kotschy W Cretan milfoil Flowering Infusion andified arctica L. W Common yarrow Laeves, Flowers Infusion Baytop (1999), Özhatay et al. (2015) ompositae Achillea nebica Kotschy W Noble yarrow Aerial parts Infusion Baytop (1999), Özhatay et al. (2015) ompositae Achillea nebica Kotschy W Noble yarrow Laeves, Flowers Infusion Baytop (1999), Özhatay et al. (2015), Guner and Selvi (2016) manches Basler ompositae Achillea nobilis L. subsp. W Noble yarrow Aerial parts Infusion Gaines and Ozhatay (2011), Akeji et al. (2015), Kule (2015), Guner and Selvi (2016) manches Basler ompositae Anthemis kaussknechtii W Nobe yarrow Laeves, Flowers Infusion Gaines and Ozhatay (2015), Sargin et al. (2015), Kule (2016), Gines et al. (2015) ompositae Anthemis kaussknechtii W Nobe yarrow Aerial parts Infusion Gaines and Ozhatay (2011), Akeji et al. (2015), Kule (2016), Gines et al. (2017) Nuku (2016) manches Basler ompositae Anthemis kau		•		Rocket, garden			Sezik et al. (1992), Arıtuluk (2010) Akan and Bakır-Sade (2015),
trassicaceaeRaphanus raphanistrum subsp. sativus (L.) DomainCWRadishTubersEaten after mixing with some honeyCO14), Bulut and Tuzlaci (2015) Game tal. (2016), Güneş (2017)LactaceaeOpuniti ficus-indica (L.) Mill.CWPrickly pear, cactus pear, barbary fig pear, barbary figStems, FruitsCataplasmBaytop (1999), Sargin and Bityükcengi (2019)LanabaceaeCeltis tournefortii Lam.CWOriental hackberry fowerFruitsDecoctionPolat et al. (2013), Oilhate (2014), Olyur (2019)LaprifoliaceaeMorina persica L. Achillea aleppica DC. MomositaeWWoort Plowers MoverInfusion after drying HowersGüneş and Özhatay (2011), Güneş (2017)LaprifoliaceaeMorina persica L. Achillea dieppica DC. WWWoort Plowers HowersInfusionSenkardeş (2014), Ozturk et al. (2017)LaprifoliaceaeMorina persica L. Achillea dieppica DC. WWWoort Plowers Veret yarrowInfusionSenkardeş (2014), Mite (2019)LoompositaeAchillea dieppica DC. Achillea nallefolium L. BoardWCommon yarrowLeaves, Flowers HowersInfusionBulut et al. (2017b), Yilmaz (2015)CompositaeAchillea nobilis L. subsp. BaslerWNoble yarrowAerial parts, HowersInfusionBulut et al. (2015), Sargin et al. (2015), Sargin et al. (2015), Sargin et al. HowersCompositaeAchillea nobilis L. subsp. BaslerWNoble yarrowAerial parts, HowersInfusionBulut and Tuzlaci (2015), Sargin et al. (2015), Sargin et	Brassicaceae	-	CW	Wallflower	Flowers	Infusion	and the second
subsp. sativus (L.) Domain some honey (2016), Güneş (2017) Dataria Opuntia ficus-indica (L.) Mill. CW Prickly pear, cactus Stems, Fruits Cataplasm Baytop (1999), Sargin and Bilyilkcengti (2019) Damabaceae Celits numefortii Lam. CW Oriental hackberry Fruits Decoction Polate et al. (2013), Polat (2019), Olgur (2019) Daprifoliaceae Knautia orientalis L. W Oriental hackberry Flowers Infusion after drying flower Güneş and Özhatay (2011), Güneş (201 (2019) Daprifoliaceae Morina persica L. W Whord flower Flowers Infusion Şenkardeş (2014), Kulıç (2019) Compositae Achillea arabiza Kotschy W Arabian milfoli Fruits Eater raw, Infusion Şenkardeş (2014), Kulıç (2019) Compositae Achillea arobiza Kotschy W Cretan milfoli Flowering Infusion Baytop (1999), Özhatay et al. (2015), and Bakr-Sade (2015) Compositae Achillea nobilis L. subsp. W Common yarrow Leaves, Flowers Infusion Baytop (1999), Özhatay et al. (2015), and Bakr-Sade (2015) Compositae Achillea nobilis L. subsp. W Noble yarrow Aerial parts, Flowers Infusion Bult et al. (2015), Güneş and Özhatay (2011), Akgil et al (2015, Kulç (2015), Güneş et al. (2015), Kulç (2019)	Brassicaceae	Lepidium sativum L.	CW	Garden cress	Aerial parts	Infusion	Baytop (1999), Ugulu et al. (2009), Gökç (2014), Bulut and Tuzlacı (2015)
JactaceaeOpuntia ficus-indica (L) Mill.CW pert, barbary figStems, Fruits pear, barbary figCataplasmBaytog (1999), Sargin and Büyükcengi (2019)JannabaceaeCellis tournefortii Lam.CW oriental hackberryFruitsDecoctionPolat et al. (2013), Polat (2019), Olgur (2019)JaprifoliaceaeKnautia orientalis L.W oriental hackberryFlowersInfusion after drying flowerGüneş and Özhatey (2014), Ozturk et al. (2017 polat et al. (2013), Polat (2019), Olgur (2019)JaprifoliaceaeMorina persica L.WWWorl flowerFlowersInfusionŞenkardeş (2014), Ozturk et al. (2017 polat, State (2014), Kluç (2016)JompositaeAchillea arabica KotschyWArabian milfoilFruitsEaten raw, InfusionŞenkardeş (2014), Kluç (2016) parachesJompositaeAchillea nobilis L. subsp. sigylea (O.Schwarz)WCortenn yarrowLeaves, FlowersInfusionBaytog (1999), Özhatay et al. (2007), Vanaz (2015) parachesJompositaeAchillea nobilis L. subsp. sigylea (O.Schwarz)WNoble yarrowAerial parts, FlowersInfusionBaytog (1999), Özhatay et al. (2015), Güner and Selvi (2016) Dotturk et al. (2017b)JompositaeAchillea nobilis L. subsp. sigylea (O.Schwarz)WNoble yarrowAerial partsInfusionBaytog (1999), Özhatay et al. (2017), Corturk et al. (2017b)JompositaeAchillea nobilis L. subsp. sigylea (O.Schwarz)WNoble yarrowAerial partsInfusionBaytog (1999), Özhatay et al. (2016), Corturk et al. (2017b), Güneş et al. (2	rassicaceae	subsp. sativus (L.)	CW	Radish	Tubers	0	
CaprifoliaceaeKnautia orientalis L.WOriental widow flowerFlowersInfusion after drying(2019)CaprifoliaceaeMorina persica L.WWhorl flowerFlowersInfusionGineş and Özhatay (2011), Güneş (2017)CompositaeAchillea arabica KotschyWSweet yarrowAerial partsInfusionSenkardeş (2014), Ozturk et al. (2017)CompositaeAchillea arabica KotschyWArabian milfoilFruitsEaten raw, InfusionSenkardeş (2014), Kilıç (2016)CompositaeAchillea nobilis L. subsp.WCretan milfoilFlowersInfusionBaytop (1999), Özhatay et al. (2019), Valuez (2019)CompositaeAchillea nobilis L. subsp.WCommon yarrowLeaves, FlowersInfusionBaytop (1999), Özhatay et al. (2015), Sargin et al.CompositaeAchillea nobilis L. subsp.WNoble yarrowAerial parts, FlowersInfusionBaytop (1999), Özhatay et al. (2015), Sargin et al.CompositaeAchillea nobilis L. subsp.WNoble yarrowAerial parts, FlowersInfusionBulut and Tuzlaci (2015), Sargin et al.CompositaeAnthemis fumariifoliaENo English nameFlowers, FlowersInfusionGüneş and Özhatay (2011), Akgül et al.CompositaeAnthemis fumariifoliaENo English nameFlowers, FlowersInfusionAkgul et al. (2018), Kilıç (2016)CompositaeAnthemis fumariifoliaENo English nameAerial partsInfusionAkgul et al. (2018), Kilıç (2016)CompositaeA	Cactaceae	Opuntia ficus-indica (L.)	CW		Stems, Fruits	Cataplasm	Baytop (1999), Sargin and Büyükcengiz (2019)
IndowerIndowerFlowersInfusionSenkardeş (2014), Ozturk et al. (2017a, Senkardeş (2014), Kulıç (2019)CompositaeAchillea arabica KotschyWArabian milfoilFruitsEaten raw, InfusionSenkardeş (2014), Kulıç (2019)CompositaeAchillea cretica L.WCretan milfoilFloweringInfusionBulut et al. (2017b), Yılmaz (2019)CompositaeAchillea nobilis L. subsp.WCommon yarrowLeaves, FlowersInfusionBaytop (1999), Özhatay et al. (2009), A and Bakır-Sade (2015)CompositaeAchillea nobilis L. subsp.WNoble yarrowAerial parts, FlowersInfusionBulut et al. (2017b), Sargin et al. (2015a, 2015b), Güner and Selvi (2016)CompositaeAchillea nobilis L. subsp.WNoble yarrowAerial parts, FlowersInfusionBulut and Truzkacı (2015), Sargin et al. (2015a, 2015b), Güner and Selvi (2016)CompositaeAnthemis formariifolia Boiss.ENo English nameFlowers, FlowersInfusionGüneş and Özhatay (2011), Akgil et al. (2016), Kulıç (2016)CompositaeAnthemis fumariifolia Boiss.ENo English nameFlowers, FlowersInfusionAkgul et al. (2018), Kulıç (2016)CompositaeAnthemis fumariifolia Boiss.ENo English nameFlowers, FlowersInfusionAkgul et al. (2018), Kulıç (2016)CompositaeAnthemis haussknechtii Boiss.WNo English nameFlowers, FlowersInfusionAkgul et al. (2018), Kulıç (2016)CompositaeAnthemis haussknechtii Bernh.<	Cannabaceae	Celtis tournefortii Lam.	CW	Oriental hackberry	Fruits	Decoction	Polat et al. (2013), Polat (2019), Olgun (2019)
Achillea aleppica DC.WSweet yarrowAerial partsInfusionSenkardeş (2014), Kılıç (2019)JompositaeAchillea arabica KotschyWArabian milfoilFruitsEaten raw, InfusionTuzlacı and Erol (1999), Kılıç (2016)JompositaeAchillea cretica L.WCretan milfoilFlowering branchesInfusionBalut et al. (2017b), Yılmaz (2019)JompositaeAchillea nobilis L. subsp. sipylea (O.Schwarz) BaslerWCommon yarrowLeaves, FlowersInfusionBalut et al. (2017b), Sargin et al. (2015b), Sargin et al. FlowersSompositaeAchillea nobilis L. subsp. sipylea (O.Schwarz) BaslerWNoble yarrowAerial parts, FlowersInfusionBulut and Tuzlaci (2015), Sargin et al. (2015b), Güner and Selvi (2016) Ozturk et al. (2017b)SompositaeAnthemis cotula L.WDog fennel, stinking chamomileAerial partsInfusionGüneş and Özhatay (2011), Akgül et al (2016), Kulç (2016), Kulç (2016), Kulç (2016), Kulç (2016), Kulç (2019), Demirci-Kayran (2019), ElowersSompositaeAnthemis fumariifolia Boiss.ENo English nameFlowers, FlowersInfusionAerial partsInfusionSompositaeAnthemis haussknechtii Boiss. & Reut.WNo English nameAerial partsInfusionAkgul et al. (2014), Kulç (2016)SompositaeAnthemis haussknechtii Boiss. & Reut.WNo English nameAerial partsInfusionAkgul et al. (2014), Kulç (2016)SompositaeAnthemis haussknechtii Bernh.WNo English nameAerial par	Caprifoliaceae	Knautia orientalis L.	W		Flowers	Infusion after drying	Güneş and Özhatay (2011), Güneş (2017)
ompositae ompositaeAchillea arabica Kotschy MWArabian milfoil Cretan milfoilFruits Flowering branchesEaten raw, InfusionTuzlaci and Erol (1999), Kilic (2016) Bulut et al. (2017b), Yilmaz (2019)ompositaeAchillea millefolium L.WCommon yarrowLeaves, FlowersInfusionBaytop (1999), Özhatay et al. (2009), A and Bakur-Sade (2015)ompositaeAchillea nobilis L. subsp. sipylea (O.Schwarz) BaslerWNoble yarrowAerial parts, chamomileInfusionBulut and Tuzlaci (2015), Sargin et al. (2015a, 2015b), Güner and Selvi (2016)ompositaeAnthemis cotula L.WDog fennel, stinking chamomileAerial partsInfusionBulut and Tuzlaci (2015), Güner and Selvi (2016)ompositaeAnthemis fumariifolia Boiss.ENo English nameFlowers, FlowersInfusionSenkardeş (2014), Kilıç (2016)ompositaeAnthemis fumariifolia Boiss.ENo English nameFlowers, FlowersInfusionAkgul et al. (2018), Kilıç (2016)ompositaeAnthemis fumariifolia Boiss. & Reut.WNo English nameFlowers, FlowersInfusionAkgul et al. (2018), Kilıç (2019)ompositaeAnthemis fuis flill) Boiss. & Reut.WLeases burdock, little hubarbLeaves, RootsDecoctionBaytop (1999), Günbatan et al. (2016)ompositaeArtemisia absinthium L.WWornwood, grand wornwood, Flowering absinthe,Flowering brackes, AerialTuzlaci and Erol (1999), Kilıç (2016)	-						
KompositaeAchillea cretica L.WCretan milfoilFlowering branchesInfusionBulut et al. (2017b), Yilmaz (2019)KompositaeAchillea millefolium L.WCommon yarrowLeaves, FlowersInfusionBaytop (1999), Özhatay et al. (2009), A and Baktr-Sade (2015)KompositaeAchillea nobilis L. subsp. sigylea (O.Schwarz) BaslerWNoble yarrowAerial parts, FlowersInfusionBulut and Tuzlaci (2015), Sargin et al. (2015a, 2015b), Güner and Selvi (2016) Ozturk et al. (2017b)KompositaeAnthemis cotula L.WDog fennel, stinking chamomileAerial partsInfusionGüneş and Özhatay (2011), Akgül et al (2016), Kulıç (2016), Güneş et al. (2017b) Polat (2019), Demirci-Kayran (2019), Kulıç (2019)KompositaeAnthemis fumariifolia Boiss.ENo English nameFlowers, FlowersInfusionSenkardeş (2014), Kılıç (2016)KompositaeAnthemis haussknechtii Boiss. & Reut.WNo English nameAerial partsInfusionAkgul et al. (2018), Kulıç (2019)KompositaeAnthemis haussknechtii Boiss. & Reut.WNo English nameAerial partsInfusionAkgul et al. (2018), Kulıç (2019)KompositaeAnthemis haussknechtii Bernh.WNo English nameAerial partsInfusionAkgul et al. (2018), Kulıç (2019)KompositaeAnthemis haussknechtii Bernh.WNo English nameFlowers, FlowersInfusionAkgul et al. (2018), Kulıç (2016)KompositaeAnthemis haussknechtii Bernh.WNo English nameFlowe	-			•	-		
 branches branches<		•				,	
Achillea nobilis L. subsp. sipylea (O.Schwarz) BaslerWNoble yarrowAerial parts, FlowersInfusionand Bakir-Sade (2015)BaslerBaslerWDog fennel, stinking chamomileAerial partsInfusionBulut and Tuzlaci (2015), Sargin et al. (2015a, 2015b), Güner and Selvi (2016) Ozturk et al. (2017b)IompositaeAnthemis cotula L.WDog fennel, stinking chamomileAerial partsInfusionGüneş and Özhatay (2011), Akgül et al (2016), Kilıç (2016), Güneş et al. (2017b) Polat (2019), Demirci-Kayıran (2019), Kılıç (2019)Boinsos.Anthemis funariifolia Boiss.ENo English name FlowersFlowers FlowersInfusionŞenkardeş (2014), Kılıç (2016)Boinsos.Anthemis haussknechtii Boiss. & Reut.WNo English name FlowersAerial partsInfusionAkgul et al. (2018), Kılıç (2019)Boinsos.Anthemis haussknechtii Boiss. & Reut.WNo English name FlowersAerial partsInfusionAkgul et al. (2018), Kılıç (2019)Boinso.Anthemis haussknechtii Boiss. & Reut.WNo English name FlowersDecoctionBaytop (1999), Günbatan et al. (2016)IompositaeArctium minus (Hill) Bernh.WLesser burdock, little hurdock, wild rhubarbLeaves, RootsDecoctionBaytop (1999), Günbatan et al. (2016)IompositaeArtemisia absinthium L.WWornwood, grand absinthe,Flowering branches, AerialInfusion after dryingTuzlacı and Erol (1999), Kılıç (2016)	-				branches		
sipylea (O.Schwarz) Flowers (2015a, 2015b), Güner and Selvi (2016) Basler Ozturk et al. (2017b) Ozturk et al. (2017b) compositae Anthemis cotula L. W Dog fennel, stinking chamonile Aerial parts Infusion Güneş and Özhatay (2011), Akgül et al (2016), Güneş et al. (2017b) compositae Anthemis fumariifolia E No English name Flowers, Flowers Infusion Güneş and Özhatay (2011), Akgül et al (2016), Güneş et al. (2017b) compositae Anthemis fumariifolia E No English name Flowers, Flowers Infusion Şenkardeş (2014), Kılıç (2016) compositae Anthemis haussknechtii W No English name Aerial parts Infusion Akgul et al. (2018), Kılıç (2019) Boiss. Boiss. W No English name Aerial parts Infusion Akgul et al. (2018), Kılıç (2019) Boiss. & Reut. Boiss. & Reut. Boiso, Unit with antus (Hill) W Lesser burdock, little Leaves, Roots Decoction Baytop (1999), Günbatan et al. (2016) Bornh. Burdock, wild rhubarb Flowers, Leaves, Flowering Infusion after drying Tuzlacı and Erol (1999), Kılıç (2016) Kompositae Artemisia ab	•	-		-	-		and Bakır-Sade (2015)
chamomile chamomile (2016), Kilıç (2016), Güneş et al. (2016) Polat (2019), Demirci-Kayıran (2019), Kilıç (2019) Sompositae Anthemis haussknechtii W No English name Flowers, Boiss. & Reut. Compositae Arctium minus (Hill) W Lesser burdock, little Leaves, Roots Decoction Baytop (1999), Günbatan et al. (2016) Bernh. Compositae Artemisia absinthium L. W Wormwood, grand Flowers, Leaves, Infusion after drying Tuzlacı and Erol (1999), Kılıç (2016) wormwood, Flowering absinthe, branches, Aerial	Joinpositae	sipylea (O.Schwarz)	••	Noble yarrow	· ·	musion	(2015a, 2015b), Güner and Selvi (2016),
Anthemis funariifolia E No English name Flowers, Flowers Infusion Şenkardeş (2014), Kılıç (2016) tompositae Anthemis haussknechtii Boiss. & Reut. W No English name Aerial parts Infusion Akgul et al. (2018), Kılıç (2019) tompositae Arctium minus (Hill) Bernh. W Lesser burdock, little burdock, wild Leaves, Roots Decoction Baytop (1999), Günbatan et al. (2016) tompositae Artemisia absinthium L. W Wornwood, grand wornwood, absinthe, Flowers, Leaves, branches, Aerial Infusion after drying Tuzlacı and Erol (1999), Kılıç (2016)	ompositae	Anthemis cotula L.	W		Aerial parts	Infusion	
Compositae Anthemis haussknechtii Boiss. & Reut. W No English name Aerial parts Infusion Akgul et al. (2018), Kılıç (2019) Compositae Arctium minus (Hill) Bernh. W Lesser burdock, little burdock, wild rhubarb Leaves, Roots Decoction Baytop (1999), Günbatan et al. (2016) Compositae Artemisia absinthium L. W Wornwood, grand wornwood, absinthe, Flowers, Leaves, Flowering branches, Aerial Infusion after drying Tuzlacı and Erol (1999), Kılıç (2016)	Compositae		Е	No English name	· ·	Infusion	
Compositae Arctium minus (Hill) Bernh. W Lesser burdock, little burdock, wild rhubarb Leaves, Roots Decoction Baytop (1999), Günbatan et al. (2016) Compositae Artemisia absinthium L. W Wornwood, grand wornwood, absinthe, Flowers, Leaves, Flowering absinthe, Infusion after drying Tuzlacı and Erol (1999), Kılıç (2016)	Compositae	Anthemis haussknechtii	W	No English name		Infusion	Akgul et al. (2018), Kılıç (2019)
Compositae Artemisia absinthium L. W Wormwood, grand Flowers, Leaves, Infusion after drying Tuzlaci and Erol (1999), Kilıç (2016) wormwood, Flowering absinthe, branches, Aerial	Compositae	Arctium minus (Hill)	W	burdock, wild	Leaves, Roots	Decoction	Baytop (1999), Günbatan et al. (2016)
abainthium norta	Compositae	Artemisia absinthium L.	W	Wormwood, grand		Infusion after drying	Tuzlacı and Erol (1999), Kılıç (2016)
absinthium parts							

Families	Sc. names	W/ C/E	English names	Parts	Preparations	References
						Özçelik et al. (2016), Karaköse and Karaköse (2017), Köse (2019)
Compositae	<i>Centaurea drabifolia</i> subsp. <i>floccosa</i> (Boiss.) Wagenitz & Greuter ^a	Е	No English name	Flowers	Infusion, Eaten raw by chewing	Ezer and Avcı (2004), Arıtuluk (2010)
Compositae	<i>Centaurea iberica</i> Trevir. ex Spreng. ^a	W	Iberian knapweed, Iberian star-thistle	Leaves	The juice extracted by crushing the leaves is drunk twice a day	Tuzlacı (2006), Çiçek (2019)
Compositae	Centaurea jacea L.	W	Brown knapweed	Aerial parts	Infusion	Ergül-Bozkurt and Terzioğlu (2017)
Compositae	Centaurea solstitialis L. ^a	W	Yellow star-thistle, golden starthistle	Aerial parts	Infusion	Tuzlacı and Doğan (2010), Şenkardeş (2014), Bulut and Tuzlacı (2013)
Compositae	<i>Cota austriaca</i> (Jacq.) Sch.Bip.	W	Austrian mayweed	Aerial parts	Infusion	Şenkardeş (2014), Kılıç (2019)
Compositae	Cota tinctoria (L.) J.Gay	W	Golden marguerite, yellow chamomile	Flowers	Infusion	Ertuğ et al. (2004), Şenkardeş (2014), Bulut and Tuzlacı (2015), Günbatan et al (2016), Kılıç (2016), Özçelik et al. (2016) Karaköse and Karaköse (2017), Kurt and Karaoğul (2018)
Compositae	Crepis vesicaria L.	W	Beaked hawk's- beard	Flowers, Flowers	Infusion	Özhatay et al. (2009)
Compositae	Helianthus annuus L.	CW	Common sunflower	Leaves, Flowers, Fruits	Infusion, Decoction, Medicinal bath	Baytop (1999), Cansaran and Kaya (2010) Kalafatçılar and Kalafatçılar (2010), Sargi et al. (2013), Ozturk et al. (2017a)
Compositae	Helichrysum arenarium (L.) Moench	W	Dwarf everlast, immortelle	Flowers	Decoction	Tuzlacı and Erol (1999), Akgül et al. (2016), Bağcı et al. (2016), Günbatan et a (2016)
Compositae	Lactuca serriola L.	W	Prickly lettuce	Aerial parts	Infusion	Bulut and Tuzlacı (2013), Şenkardeş (2014)
Compositae	Matricaria aurea (Loefl.) Sch.Bip.	W	Golden mayweed	Aerial parts	Infusion	Akgul et al. (2018), Kılıç (2019)
Compositae	Matricaria chamomilla L.	w	Chamomile, German chomile	Aerial parts, Flowering branches, Flowers	Infusion	Özer et al. (2005), Özhatay et al. (2009), Kalafatçılar and Kalafatçılar (2010), Sarg et al. (2013, 2015a), Nacakcı and Dutkuner (2015), Akgül et al. (2016), Güneş (2017), İşler (2017), Demirci-Kayıran (2019)
Compositae	Pallenis spinosa (L.) Cass.	W	Spiny starwort	Flowering branches, Seeds	Infusion	Ertuğ (2004), Sargin et al. (2015a)
Compositae	Silybum marianum (L.) Gaertn.	W	Milk thistle, Marian thistle	Stems, Fruits	Eaten raw after peeling, Infusion	Baytop (1999), Sargin et al. (2015a), Demirci-Kayıran (2019), Kılıç (2019)
Compositae	<i>Tanacetum aureum</i> (Lam.) Greuter & al.	W	Golden feverfew	Whole parts	Decoction	Güneş and Özhatay (2011)
Compositae	Tanacetum cadmeum (Boiss.) Heywood	Е	No English name	Fruits	Eaten raw, Infusion	Tuzlacı and Erol (1999), Kocabas et al. (2017)
Compositae	Tanacetum parthenium	W	Feverfew, bachelor	Flowers,	Infusion	Şenkardeş (2014), Günbatan et al. (2016)
Compositae	(L.) Sch.Bip. Tripleurospermum callosum (Boiss. & Heldr.) E.Hossain	Е	buttons No English name	Flowers Flowers	Infusion	Karaköse and Karaköse (2017) Cansaran and Kaya (2010), Günbatan et a (2016)
Compositae	Tripleurospermum parviflorum (Willd.) Pobed.	W	No English name	Flowers	Infusion	Arıtuluk (2010), Şenkardeş (2014)
Compositae	Tussilago farfara L.	W	Coltsfoot	Aerial parts, Flowering branches, Leaves	Infusion	Sargin et al. (2015a), Kılıç (2016), Bulut et al. (2017a)
Compositae	Xeranthemum annuum L.	W	Annual everlasting	Aerial parts	Decoction	Özhatay et al. (2009), Tuzlacı and Doğan (2010)
Cornaceae	Cornus mas L. ^a	CW	Cornelian cherry	Fruits	Eaten raw, Decoction, Jam	Koçyiğit and Özhatay (2006), Polat et al. (2013), Köse (2019)
Cupressaceae	Juniperus drupacea Labill.	W	Syrian juniper	Fruits, Seeds, Cones	Decoction, Mixture	Ertuğ (2004), Sargin (2015), Kocabaş and Gedik (2016)
Cupressaceae	Juniperus oxycedrus L.	W	Cade, cade juniper, prickly juniper	Fruits, Seeds, Leaves, Tars, Cones	Decoction, Infusion	Tuzlacı and Erol (1999), Tuzlacı (2006), enkardeş (2014), Nacakcı and Dutkuner (2015), Sargin (2015), Sargin et al. (2015b), Günbatan et al. (2016)
Dioscoreaceae	Dioscorea communis (L.) Caddick & Wilkin	W	Black bryony, lady's-seal, black bindweed	Flowering branches, Stems	After boiling, Roasted with onions	Sargin et al. (2013, 2015a), Bulut and Tuzlacı (2015), Gürbüz et al. (2019)
Elaeagnaceae	Hippophae rhamnoides subsp. caucasica Rousi	W	Sanddorn, sea bucktorn	Fruits	Infusion, Syrup, jam	Baytop (1999), Şenkardeş (2014)
Euphorbiaceae	Euphorbia macroclada Boiss. ^a	W	No English name	Latex of Stem	Dropped onto a piece of bread, then swallowed.	Şenkardeş (2014), Kılıç (2019)
Fagaceae		W	Valonia oak	Cupula, Seeds	Decoction	Baytop (1999), Sargin et al. (2013, 2015a Akan and Bakır-Sade (2015)

Families	Sc. names	W/ C/E	English names	Parts	Preparations	References
	Quercus ithaburensis subsp. macrolepis					
Gentianaceae	(Kotschy) Hedge & Yalt. Centaurium erythraea Rafn	W	Common centaury, European centaury	Flowering branches	Infusion	Tuzlacı and Eryaşar-Aymaz (2001), Ö zhatay et al. (2009), Demirci-Kayıran
łypericaceae	Hypericum perforatum L.	CW	St. John's Wort	Flowering branches, Aerial parts	Infusion	(2019) Tuzlacı and Tolon (2000), Tuzlacı and Eryaşar-Aymaz (2001), Tuzlacı (2006), Ö zhatay et al. (2009), Şenkardeş (2014), Sargin et al. (2015a), Güner and Selvi (2016), Güneş (2017), Kartal and Güneş (2017), Yeşilyurt et al. (2017b), Köse (2019)
iridaceae	Iris caucasica Hoffm.	W	Caucasean Iris	Aerial parts	Infusion	Tuzlacı and Doğan (2010), Polat (2019)
tridaceae Lamiaceae	Iris sari Schott ex Baker Ballota nigra L.	E W	Tall bearded iris Black horehound	Flowers Leaves, Aerial	Infusion Infusion	Tuzlacı and Doğan (2010), Kılıç (2016) Özhatay et al. (2009), Arıtuluk (2010)
amiaceae	Clinopodium acinos (L.) Kuntze	W	Basil-thyme	parts Aerial parts	Infusion	Özhatay et al. (2009), Kartal and Güneş (2017)
Lamiaceae	Clinopodium dolichodontum (P.H. Davis) Bräuchler & Heubl	W	No English name	Aerial parts, Flowering branches	Infusion	Sargin (2015), Ozturk et al, (2017a), Sargin and Büyükcengiz (2019)
Lamiaceae	Cyclotrichium origanifolium (Labill.) Manden. & Scheng.	W	Marjoram, leaved calamint	Aerial parts	Infusion, Juice after crashing, Gargle	Sargin (2015), Bağcı et al. (2016), Ozturk et al, (2017b)
Lamiaceae	Lavandula angustifolia Mill.	CW	Lavender, true lavender	Leaves	Infusion	Baytop (1999), Bozyel and Merdamert-Bozyel (2020)
Lamiaceae	Lavandula pedunculata subsp. cariensis (Boiss.) Upson & S.Andrews	W	Turkish lavender, French lavender	Flowering branches	Infusion	Baytop (1999), Ertuğ (2004), Arıtuluk (2010)
Lamiaceae	Lavandula stoechas L.	CW	Spanish lavender, topped lavender	Leaves, Flowering branches	Infusion	Tuzlacı (2006), Bulut and Tuzlacı (2015), Sargin et al. (2015a), Özçelik et al. (2016) Bozyel and Merdamert-Bozyel (2020)
Lamiaceae	<i>Marrubium rotundifolium</i> Boiss.	Е	Silver edged horehound	Aerial parts	Cataplasm	Arıtuluk (2010), Sargin et al. (2015a), Yeşilyurt et al. (2017a)
Lamiaceae	Melissa officinalis L.	CW	Lemon balm	Aerial parts	Infusion	Özhatay et al. (2009), Güneş (2017), Demirci-Kayıran (2019)
Lamiaceae	Mentha longifolia (L.) L.	W	Horsemint, Asian mint	Leaves	Infusion	Kilic and Bagci (2013), Gökçe (2014), Sargin et al. (2015a), Günbatan et al. (2016), Özçelik et al. (2016), Yeşilyurt et al. (2017b), Günbür et al. (2010)
Lamiaceae	Mentha longifolia subsp. typhoides (Briq.) Harley	W	Horse mint	Aerial parts	Eaten raw, Infusion	et al. (2017b), Gürbüz et al. (2019) Güneş and Özhatay (2011), Demirci and Özhatay (2012), Polat et al. (2013), Ş enkardeş (2014), Kılıç (2016), Bulut et al (2017a), Yeşilyurt et al. (2017b), Polat (2019), Kılıç (2019), Çiçek (2019), Olgun (2019)
Lamiaceae	Mentha pulegium L.	W	Pennyroyal, pennyrile, squaw mint	Leaves	Infusion	Gökçe (2014), Sargin et al. (2015a), Güne and Selvi (2016), Yeşilyurt et al. (2017b), Akbulut et al. (2019), Köse (2019), Yılma
Lamiaceae	Mentha spicata L.	W	Garden mint, spearmint, curly mint, mint, common mint	Aerial parts	Infusion	(2019) Tuzlacı and Eryaşar-Aymaz (2001), Tuzlac (2006), Cakilcioglu et al. (2011), Polat et al. (2013), Tetik et al. (2013), Gökçe (2014), Paksoy et al. (2016), Yeşilyurt et al. (2017b), Güneş (2017), Güneş et al. (2018), Palat (2019), Köre (2010)
Lamiaceae	Mentha x piperita L.	CW	Peppermint	Leaves	Infusion with/without lemon juice, Spices	 (2018), Polat (2019), Köse (2019) Saraç (2005), Ugulu et al. (2009), Genç (2010), Kalafatçılar and Kalafatçılar (2010), Tetik et al. (2013), Şenkardeş (2014), Sargin et al. (2015a), Sargin and Büyükcengiz (2019), Günbatan et al. (2016), Bulut et al. (2017b), Güneş (2017) Yeşilyurt et al. (2017a, 2017b), Bulut et al (2019), Demirci-Kayıran (2019), Gürbüz et al. (2019), Kılıc (2019)
Lamiaceae	Micromeria myrtifolia Boiss. & Hohen.	W	No English name	Aerial parts	Infusion, Spices	Bulut and Tuzlaci (2015), Kocabaş and Gedik (2016), Güzel and Güzelsemme (2018), Çiçek (2019), Sargin and Büyükcengiz (2019)
Lamiaceae	Micromeria nervosa (Desf.) Benth.	W	No English name	Aerial parts	Infusion	Ertuğ (2004), Bulut et al. (2017b)
Lamiaceae	Ocimum basilicum L.	CW	Basil, great basil	Aerial parts	Infusion	Arıtuluk (2010), Polat et al. (2013), Tetik et al. (2013), Polat (2019)
Lamiaceae		Е	No English name	Aerial parts	Infusion	Polat (2019)

Lamiatore LamiatoreOrigonum onites I. Creisn mergion Descrites System (1909)Prot marjorne, Creisn oregin Creisn oreginAerial parts LewisInfusion with/without See Prod (2010), Prod et al. (2000), Prod et al. (2000), Prod et al. (2000), Prod et al. (2000), Prod et al. (2000), Prod et al. (2001), Prod et al.	Families	Sc. names	W/ C/E	English names	Parts	Preparations	References
Anishoose Anishoose AnishooseOrigonum sequericifyiting W 							
anilecese Origenum mujorme L. W Sweet matforms brackes Infusion Drug et al. (2015), Single et al. (2015) (2015), Single et al. (2015), Single et al. (2015), Single et al. (2005), Core (2014), Data Single et al. (2005), Single et al. (2005), Single et al. (2005), Single et al. (2005), Single et al. (2005), Single et al. (2005), Single et al. (2005), Single	amiaceae	Origanum hypericifolium	Е	No English name	Aerial parts	Infusion	Bulut et al. (2017a), Yılmaz (2019)
Cactual oreganoEarverCactual oreganoCactual oregano <th< td=""><td>.amiaceae</td><td></td><td>W</td><td></td><td>•</td><td>Infusion</td><td>(2015), Sargin (2015), Sargin et al. (2013, 2015a), Sargin and Büyükcengiz (2019),</td></th<>	.amiaceae		W		•	Infusion	(2015), Sargin (2015), Sargin et al. (2013, 2015a), Sargin and Büyükcengiz (2019),
Davis Plowering Constraints Plowering Constraints Constraints amilaccea Origonum vugure L W No English name Plowering Infusion Safety and Ploytice an	.amiaceae	Origanum onites L.	W	-	Aerial parts	-	Nacakcı and Dutkuner (2015), Akbulut
JamiaceseOrigonum systecumWNo English nameArrial parts, Flowering branchesInfusionSargin (2015), Sargin et al. (2016), Casel and Guesterme (2015), Casel and Guesterme (2015), Casel and Calificity et al. (2007), Casel and 	Lamiaceae	0	E	No English name	Flowering	Infusion	
Lamiaceae Origanum vulgare subsp. W Russian oregano Leaves, Infusion Equipment (2015), Ciele (2014), Fular et al. (2017), Fular et al. (2018), Fular et al. (2017), Fular et al. (2018), Fular et al. (2017), Fular et al. (2018), Fular et al. (2017), Fular et al. (2017), Fular et al. (2017), Fular et al. (2018), Fular et al. (2017), Fular (2008), Fular et al. (2018), Fular et al. (2019), Fular et al. (2017), Fular (2008), Fular et al. (2017), Fular (2016), Fular et al. (2017), Fular (2016), Fular et al. (2017), Fular (2017), Fular (2016), Fular et al. (2017), Fular et al. (2017), Fular (2017), Fular et al.	Lamiaceae	subsp. bevanii (Holmes)	W	No English name	Aerial parts, Flowering	Infusion	Guzelsemme (2018), Demirci-Kayıran
LamiaceaeOriganum vulgare subsp. gracile (K.Koch) letsv.WRussian oreganoLeaves, Flowering branches, Aerial 	Lamiaceae	Origanum vulgare L.	W	Ornamental oregano	Aerial parts	Infusion	(2013), Gökçe (2014), Bulut and Tuzlacı
hrimum (Link) letsw. Browser-Ayma (2001), Cakitologiu et al. (2011), Gakitologiu et al. (2013), Gakitologiu et al. (2013), Gakitologiu et al. (2014), Marabise and Karabise (2017) Lamiaceae Rosmarinus officinalis L. Gavita abscondiriffora Greuter & Burdet CW Rosemary Leaves, Stems Infusion Errug et al. (2004), Tuzlaci (2006), Vegliada (2012), Strangitu and Sevit (2016), Maraniti and Marabit (2016), Maraniti and Marabit (2017), Kinte (2019) Lamiaceae Salvia anuiteanisis Rech.f. Salvia candidissima Vahi Umison, Mill, W W Areal parts, sage Infusion Tuzler and Dagait (2017), Kinte (2016) Lamiaceae Salvia anuiteanisis Nahu W Areal parts Infusion Tuzler et al. (2017)	Lamiaceae		W	Russian oregano	Flowering branches, Aerial	Infusion	(2011), Kilic and Bagci (2013), Ozturk et al, (2017a), Tuzlacı and Doğan (2010),
Lamiaceae winduum (Marrin- Donos) NymanWWinter marjoram branchesFlowering branchesInfusionErug et al. (2004), Cakilciogue et al. (2011), Goke (2014), Marakose and Rankose (2017)Lamiaceae LamiaceaePrunella vulgaris L.WWNo English name self-healInfusionEnglish (2014), Dalar et al. (2015), Greek (2019), Olgun (2019)Lamiaceae LamiaceaeRosmarinus officinalis L.WNo English name self-healInfusionEnglish (2017), Karakose and Karakose and Karakose	Lamiaceae		W	Greek oregano	Aerial parts	Infusion	Eryaşar-Aymaz (2001), Cakilcioglu et al.
Wild.*partscruella vulgaris L.wcruella vulgaris L.wcruella vulgaris L.partscruella vulgaris L.partscruella vulgaris L.partscruella vulgaris L.Cull vulgaris L.WCommon selfhealbranchesInfusionEntit valuepartscruelogiti (2017), Karaköse and Karaköse (2017)LamiaceaeRosmarinus officinalis L.CWRosenaryLawes, StemsInfusionErtit get al. (2004), Tuzlaci (2006), Yejilada (2012), Saraçogiu (2014), BultaCull 4), Cull 4),	Lamiaceae	viridulum (Martrin-	W	Winter marjoram	•	Infusion	Ertuğ et al. (2004), Cakilcioglu et al. (2011), Gökçe (2014), Karaköse and
LamiaceaePrunella vulgaris L.WCommon sellheal, self-healPowering branchesInfusionHaving (1999), Ergil-Bockurt and Terzioğlu (2017), Karaköse and Karaköse 	Lamiaceae		W	No English name	-	Infusion	
LamiaceaeRosmarinus officinalis L.CWRosemaryLeaves, StemsInfusionEruig et al. (2004), Tuzlaci (2005), Yegilada (2012), Saraçoğlu (2014), Bulut and Tuzlaci (2015), Gluer and Selvi (2016), Maranki and Maranki (2016), Kocabas et al. (2017), Kult and Karaoğul (2018), Akbulut et al. (2017), Kult and Karaoğul (2018), Akbulut et al. (2017), Surgin et al. (2017a), Sargin et al. (2015a), Ozturk et al. (2017), Kult (2015b), Ozturk et al. (2017a), Kult (2015b)LamiaceaeSalvia aramienisis Rech.f. Salvia aramienisis Rech.f. MWWAramenian salve Leaves, FlowersInfusionGuzel and Guzelsemme (2018) Tuzlaci and Doğan (2010), Olgun (2019)LamiaceaeSalvia aramienisis Rech.f. Salvia fruticosa Mill. WWWAramenian salve Careek sage, Turkish sageLeavesInfusionGuzel and Guzelsemme (2018) Tuzlaci and Doğan (2010), Olgun (2019)LamiaceaeSalvia officinalis L. Salvia officinalis L.CWCulinary sage, golden sage, garden sageAerial partsInfusion InfusionTanker et al. (1998), Erug et al. (2004), Tuzlaci and Balafactilar (2010), Olgun (2019) LamiaceaeLamiaceaeSalvia officinalis L. WWPalestinian sageAerial partsInfusion LamisonTanker et al. (1998), Erug et al. (2017), Kult and Karaoğul (2018) Lawinaki and Maranki (2016), Kurt and Karaoğul (2018) <td>Lamiaceae</td> <td></td> <td>W</td> <td></td> <td>Flowering</td> <td>Infusion</td> <td>Baytop (1999), Ergül-Bozkurt and Terzioğlu (2017), Karaköse and Karaköse</td>	Lamiaceae		W		Flowering	Infusion	Baytop (1999), Ergül-Bozkurt and Terzioğlu (2017), Karaköse and Karaköse
LamiaceaeSalvia absconditiffora Greuter & BurdetENo English name Leaves, FlowersAerial parts, Leaves, FlowersCataplasm with dough Leaves, FlowersDemirci and Ochatary (2012), Sargin (2013), Senkardeg (2014), Sargin et al. (2015), Oxturk et al. (2017a), Klup 	Lamiaceae	Rosmarinus officinalis L.	CW	Rosemary	Leaves, Stems	Infusion	Ertuğ et al. (2004), Tuzlacı (2006), Yeşilada (2012), Saraçoğlu (2014), Bulut and Tuzlacı (2015), Güner and Selvi (2016), Maranki and Maranki (2016), Kocabas et al. (2017), Kurt and Karaoğul
Lamiaceae LamiaceaeSalvia aramiensis Rech.f. Salvia candidissima Vahl Salvia fruticosa Mill.W W Silver sage Acrial parts, InfusionInfusion Infusion, LotionGuzel and Guzelsemme (2018) Tuzlaci and Doğan (2010), Olgun (2019) Tuzlaci and Doğan (2010), Olgun (2019) Tuzlaci and Doğan (2010), Olgun (2019) Tanker et al. (1998), Ertug (2004), Ertug 	Lamiaceae	-	Е	No English name	-	Cataplasm with dough	Demirci and Özhatay (2012), Sargin (2013), Şenkardeş (2014), Sargin et al. (2015a), Ozturk et al, (2017a), Kılıç
LamiaceaeSalvia fruticosa Mill.WGreek sage, Turkish sageAerial parts, Essential oilInfusion, LotionTanker et al. (1998), Ertuğ (2004), Ertuğ et al. (2006), Bulut (2016)LamiaceaeSalvia officinalis L.WMany-stemmed sage age, golden sage, garden sageAerial partsInfusion, DecoctionTetik et al. (2013), Çiçek (2019), Olyun 							Guzel and Guzelsemme (2018)
LamiaceaeSalvia multicaulis VahlWMany-stemmed sageAerial partsInfusion, DecoctionTetik et al. (2013), Çiçek (2019), Olgun (2019)LamiaceaeSalvia officinalis L.CWCulinary sage, golden sage, garden sageAerial partsInfusionTanker et al. (1998), Ertuğ et al. (2004), Kalafatçılar and Kalafatçılar (2010), SageCaklicioglu et al. (2011), Yeşilada (2012) Akan and Bakır-Sade (2015), Maranki am Maranki (2016), Kurt and Karaoğul (2018) Demirci-Kayran (2019)LamiaceaeSalvia palaestina Benth.WPalestinian sageAerial partsInfusionKocabas et al. (2017), Bulut et al. (2019), Kilıç (2019)LamiaceaeSalvia sclarea L.WClary sage, clary, clary wortFlowering branches, LeavesInfusionTuzlacı and Doğan (2010), LeavesLamiaceaeSalvia syriaca LWSyrian sageLeaves, Flowers LeavesInfusionKilic and Bagci (2013), Şenkardeş (2014) Tuzlacı and Erol (1999), Tuzlacı and Eryaşar-Aymaz (2001), Eruğ et al. (2004, Sargin et al. (2013, Qizel and Guzelsemme (2016), Özçelik et al. (2017a), Guzel and Guzelsemme (2018)				Greek sage, Turkish	Aerial parts,		Tanker et al. (1998), Ertuğ (2004), Ertuğ
LamiaceaeSalvia officinalis L.CWCulinary sage, golden sage, garden sageAerial partsInfusionTanker et al. (1998), Ertuğ et al. (2004), Kalafatçılar and Kalafatçılar (2010), Cakilcioglu et al. (2011), Yeşilada (2012) Akan and Bakur-Sade (2015), Maranki and Maranki (2016), Kurt and Karaoğul (2018) Demirci-Kayıran (2019)LamiaceaeSalvia sclarea L.WPalestinian sageAerial partsInfusionKocabas et al. (2017), Bulut et al. (2019), Kılıç (2019)LamiaceaeSalvia sclarea L.WClary sage, clary, clary wortFlowering LeavesInfusionTuzlacı and Doğan (2010), Demirci-Kayıran (2019)LamiaceaeSalvia syriaca LWSyrian sageLeaves, Flowers Aerial partsInfusionKilic and Bagci (2013), Şenkardeş (2014) Tuzlacı and Erol (1999), Tuzlacı and Eryaşar-Aymaz (2001), Ertuğ et al. (2004), Kalafatçılar (2019)LamiaceaeSalvia tomentosa Mill.WBalsamic sageAerial partsInfusion, Steam compressKilic and Bagci (2013), Şenkardeş (2014) Tuzlacı and Erol (1999), Tuzlacı and Eryaşar-Aymaz (2001), Ertuğ et al. (2004), Sargin et al. (2017a), Guzel and Guzelsemme (2016), Özçelik et al. (2016), Bulut et al. (2017a), Guzel and Guzelsemme (2018)	Lamiaceae	Salvia multicaulis Vahl	W	-		Infusion, Decoction	Tetik et al. (2013), Çiçek (2019), Olgun
Lamiaceae Salvia palaestina Benth. W Palestinian sage Aerial parts Infusion Kocabas et al. (2017), Bulut et al. (2019), Kilç (2019) Lamiaceae Salvia sclarea L. W Clary sage, clary, clary wort Flowering branches, Leaves Infusion Tuzlact and Doğan (2010), Deaver (2019) Lamiaceae Salvia syriaca L W Syrian sage Leaves, Flowers Infusion Kilic and Bagci (2013), Şenkardeş (2014) Lamiaceae Salvia tomentosa Mill. W Balsamic sage Aerial parts Infusion, Steam compress Tuzlact and Erol (1999), Tuzlact and Eryaşar-Aymaz (2001), Ertuğ et al. (2004, Sargin et al. (2015a), Güner and Selvi (2016), Özçelik et al. (2016), Bulut et al. (2017a), Guzel and Guzelsemme (2018)	Lamiaceae	Salvia officinalis L.	CW	golden sage, garden	Aerial parts	Infusion	Tanker et al. (1998), Ertuğ et al. (2004), Kalafatçılar and Kalafatçılar (2010), Cakilcioglu et al. (2011), Yeşilada (2012), Akan and Bakır-Sade (2015), Maranki and Maranki (2016), Kurt and Karaoğul (2018)
Lamiaceae Salvia sclarea L. W Clary sage, clary, clary wort branches, Lamiaceae Salvia syriaca L W Syrian sage Leaves, Flowers Infusion Kilic and Bagci (2013), Şenkardeş (2014) Lamiaceae Salvia tomentosa Mill. W Balsamic sage Aerial parts Infusion, Steam compress Tuzlacı and Eryaşar-Aymaz (2001), Eruğ et al. (2014) Sargin et al. (2013), Güzel and Güzelsemme (2018)	Lamiaceae	Salvia palaestina Benth.	W	Palestinian sage	Aerial parts	Infusion	Kocabas et al. (2017), Bulut et al. (2019),
Lamiaceae Salvia syriaca L W Syrian sage Leaves, Flowers Infusion Kilic and Bagci (2013), Şenkardeş (2014) Lamiaceae Salvia tomentosa Mill. W Balsamic sage Aerial parts Infusion, Steam compress Infusion, Steam compress Salvia tomentosa Mill. W Balsamic sage Aerial parts Infusion, Steam compress Salvia tomentosa Mill. W Balsamic sage Aerial parts Infusion, Steam compress Salvia trades (2014), Senkardeş (2014) Salvia tomentosa Mill. W Balsamic sage Aerial parts Infusion, Steam compress Salvia trades (2013), Şenkardeş (2014) Salvia tomentosa Mill. W Balsamic sage Aerial parts Infusion, Steam compress Salvia trades (2014), Crutig et al. (2004, Sargin et al. (2013, 2015a), Güner and Selvi (2016), Özçelik et al. (2016), Bulut et al. (2017a), Guzel and Guzelsemme (2018)	Lamiaceae	Salvia sclarea L.	W		branches,	Infusion	Tuzlacı and Doğan (2010),
					Leaves, Flowers		Eryaşar-Aymaz (2001), Ertuğ et al. (2004) Sargin et al. (2013, 2015a), Güner and Selvi (2016), Özçelik et al. (2016), Bulut et al. (2017a), Guzel and Guzelsemme
	Lamiaceae	Salvia verticillata L.	W	Lilac sage	Leaves	Infusion	

Families	Sc. names	W/ C/E	English names	Parts	Preparations	References
Lamiaceae	Salvia viridis L.	W	Horminum sage	Leaves, Flowers	Infusion	Paksoy et al. (2016), Güneş (2017)
Lamiaceae	Satureja cuneifolia Ten.	W	Apulian savory	Aerial parts	Infusion, Decoction	Ertuğ et al. (2004), Sargin et al. (2013, 2015a), Güneş (2017), Kartal and Güneş (2017)
Lamiaceae	Satureja hortensis L.	W	Summer savory	Aerial parts	Infusion	(2017) Ertuğ et al. (2004), Cakilcioglu et al. (2011), Kilic and Bagci (2013), Polat et al (2013), Tetik et al. (2013), Güneş (2017), Çiçek (2019), Olgun (2019)
Lamiaceae	Satureja thymbra L.	W	Thyme-leaved savory	Aerial parts, Flowering branches, Essential oil	Infusion, Spice, Lotion	Ertuğ et al. (2004), Nacakcı and Dutkuner (2015), Sargin (2015); Sargin et al. (2015a)
Lamiaceae	Satureja wiedemanniana (Avé-Lall.) Velen.	W	No English name	Aerial parts	Infusion	Cansaran and Kaya (2010), Han and Bulu (2015)
Lamiaceae	Sideritis arguta Boiss. & Heldr.	Е	No English name	Leaves, Flowers	Infusion	Akbulut et al. (2019), Yılmaz (2019)
Lamiaceae	Sideritis dichotoma Huter	Е	No English name	Aerial parts	Infusion	Cansaran and Kaya (2010)
Lamiaceae	Sideritis erythrantha Boiss. & Heldr.	E	No English name	Aerial parts	Infusion, Gargle	Ertuğ et al. (2004), Sargin (2015), Sargin et al. (2015b), Ozturk et al. (2017b)
Lamiaceae	Sideritis germanicopolitana Bornm.	E	No English name	Aerial parts	Infusion	Han and Bulut (2015), Günbatan et al. (2016)
Lamiaceae	Sideritis huber-morathii Greuter & Burdet	Е	No English name	Aerial parts	Infusion	Guzel and Guzelsemme (2018)
Lamiaceae	Sideritis leptoclada O. Schwarz & P.H.Davis	Е	No English name	Aerial parts	Infusion	Bulut et al. (2017a), Yılmaz (2019)
Lamiaceae	Sideritis libanotica Labill.	W	No English name	Leaves, Flowers	Infusion	Arıtuluk (2010), Akbulut et al. (2019)
Lamiaceae	<i>Sideritis libanotica</i> subsp. <i>linearis</i> (Benth.) Bornm.	W	No English name	Aerial parts	Infusion	Arıtuluk (2010), Nacakcı and Dutkuner (2015), Demirci and Özhatay (2012)
Lamiaceae	Sideritis montana L.	W	Mountain ironwort	Aerial parts	Infusion	Ertuğ et al. (2004), Paksoy et al. (2016), o zhatay et al. (2009)
Lamiaceae	Sideritis perfoliata L.	W	No English name	Aerial parts	Infusion	Bulut and Tuzlacı (2015), Kocabaş and Gedik (2016), Bulut et al. (2017a), Ozturl et al, (2017b), Guzel and Guzelsemme (2018)
Lamiaceae	<i>Sideritis rubriflora</i> Hub Mor.	Е	No English name	Aerial parts	Infusion, Gargle	Sargin (2015), Sargin et al. (2015b)
Lamiaceae	Sideritis scardica Griseb.	W	Shepherd's tea	Aerial parts	Infusion	Ertuğ et al. (2004), Özhatay et al. (2009), Güneş (2017)
Lamiaceae	Sideritis sipylea Boiss.	Е	No English name	Aerial parts	Infusion	Ertuğ et al. (2004), Sargin et al. (2013, 2015a)
Lamiaceae	Sideritis syriaca subsp. nusairiensis (Post) Hub Mor.	E	No English name	Aerial parts	Infusion	Şenkardeş (2014), Kocabaş and Gedik (2016), Guzel and Guzelsemme (2018)
Lamiaceae	Sideritis tmolea P. H. Davis	E	No English name	Aerial parts, Flowers	Infusion	Baytop (1999), Ertuğ et al. (2004), Arıtuluk (2010), Sargin et al. (2013, 2015a)
Lamiaceae	<i>Sideritis vulcanica</i> Hub Mor.	Е	No English name	Aerial parts	Infusion	Ertuğ et al. (2004), Polat (2019), Olgun (2019)
Lamiaceae	Stachys annua (L.) L.	W	Annual yellow	Aerial parts	Infusion	Şenkardeş (2014), Karaköse and Karaköse (2017)
Lamiaceae	Stachys lavandulifolia Vahl	W	Lamb's ear	Aerial parts	Infusion	Polat et al. (2013), Sargin (2015), Sargin and Büyükcengiz (2019), Polat (2019), Olgun (2019)
Lamiaceae	Teucrium chamaedrys L.	W	Midget	Aerial parts	Infusion	Tuzlaci (2006), Tuzlaci and Doğan (2010) Kaval et al. (2014)
Lamiaceae	<i>Teucrium chamaedrys</i> subsp. <i>sinuatum</i> (Celak.) Rech.f.	W	No English name	Aerial parts	Infusion	Polat et al. (2013), Kaval et al. (2014), Polat (2019)
Lamiaceae	Teucrium polium L.ª	W	Hulwort, felty germander, mountain germander	Aerial parts	Infusion	Tuzlacı and Erol (1999), Tuzlacı (2006), Koçyiğit and Özhatay (2006), Özhatay et al. (2009), Tuzlacı and Doğan (2010), Cakilcioglu et al. (2011), Kilic and Bagci (2013), Polat et al. (2013), Kaval et al. (2014), Şenkardeş (2014), Günbatan et al (2016), Dalar et al. (2018), Polat (2019), Bulut et al. (2019), Kılıç (2019), Çiçek (2019), Olgun (2019)
Lamiaceae	Thymbra capitata (L.) Cav.	W	Spanish oregano, cone-head thyme	Aerial parts, Flowering branches,	Infusion, Lotion, Spice	Ertuğ et al. (2004), Sargin (2015), Sargin et al. (2015a), Yılmaz (2019)
Lamiaceae	Thymbra sintenisii Bornm. & Azn.	W	No English name	Essential oil Aerial parts	Infusion	Ozturk et al, (2017) a, Bulut et al. (2019)
	& AZII. Thymbra spicata L.	W	Thyme spiked		Infusion, Lotion, Spice	

Families	Sc. names	W/ C/E	English names	Parts	Preparations	References
				Aerial parts, Flowers		Ertuğ et al. (2004), Tuzlacı (2006), Bulu and Tuzlacı (2013, 2015), Sargin et al. (2013, 2015a; 2015b), Özçelik et al. (2016), Sargin and Büyükcengiz (2019), Akan and Bakır-Sade (2015), Sargin (2015), Güner and Selvi (2016), Kocaba:
Lamiaceae	Thymus cilicicus Boiss. & Balansa	w	Cilician thyme	Aerial parts	Infusion	and Gedik (2016), Kılıç (2019) Tuzlacı (2006), Genç (2010), Gökçe (2014), Özçelik et al. (2016), İşler (2017
amiaceae	Thymus haussknechtii Velen.	E	No English name	Leaves	Infusion	Guzel and Guzelsemme (2018) Tuzlacı (2006), Genç (2010), Cakilcioglu et al. (2011), Kilic and Bagci (2013), Tet et al. (2013), Gökçe (2014), Paksoy et al
.amiaceae	Thymus kotschyanus Boiss. & Hohen.	W	No English name	Aerial parts	Infusion	(2016), Işler (2017) Tuzlacı (2006), Genç (2010), Cakilciogh et al. (2011), Polat et al. (2013), Kaval et al. (2014), Kocabaş and Gedik (2016), ler (2017), Kocabas et al. (2017), Polat
amiaceae	Thymus longicaulis C. Presl	W	Creeping thyme	Flowering branches, Aerial parts	Infusion	(2019), Bulut et al. (2019) Tuzlaci (2006), Genç (2010), Gökçe (2014), Günbatan et al. (2016), İşler (2017), Akbulut et al. (2019), Gürbüz et (2019)
.amiaceae	Thymus longicaulis subsp. chaubardii (Rchb.f.) Jalas	W	No English name	Aerial parts	Infusion	Ertuğ et al. (2004), Tuzlacı (2006), Ö zhatay et al. (2009), Arıtuluk (2010), Ge (2010), Bulut and Tuzlacı (2015), İşler (2017)
amiaceae	Thymus migricus Klokov & DesShost.	W	No English name	Leaves	Infusion	Ertuğ et al. (2004), Tuzlacı (2006), Gen (2010), Tuzlacı and Doğan (2010), Gün and Özhatay (2011), İşler (2017)
amiaceae	Thymus nummularius M. Bieb.	W	No English name	Flowering branches	Infusion	Ertuğ et al. (2004), Tuzlacı (2006), Gen (2010), İşler (2017), Karaköse and Karaköse (2017)
amiaceae	Thymus praecox subsp. jankae (Celak.) Jalas	W	No English name	Leaves	Infusion	Ertuğ et al. (2004), Tuzlacı (2006), Arıtuluk (2010), Genç (2010), Günbatar et al. (2016), İşler (2017)
Lamiaceae	Thymus revolutus Celak.	E	No English name	Aerial parts	Infusion	et al. (2010), siet (2017) Tuzlaci (2006), Genç (2010), Kocabas et al. (2017), Sargin and Büyükcengiz (2019)
Lamiaceae	Thymus sipyleus Boiss.	W	No English name	Aerial parts	Infusion	Tuzlaci (2006), Cansaran and Kaya (201 Genç (2010), Gökçe (2014), Şenkardeş (2014), Paksoy et al. (2016), Polat (201
amiaceae	Thymus transcaucasicus Ronniger	W	No English name	Whole parts	Infusion	Tuzlaci (2010), Faisto et al. (2010), Foiat (201 Tuzlaci (2020), Genç (2010), Güneş and Özhatay (2011), Gökçe (2014), İşler (2017)
Lamiaceae	Thymus zygioides Griseb.	W	No English name	Aerial parts, Flowering branches	Infusion	(2017) Tuzlacı (2006), Özhatay et al. (2009), Genç (2010), Sargin et al. (2013, 2015a Gökçe (2014), Bulut and Tuzlacı (2015), ler (2017)
Lamiaceae	Vitex agnus-castus L.	W	Chaste tree, Abraham's balm	Seeds	Decoction, Swallowing	Tuzlaci (2006), Akan and Bakır-Sade (2015), Sargin (2015), Güner and Selvi (2016), Demirci-Kayıran (2019)
amiaceae	Ziziphora capitata L.	W	No English name	Aerial parts	Infusion	Kilic and Bagci (2013), Kocabas et al. (2017), Kılıç (2019)
amiaceae	Ziziphora clinopodioides Lam.	W	Blue mint bush	Aerial parts	Infusion	Ertuğ et al. (2004), Tuzlacı and Doğan (2010), Sargin et al. (2013, 2015a)
lamiaceae	Ziziphora taurica M.Bieb.	W	No English name	Aerial parts	Infusion	Baytop (1999), Ertuğ et al. (2004), Sarg et al. (2013, 2015a)
Lamiaceae	Ziziphora taurica subsp. cleonioides (Boiss.) P.H. Davis	E	No English name	Aerial parts	Infusion	Ertuğ (2004), Ertuğ et al. (2004), Arıtul (2010), Sargin et al. (2013, 2015a)
Lamiaceae	Ziziphora tenuior L.	W	No English name	Aerial parts	Infusion	Ertuğ (2004), Sargin et al. (2013), Dalar et al. (2018)
Lauraceae	Laurus nobilis L.	CW	Laurel, true laurel, bay, royal bay, sweet bay, Grecian laurel	Leaves, Seeds	Infusion of the leaves with/ without quince leaves after drying and pulverizing, Decoction of the seeds	Tuzlacı (2006), Nacakcı and Dutkuner (2015), Kurt and Karaoğul (2018), Gürb et al. (2019), Köse (2019)
Leguminosae	Ceratonia siliqua L.	CW	Carob, carob tree	Fruits	Eaten raw, Boiling, Molasses	Kurt and Karaoğul (2018), Sargin and Büyükcengiz (2019)
Leguminosae	Glycyrrhiza glabra L.	CW	Licorice, liquorice	Leaves, Roots	Infusion after pulverizing	Özer et al. (2005), Saraç (2005), Genç (2010), Sargin et al. (2013, 2015a), Gök (2014), Kurt and Karaoğul (2018), Kılıç (2019)
Leguminosae	Trifolium repens L.	W	Dutch clover	Aerial parts	Infusion	Cakilcioglu et al. (2011), Kilic and Bage (2013), Ozturk et al, (2017b)
						<i>(</i> 1

Lythraceae Malvaceae Malvaceae Malvaceae Malvaceae	Punica granatum L. Alcea calvertii (Boiss.) Boiss.	CW				
Malvaceae Malvaceae			Pomegranate	Fruits	Eaten raw, Juice	Baytop (1999), Kocabaş and Gedik (2016 Demirci-Kayıran (2019)
Malvaceae		W	No English name	Aerial parts	Infusion, Decoction	Akan and Bakır-Sade (2015), Kılıç (2016 Ozturk et al, (2017a)
	Alcea excubita Iljin	W	No English name	Flowers, Leaves	Infusion	Tuzlacı and Doğan (2010), Kılıç (2016)
Ialvaceae	Alcea pallida (Willd.)	W	Hollyhock, eastern	Flowers, Fruits,	Infusion, Decoction	Arıtuluk (2010), Bulut et al. (2017a)
Ialvaceae	Waldst. & Kit.		hollyhock	Aerial parts		
	Alcea rosea L.	W	Garden hollyhock, rose mallow	Leaves, Flowers, Roots	Infusion	Şenkardeş (2014), Akgül et al. (2016), Demirci-Kayıran (2019)
Malvaceae	Alcea setosa (Boiss.) Alef.	W	Bristly hollyhock	Flowers, Fruits	Infusion	Akgul et al, (2018), Kılıç (2019)
/Jalvaceae	Alcea striata Alef.	W	No English name	Flower, Fruits	Infusion	Akgul et al, (2018), Kılıç (2019)
Ialvaceae	Althaea officinalis L.	CW	Common marsh	Buds, Flowers	Infusion	Baytop (1999), Genç (2010), Kalafatçılar and Kalafatçılar (2010), Sargin et al. (2015b), Demirci-Kayıran (2019)
Ialvaceae	Malva neglecta Wallr.	W	Cheeseplant, dwarf mallow	Aerial parts	Infusion, Decoction	Tuzlaci and Erol (1999), Cakilcioglu et a (2011), Kilic and Bagci (2013), Polat et a (2013), Tetik et al. (2013), Kaval et al. (2014), Şenkardeş (2014), Dalar et al. (2018), Olgun (2019)
Ialvaceae	Malva sylvestris (L.) Mill. ^a	w	Large-flowered	Aerial parts	Roasted with rice, radish,	Tuzlacı and Erol (1999), Özer et al. (200
			mallow, high mallow	Ĩ	onion and butter, Infusion	Özhatay et al. (2009), Polat et al. (2013) Nacakcı and Dutkuner (2015), Sargin et a (2015a), Dalar et al. (2018), Demirci-Kayıran (2019), Köse (2019)
Malvaceae	Tilia cordata Mill.	W	Bast, small-leaved	Leaves, Fruits	Decoction with cinnamon	Saraç (2005), Kalafatçılar and Kalafatçıl
			linden		and cloves	(2010), Gökçe (2014), Şenkardeş (2014) Akgül et al. (2016), Maranki and Maran (2016), İşler (2017), Yeşilyurt et al. (2017b)
falvaceae	Tilia platyphyllos Scop.	W	Broad-leaved lime	Flowers, Bracts	Infusion	Saraç (2005), Kalafatçılar and Kalafatçıl (2010), Bulut and Tuzlacı (2013), Gökçu (2014), Maranki and Maranki (2016), Bulut et al. (2017b), İşler (2017)
1alvaceae	Tilia rubra subsp. caucasica (Rupr.) V.Engl.	W	No English name	Flowers, Leaves, Barks	Infusion, Decoction	Saraç (2005), Tuzlaci (2006), Cansaran and Kaya (2010), Gökçe (2014), Bulut a Tuzlaci (2015), Güner and Selvi (2016), Uzun and Kaya (2016), Maranki and Maranki (2016), İşler (2017), Karaköse and Karahöse (2017), Köra (2012)
falvaceae	Tilia tomentosa Moench	CW	European white lime, silver lime, silver linden	Leaves, Flowers, Fruits, Barks, Bracts, Roots	Infusion, Decoction	and Karaköse (2017), Köse (2019) Tuzlacı and Tolon (2000), Tuzlacı and Eryaşar-Aymaz (2001), Saraçı (2005), Ö zhatay et al. (2009), Sargin et al. (2013) Gökçe (2014), Bulut and Tuzlacı (2015) Akgül et al. (2016), Maranki and Maran (2016), Bulut et al. (2017a), İşler (2017) Yeşilyurt et al. (2017a, 2017b), Guzel ar Guzelsemme (2018), Kurt and Karaoğul (2018), Gürbüz et al. (2019)
Ioraceae	Ficus carica L. ^a	CW	Fig, common fig	Fruits, Leaves	Eaten after drying, Infusion	Sargin et al. (2013, 2015a), Köse (2019)
Ioraceae	Morus alba L.	CW	White mulberry	Fruits	Syrup	Cakilcioglu et al. (2011), Şenkardeş (2014), Olgun (2019)
<i>Iyrtaceae</i>	Eucalyptus camaldulensis Dehnh.	CW	Murray red gum, red gum, river red gum, long-beak eucalyptus	Leaves, Essential oils	The 2% infusion is sweetened with honey and drunk 2–3 glasses a day. Medicinal bath, frankincense	Karamanoğlu (1977), Tanker et al. (1998 Baytop (1999), Ertuğ (2004), Saraç (2005), Genç (2010), Kalafatçılar and Kalafatçılar (2010), Ozturk et al. (2017a
Луrtaceae	Eucalyptus globulus Labill.	CW	Blue gum, southern blue gum	Leaves, Essential oils	The 2% infusion is sweetened with honey and drunk 2–3 glasses a day. Medicinal bath,	Karamanoğlu (1977), Tanker et al. (1998 Baytop (1999), Saraç (2005), Genç (2010 Kalafatçılar and Kalafatçılar (2010), Kur and Karaoğul (2018)
litrariaceae	Peganum harmala L.	W	Harmal piganum	Seeds	frankincense Infusion	Yeşilyurt et al. (2017a), Bulut et al. (2019
Dleaceae	Fraxinus ornus subsp. cilicica (Lingelsh.) Yalt.	Е	No English name	Stems, Barks	Infusion	Demirci-Kayıran (2019) Demirci and Özhatay (2012), Ozturk et a (2017a)
Dleaceae	Olea europaea L. ^a	CW	Olive, common olive	Fixed oils	Cataplasm with one tablespoon molasses, tarhana and flour	(2017a) Tuzlaci (2006), Nacakci and Dutkuner (2015), Sargin et al. (2015a), Köse (2019
Drchidaceae	Dactylorhiza osmanica (Klinge) P.F.Hunt & Summerh.	Е	No English name	Tubers	Infusion (with some milk after powdering)	Şenkardeş (2014), Sargin (2015), Sargin and Büyükcengiz (2019)
Orchidaceae	Orchis anatolica Boiss.	W	Orchid	Tubers	Infusion, Spice (after powdering)	Baytop (1999), Sargin (2015), Ozturk et (2017b)

Families	Sc. names	W/ C/E	English names	Parts	Preparations	References
Papaveraceae	Papaver rhoeas L.	W	Flanders poppy	Flowers	Infusion	Tanker et al. (1998), Ugulu et al. (2009), Bulut et al. (2017b)
Pedaliaceae	Sesamum indicum L.	CW	Sesame, common sesame	Seeds	Crushed and mixed with boiled grape juice, Eaten raw	Baytop (1999), Bağcı et al. (2016), Günes (2017)
Pinaceae	Abies cilicica (Antoine & Kotschy) Carrière	W	Spring grove, cilica fir, hunnewell	Cones, Resins, Buds, Branches	Decoction	Baytop (1999), Ozturk et al. (2017a)
Pinaceae	Pinus nigra J.F.Arnold	W	Black pine	Resins, Tars, Essential oils	Decoction, Medicinal bath, frankincense	Tanker et al. (1998), Arıtuluk (2010), Kalafatçılar and Kalafatçılar (2010), Cakilcioglu et al. (2011), Bağcı et al. (2016), Özçelik et al. (2016), Gürbüz et a (2019)
Pinaceae	Pinus sylvestris L.	CW	Redwood, Scots fir	Buds, Resins, Cones, Essential oils	Decoction, Medicinal bath, frankincense	Kalafatçılar and Kalafatçılar (2010), Karaköse and Karaköse (2017), Gürbüz et al. (2019)
Plantaginaceae	Plantago major L.ª	W	Rat's-tail plantain	Leaves	Infusion	Özhatay et al. (2009), Cakilcioglu et al. (2011), Olgun (2019)
Plantaginaceae	Plantago major subsp. intermedia (Gilib.) Lange	W	No English name	Aerial parts, Leaves	Infusion after drying	Arıtuluk (2010), Sargin et al. (2015a), Yeşilyurt et al. (2017a)
Polygonaceae	Portulaca oleracea L.	W	Common purslane, fatweed	Aerial parts	Eating raw, Boiling, Roasting	Şenkardeş (2014), Kılıç (2019), Köse (2019), Olgun (2019), Yılmaz (2019)
Polygonaceae	Rumex crispus L.	W	Curled dock	Roots	Cataplasm	Tuzlacı (2006), Arıtuluk (2010), Sargin et al. (2015a), Yeşilyurt et al. (2017a)
Polygonaceae	Rumex patientia L.	W	Garden patience	Leaves	Decoction	Tuzlacı (2006), Güneş and Özhatay (2011 Ozturk et al, (2017b)
Polygonaceae	Rumex scutatus L.	W	Shield dock	Leaves	Infusion	Tuzlacı (2006), Cansaran and Kaya (2010 Ozturk et al, (2017a)
Ranunculaceae	Adonis annua L.	W	Annual pheasant's eye	Flowers	Infusion after drying	Baytop (1999), Güneş (2017)
Ranunculaceae	Helleborus orientalis Lam.	W	Lenten-rose	Roots	Eaten raw	Tuzlacı and Tolon (2000), Koçyiğit and Özhatay (2006)
Ranunculaceae	Nigella arvensis L.	CW	Wild fennel, field fennel flower	Flowers, Seeds	Infusion after drying and crashing	Güneş (2017)
Ranunculaceae	Nigella sativa L.	CW	Black cumin	Seeds	Eating raw, Infusion after crashing	Bulut et al. (2017a), Kurt and Karaoğul (2018)
Rosaceae	Crataegus monogyna Jacq.	CW	Hawtorn, may	Fruits	Eaten raw, Infusion	Cakilcioglu et al. (2011), Şenkardeş (2014), Sargin et al. (2015a), Olgun (2019
Rosaceae	Crataegus orientalis Pall. ex M.Bieb.	CW	Oriental hawtorn	Fruits	Eaten raw, Infusion	Arıtuluk (2010), Polat et al. (2013), Ş enkardeş (2014), Ozturk et al, (2017b)
Rosaceae	Crataegus pentagyna Waldst. & Kit. ex Willd.	W	Small-flowered black hawtorn	Flowers	Infusion	Özhatay et al. (2009), Koçyiğit and Özhatay (2006)
Rosaceae	Cydonia oblonga Mill	CW	Quince	Leaves, Fruits	Infusion, Cataplasm (with some thyme and tarhana flour), Eaten raw	Cansaran and Kaya (2010), Bulut and Tuzlacı (2013), Polat et al. (2013), Sargir et al. (2013), Şenkardeş (2014), Özçelik et al. (2016), Paksoy et al. (2016), Uzun and Kaya (2016), Güneş (2017), Yeşilyur et al. (2017a, 2017b), Gürbüz et al. (2019) Köse (2019), Çiçek (2019), Olgun (2019)
Rosaceae	Eriobotrya japonica (Thunb.) Lindl.	CW	Loquat	Leaves	Infusion with Cydonia leaves and Tilia flowers	Baytop (1999), Gürbüz et al. (2019)
Rosaceae Rosaceae	Malus domestica Borkh. Mespilus germanica L. ^a	C CW	Apple Medlar, medlar tree	Fruits Leaves, Fruits	Eaten raw, Juice Infusion Eaten raw	Baytop (1999), Olgun (2019) Tuzlacı (2006), Özhatay et al. (2009), Ş enkardeş (2014), Köse (2019)
Rosaceae	Potentilla speciosa Willd.	W	No English name	Roots	Decoction	Demirci and Özhatay (2012), Ozturk et a (2017a), Güneş et al. (2018)
Rosaceae	Prunus avium (L.) L.	CW	Sweet cherry	Fruits stalks	Paste (from tarhana flour and rye seeds, honey or molasses)	Sargin et al. (2015a), Çiçek (2019), Gürbi et al. (2019)
Rosaceae	Prunus cerasifera Ehrh.	CW	Cherry plum	Fruits	Eaten raw, Infusion, Decoction	Özhatay et al. (2009), Tetik et al. (2013) Çiçek (2019)
Rosaceae	Prunus laurocerasus L.	W	Laurel cherry	Leaves	Infusion with Cydonia leaves	Baytop (1999), Bulut (2016), Gürbüz et a (2019)
Rosaceae	Prunus mahaleb L.	CW	Mahaleb cherry	Leaves	Infusion	Baytop (1999), Bulut and Tuzlacı (2013) Bulut et al. (2019)
Rosaceae	Prunus spinosa L.	W	Sloe, blackthorn	Fruits	Eaten raw, Decoction	Özhatay et al. (2009), Yeşilyurt et al. (2017b)
Rosaceae	$\textit{Rosa} \times \textit{damascena}$ Herrm.	CW	Rose, damask rose	Fruits	Infusion	Baytop (1999), Ozturk et al, (2017a), Guzel and Guzelsemme (2018)
Rosaceae	$\textit{Rosa} \times \textit{dumalis}$ Bechst.	CW	Glaucous northern dog rose	Fruits, Leaves	Decoction, Infusion	Polat et al. (2013), Polat (2019), Olgun (2019)
Rosaceae Rosaceae	Rosa boissieri Cr.p. ^a Rosa canina L. ^a	W CW	Rose Dog rose, briar rose, common briar	Leaves, Fruits Fruits, Leaves, Flowers, Petals, Roots, Stems	Infusion Decoction Eaten raw, Infusion, Decoction, Jam, Marmalate	Tuzlacı (2006), Olgun (2019) Tuzlacı and Erol (1999), Saraç (2005), Koçyiğit and Özhatay (2006), Özhatay et al. (2009), Ugulu et al. (2009), Genç (2010), Kalafatçılar and Kalafatçılar

Families	Sc. names	W/ C/E	English names	Parts	Preparations	References
						(2010), Tuzlacı and Doğan (2010), Cakilcioglu et al. (2011), Güneş and Özhatay (2011), Demirci and Özhatay (2012), Yeşilada (2012), Bulut and Tuzlacı (2013), Kilic and Bagci (2013), Polat et al (2013), Sargin et al. (2013, 2015a; 2015b), Tetik et al. (2013), Kaval et al. (2014), Şenkardeş (2014), Bulut and Tuzlacı (2015), Nacakcı and Dutkuner (2015), Akgül et al. (2016), Bağcı et al. (2016), Bulut (2016), Güner and Selvi (2016), Ozturk et al. (2017a), Paksoy et al (2017a, 2017b), Ergül-Bozkurt and Terzioğlu (2017), Karaköse and Karaköse (2017), Yeşilyurt et al. (2017b), Dalar et al (2018), Güneş et al. (2017b), Guzel and Guzelsemme (2018), Polat (2019), Akbulut et al. (2019), Çiçek (2019),
P						Demirci-Kayıran (2019), Gürbüz et al. (2019), Kılıç (2019), Köse (2019), Sargin and Büyükcengiz (2019)
Rosaceae	Rosa hemisphaerica Herrm.	W	Sulphur rose	Fruits	Eaten raw, Decoction	Şenkardeş (2014), Uzun and Kaya (2016)
Rosaceae Rosaceae	Rosa xanthina Lindl. Rubus canescens DC.	w W	Yellow rose Woolly blackberry	Fruits Leaves	Decoction, Jam Infusion	Güneş and Özhatay (2011) Özhatay et al. (2009), Kalafatçılar and Kalafatçılar (2010), Polat et al. (2013), Polat (2019), Akbulut et al. (2019)
Rosaceae	Rubus sanctus Schreb.	W	Holy bramble	Fruits, Roots, Flowers	Eaten raw or after drying, Decoction, Infusion, Jam, Marmalate	Ertuğ (2007), Kalafatçılar and Kalafatçılar (2010), Şenkardeş (2014), Sargin et al. (2015a), Güneş et al. (2018), Kılıç (2019), Çiçek (2019), Olgun (2019)
Rutaceae	Citrus spp.	CW	Oranges, lemons, grapefruits, pomelos, limes	Fruits, Pericarps	Dropped in teas and soups, Juice (sweetened with sugar), Gargle, Eaten fresh, Jam, Marmalade, Hot mush (externally)	Baytop (1999), Ertuğ (2004), Saraç (2005), Genç (2010), Sağıroğlu et al, (2013), Gökçe (2014), Akan and Bakır-Sade (2015), Gürbüz et al. (2019), Köse (2019)
Sapindaceae	Aesculus hippocastanum L.	CW	Horse-chestnut, conker tree	Seeds	Peeled, minced, then swallowed	Baytop (1999), Gürbüz et al. (2019), Köse (2019)
Scrophulariaceae	Scrophularia chrysantha Jaub. & Spach	W	Figwort	Whole parts	Decoction after drying	Güneş and Özhatay (2011)
Solanaceae	Physalis alkekengi L.	W	Bladder cherry	Fruits	Eaten raw, Decoction	Karaköse and Karaköse (2017), Ozturk et al. (2017b)
Urticaceae	Urtica dioica L.	W	Stinging nettle, perennial nettle, tall nettle, common nettle	Aerial parts (without flowering)	Infusion	Tuzlaci and Erol (1999), Kilic and Bagci (2013), Polat et al. (2013), Özer et al. (2005), Tetik et al. (2013), Kaval et al. (2014), Şenkardeş (2014), Sargin et al. (2015a), İşler (2017), Ozturk et al, (2017a), Yeşilyurt et al. (2017a, 2017b), Kılıç (2019)
Urticaceae	Urtica urens L.	W	Small nettle	Aerial parts	Infusion	Tuzlacı and Erol (1999), Özer et al. (2005) Cakilcioglu et al. (2011), Şenkardeş (2014), İşler (2017), Yeşilyurt et al. (2017b)
Violaceae	Viola sieheana W.Becker	W	No English name	Flowers	Infusion	Özhatay et al. (2009), Karaköse and Karaköse (2017)
Violaceae Vitaceae	Viola suavis M.Bieb. Vitis vinifera L.	W CW	Russian violet Common grapevine, grapevine, table grape	Aerial parts Fruits, Seeds	Infusion Eaten raw or dried, Cataplasm (with tarhana flour), Molasses	Ergül-Bozkurt and Terzioğlu (2017) Tuzlacı (2006), Polat et al. (2013), Sargin et al. (2013, 2015a), Kılıç (2019), Köse (2019)

W: Wild plans, C: Cultured plants, WC: Wild and cultured plants, E: Endemic plants.

Boldly highlighted taxa (which are 189 in total and their anti-influenza effects have not been investigated experimentally yet).

^a The plants that were also identified to be used in the treatment of malaria.

35 (15.6%) taxa found between the investigation results in the world literature and ethnobotanical results of the study was found to be 92.9%. This result may prove the fact that for centuries, the locals have been equally justified in their preferences of plant usage.

3.5. Comparative evaluation of active compounds

Taxa containing quercetin, which has a typical polyphenol structure

with anti-influenza activity, are *Hypericum perforatum, Morus alba* and *Papaver rhoeas* (Kim et al., 2010; Liu et al., 2016; Kim and Chung, 2018) (Table 4). It is not accidental that we detected quercetin and chlorogenic acid as the most common active gradients in our screening records, because these compounds are found to be the most effective compounds used in the treatment of influenza. Supporting these findings, Kumar et al. (2003) stated in a study of mice that quercetin (Fig. 3A) may be useful as a drug to reduce oxidative stress caused by influenza virus

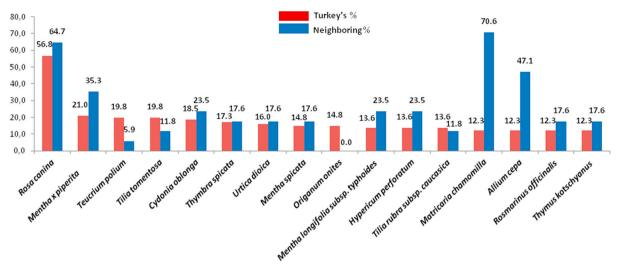


Fig. 2. The most frequently cited plants in Turkey and neighboring countries.

infection in the lungs, and to protect them from the toxic effects of free radicals. In another study, Wu et al. (2016) stated that quercetin, which shows inhibitory activity in the early stage of influenza infection, offers a future therapeutic option for developing effective, safe and affordable natural products for the treatment and prophylaxis of influenza virus infections. Moreover, Nile et al. (2020), in an investigation of the antiviral and cytotoxic effects of quercetin 3-glucoside (Q3G) from *Dianthus superbus*, Q3G (Fig. 3B) found that this substance showed strong antiviral activity against influenza A and B viruses. Therefore, they emphasized that it could be developed and used as a natural anti-influenza drug.

On the other hand, chlorogenic acid (CHA) is a caffeoylquinic acid constituent (Fig. 3C) found in many vegetables and fruits traditionally used in Turkish folk medicine, such as *Cydonia oblonga, Crataegus monogyna, Morus alba, Hypericum perforatum, Eucalyptus globules* (Baytop, 1999; Ding et al., 2017; Kim and Chung, 2018). Indeed, many researchers including Ding et al. (2017) and Ren et al. (2019) have pointed out that CHA acts as a neuraminidase blocker to inhibit influenza A virus at both *in vitro* and *in vivo* levels, thus they stated that CHA is potentially beneficial in the treatment of influenza.

Among the researches, the taxa containing the most active compounds in terms of anti-influenza activity were Glycyrrhiza glabra (11 chemicals with 31.4% out of the 35), Papaver rhoeas (7; 20.0%), Morus alba (5; 14.3%) and Punica granatum (4; 11.4%) (Table 4). Glycyrrhiza glabra (licorice) is among the oldest and most popular traditional herbal medicines worldwide (Grienke et al., 2014). Also, its roots are one of the most frequently used parts for treating respiratory tract infections in Turkish folk medicine (Baytop, 1999; Ertuğ, 2004). Hence, the roots may have appeared to have the greatest number of active ingredients in the screening. This result overlaps with the findings of Grienke et al. (2014) because they had emphasized that the accumulation of the plant components exhibits 3D similarities to known flu Neuraminidase inhibitors (which are key enzymes in viral replication and the first-line drug target to fight influenza) according to their basis of a shape-focused virtual screening. Therefore, this finding may be pointing out that this plant is more effective and specific than other taxa in terms of anti-influenza activity.

3.6. Ecotic plants

In addition, 9 medicinal exotic herbs were detected to have been traditionally used in the treatment of influenza and sold in herbal and public markets. *Zingiber officinale* (ginger), *Curcuma longa* (turmeric), *Syzygium aromaticum* (cloves), *Piper nigrum* (black pepper) and *Cinnamomum verum* (cinnamon) are examples of these plants. Information on

which parts, methods, and how often these plants are used in flu treatment is given in Table 5. The citrus species presented in Table 3 are actually exotic species. For several centuries, they have mainly exhibited a distribution in the Aegean and Mediterranean coasts in Turkey's flora. *Citrus limon* (lemon), *C. sinensis* (orange), *C. reticulata* (tangerine), *C. paradisi* (grapefruit) and *C. x aurantium* (citrus) are among these types. *Eucalyptus camaldulensis* and *E. globulus* (Eucalyptus trees), another plant that has settled in the flora, are of Australian origin and have been used in forestry, roadside landscaping, drying of the marshes and folk medicine practices, such as combating malaria, since the Ottoman era (Özgün, 2013).

The point we should especially emphasize here is that, while herbal products to be released for the treatment of influenza are determined by World Health Organisation (WHO) and the European Phytotherapy Scientific Cooperative (ESCOP), and controlled by the Turkish government, these standard practices are not yet available for fresh or dried plant taxa that are traditionally consumed and sold in public markets and herbalist shops in Turkey. Besides, it can never be ignored that medicinal plants are very successful in preventing and treating influenza if used according to the prescriptions specified in their pharmacopoeia. Thus, it is necessary to record traditional-empirical practices with proven trial-and-error methods urgently, to demonstrate their activities and active ingredients *in vitro* or *in vivo* studies, and to enlighten the public by adding optimal tariffs to their pharmacopoeia by the relevant official standard institutions.

In our study, it was also determined that 27 endemic plants were used effectively in influenza treatment and collected from nature. The unconscious collection of endemic and endangered species in the red list of the International Association for Nature Conservation (IUCN) should be more carefully monitored using laws, media and educational tools and methods, and the necessary precautions should be urgently taken.

4. Conclusion

Although the first choice for influenza control and reducing the effects of epidemics is a vaccine, it is also known that it is not the fastest and most effective option since modifications in viral proteins require annual adaptation of the influenza vaccine formulation, as noted by Nachbagauer and Palese (2020). Considering the side effects and complications of antiviral medicines, the search for more effective remedies for fast-spreading pandemic influenza strains continues intensively all over the world today.

Due to their easy production, low cost, water-solubility, low toxicity and selective effects, medicinal plants, especially herbal essential oils and antiviral compounds found in their aqueous extracts are the most

Plant species	Active compounds identified (and used parts)	Mechanism of action	References
lcea rosea L.	Not specified (Aerial parts)	Elicits antiviral innate immune responses in serum, bronchoalveolar lavage fluid, small intestinal fluid, and the lungs	Kim et al. (2018)
llium cepa L.	Not specified (Bulbs)	Decreases Hemagglutination Assay (HA) titers and destroys the avian influenza virus subtype H9N2, and the propagation of the virus	Ahmadi et al. (2018)
Allium sativum L.	Allicin (Bulbs)	Inhibits viral nucleoprotein synthesis and polymerase activity	Chavan et al. (2016),
Grataegus monogyna Jacq.	Chlorogenic acid (Fruits)	Inhibits neuraminidase activity and blocks the release of newly formed virus particles from infected cells	Ding et al. (2017)
ydonia oblonga Mill	Chlorogenic acid, 3-Caffeoylquinic acid (Fruits)	Inhibit influenza viral activity and no effect on hemagglutination inhibition	Hamauzu et al. (2005)
ucalyptus camaldulensis Dehnh.	Not specified (Leaves)	Inhibit virus replication completely	Sadatrasul et al. (2017)
ucalyptus camaldulensis Dehnh.	1,8-cineole (Leaves, Essential oil)	Increase the production of influenza-specific serum immunoglobulin (Ig) G2a antibodies, stimulate mucosal secretive IgA (s-IgA) responses at the nasal cavity, improve the expression of respiratory tract intraepithelial lymphocytes (IELs) in the upper respiratory tract, and promote dendritic cell (DC) maturation and the expression of co-stimulatory molecules	Li et al. (2017)
ucalyptus camaldulensis Dehnh.	Mentofin (Leaves, Essential oil)	Inactivate Avian Influenza Virus (AIV)	Barbour et al. (2010)
čucalyptus globulus Labill.	1,8-cineole (Leaves, Essential oil)	Increase the production of influenza-specific serum immunoglobulin (Ig) G2a antibodies, stimulate mucosal secretive IgA (s-IgA) responses at the nasal cavity, improve the expression of respiratory tract intraepithelial lymphocytes (IELs) in the upper respiratory tract, and promote dendritic cell (DC) maturation and the expression of co-stimulatory molecules	Li et al. (2017)
ucalyptus globulus Labill.	Mentofin (Leaves, Essential oil)	Inactivate Avian Influenza Virus (AIV)	Barbour et al. (2010)
ucalyptus globulus Labill.	Citronellol and Eugenol (Leaves, Essential oil) 1,8-Cineole and α -Thujone (Leaves)	Inhibits the hemagglutinin activity, but not the Neuraminidase activity	Vimalanathan an Hudson (2014)
lycyrrhiza glabra L.	3,4-dihydro-8,8-dimethyl-2H,8H-benzo dipyran-3-ol, Biochanin B, Glabrol, Glabrone, Hispaglabridin B, Licoflavone B, Licorice glycoside B, Licorice glycoside E, Liquiritigenin, Liquiritin, Prunin (Roots)	Inhibit Neuraminidase (NA) activity	Grienke et al. (2014)
lypericum perforatum L.	Hypericin (Flowers)	Inhibits virus-induced cytopathic effect; ie: Lung consolidation and lessening of lung virus titers.	Pu et al. (2009)
lypericum perforatum L.	Isoquercetin (Flowers)	Inhibit the replication of both influenza A and B viruses at the lowest effective concentration	Kim et al. (2010)
lypericum perforatum L.	Chlorogenic acid and Quercetin (Flowers)	Taken together, it was proposed that chlorogenic acid and quercetin could be employed as the effective lead compounds for anti-influenza A H1N1 due to having strong binding abilities with neuraminidase.	Liu et al. (2016)
<i>Malus domestica</i> Borkh.	5-Caffeoylquinic acid (Fruits)	Inhibit influenza viral activity and no effect on hemagglutination inhibition	Hamauzu et al. (2005)
latricaria chamomilla L.	Borneol (Flowers-Essential oil)	Inhibit the replication of the influenza virus A (H1N1)	Sokolova et al. (2017)
Ielissa officinalis L.	Not specified (Leaves)	Inhibit the HA (hemagglutinin) activity, but not the NA (Neuraminidase) activity	Jalali et al. (2016
Ielissa officinalis L.	Not specified (Leaves)	Inhibit replication of AVI through the different virus replication phase, especially throughout the direct interaction with the virus particles	Pourghanbari et a (2016)
Ielissa officinalis L.	Tannin (Leaves)	Aqueous extracts of the melissa plant blocked hemadsorption by parainfluenza viruses, but the tannin of this plant has no effect on influenza A and B viruses in hemagglutination and hemadsorption.	Kucera and Herrmann (1967)
1entha x piperita L. 1entha x piperita L.	Menthone and Pulegone (Leaves) Mentofin (Leaves, Essential oil)	Show good antiviral effects in infected mice. Inactivate Avian Influenza Virus (AIV)	Qi et al. (2012) Barbour et al. (2010)
lorus alba L.	Cyanidin-3-rutinoside, Rutin, Cyanidin-3-glucoside, Quercetin, Chlorogenic acid (Fruit juice and seeds)	Exhibit 1.3 log inhibition in the pre- and cotreatment of the virus against FL04, a type B virus. Also exhibited significant DPPH radical scavenging and ferric ion-reducing activities in a dose- dependent manner.	Kim and Chung (2018)
ligella sativa L.	Not specified (Seeds)	Enhance immune responsiveness and suppress pathogenicity of influenza viruses in turkeys	Umar et al. (2010
lea europaea L.	Not specified (Leaves)	Blokes the receptor site of the viruses	Mehmood et al. (2018)
Olea europaea L.	Not specified (Leaves)	Shows significant antiviral activity. Olive oil was included in formulations to ameliorate its potential cytotoxic effects.	Vimalanathan an Hudson (2012)
Olea europaea L.	Not specified (Fruits)	Both in influenza A/H1N1 and HRV14, replication cycle and progeny virus production were significantly decreased after the	Tseliou et al. (20)

Plant species	Active compounds identified (and used parts)	Mechanism of action	References
		treatment with CAPeo (An essential oil combination based on three aromatic plants (<i>Thymbra capitata, Origanum dictamnus</i> and <i>Salvia fruticosa</i> in extra-virgin olive oil)	
Origanum vulgare L	β -carotene and Linoleic acid (Aerial parts)	Decrease influenza virus activation by inhibiting the hemagglutination	Mancini et al. (2009)
Origanum vulgare L.	Carvacrol (Essential oil)	Shows significant antiviral activity. Olive oil was included in formulations to ameliorate its potential cytotoxic effects.	Vimalanathan and Hudson (2012)
Driganum vulgare L.	Not specified (Essential oil) Linalool (Essential oil) Linalool (Essential oil)	Reduce visible cytopathic effects of influenza A/WS/33 virus activity by $> 52.8\%$.	Choi (2018)
Papaver rhoeas L.	Kaempferol-3-sophoroside, Kaempferol-3-neohesperidoside, Kaempferol-3-sambubioside, Kaempferol-3-glucoside, Quercetin-3-sophoroside, Luteolin, Chelianthifoline (Pollen)	Display noncompetitive inhibition of H3N2 neuraminidase and reduce the severity of virally induced cytopathic effects	Lee et al. (2016)
Peganum harmala L. Pimpinella anisum L.	Not specified (Seeds) Not specified (Essential oil) Linalool (Essential oil) Linalool	Inhibit cytopathic effect of influenza virus Reduce visible cytopathic effects of influenza A/WS/33 virus	Moradi et al. (2017 Choi (2018)
Portulaca oleracea L.	(Essential oil) Not specified (Aerial parts)	activity by $> 52.8\%$. Suppress the production of circulating H1N1 and H3N2 and inhibit the binding of virus to cells and decrease the viral load within 10 min to prevent viral infection	Li et al. (2019)
Punica granatum L. Punica granatum L.	Not specified (Seeds) Ellagic acid, Caffeic acid, Luteolin, and Punicalagin (Fruit juice)	Inhibit cytopathic effect of influenza virus Suppress replication of influenza A virus and inhibit viral RNA replication and agglutination of chicken red blood cells by influenza virus	Moradi et al. (2017 Haidari et al. (2009)
Salvia fruticosa Mill.	Not specified (Aerial parts-Essential oil)	Both in influenza A/H1N1 and HRV14, replication cycle and progeny virus production were significantly decreased after the treatment with CAPeo (An essential oil combination based on three aromatic plants (<i>Thymbra capitata, Origanum dictamnus</i> and <i>Salvia fruticosa</i> in extra-virgin olive oil)	Tseliou et al. (2019
Salvia officinalis L.	Citronellol and Eugenol (Leaves, Essential oil) 1,8-Cineole and $\alpha\text{-Thujone}$ (Leaves)	Inhibits the hemagglutinin activity, but not the Neuraminidase activity	Vimalanathan and Hudson (2014)
Salvia sclarea L.	Not specified (Essential oil) Linalool (Essential oil) Linalool (Essential oil)	Reduce visible cytopathic effects of influenza A/WS/33 virus activity by $> 52.8\%$.	Choi (2018)
Sambucus nigra L.	Not specified (Fruits)	Reduce hemagglutination and inhibit the replication of human influenza viruses	Zakay-Rones et al. (1995)
Sambucus nigra L.	Not specified (Fruits)	Reduce visible cytopathic effects and inhibit at an early point in infection, probably by rendering the virus non-infectious	Chen et al. (2014)
Sambucus nigra L.	Not specified (Fruits)	Decrease virus titer and inhibit viral protein synthesis or virus particle release.	Shahsavandi et al. (2017) Kinoshita et al.
Sambucus nigra L.	Not specified (Fruits)	Suppress viral replication in the bronchoalveolar lavage fluids and increase the level of the IFV-specific neutralizing antibody in the serum	(2012)
Sambucus nigra L.	Not specified (Fruits)	Exhibit a specific neuraminidase-inhibiting effect	Krawitz et al. (2011)
Gilybum marianum (L.) Gaertn.	Silymarin (Seeds)	Reduces cytopathic effect (CPE) and inhibits viral mRNA synthesis with no cytotoxicity	Song and Choi (2011)
Thymbra capitata (L.) Cav.	Carvacrol (Essential oil)	Shows significant antiviral activity. Olive oil was included in formulations to ameliorate its potential cytotoxic effects.	Vimalanathan and Hudson (2012)
l'hymbra capitata (L.) Cav.	Apigenin, Thymol (Aerial parts-Essential oil)	Both in influenza A/H1N1 and HRV14, replication cycle and progeny virus production were significantly decreased after the treatment with CAPeo (An essential oil combination based on three aromatic plants (<i>Thymbra capitata, Origanum dictamnus</i> and	Tseliou et al. (2019
Urtica dioica L.	Lectin (Roots)	Salvia fruticosa in extra-virgin olive oil) Inhibit mannosidases in host cells rendered the progeny viruses more sensitive to the mannose-binding agents and even to the N- acetylglucosamine-binding Urtica dioica agglutinin	Van der Meer et al. (2007)
Vitis vinifera L.	Not specified (Fruits)	Exhibit the prevention of the virus infectivity and the antioxidant activities (DPPH scavenging capacity and	Bekhit et al. (2011)
Cota tinctoria (L.) J. Gay ^a	Not specified (Aerial parts)	superoxide anion radical scavenging capacity) No correlation was found between antiviral activity and fatty acid contents of the extracts.	Orhan et al. (2009)
Gay Ficus carica L. ^a	Not specified (Fruits)	The results indicated that the prepared emulsions could elicit a little degree of immunity, but they could not inhibit the	Najjari et al. (2015
Olea europaea L. ^a	Not specified (Fruits)	anamnestic response and infection. The results indicated that the prepared emulsions could elicit a little degree of immunity, but they could not inhibit the enormous and infection	Najjari et al. (2015
Origanum acutidens (HandMazz.) Ietsw. ^a	Carvacrol (Flowers-Essential oil)	anamnestic response and infection. None of the extracts inhibited the reproduction of influenza A/ Aichi virus in MDCK cells	Sökmen et al. (2004)
Rosmarinus officinalis	Carnosic acid (Aerial parts)	Inhibit both A- and B- type hRSV, while it does not affect the replication of influenza A virus	Shin et al. (2013)
L. Teucrium polium L. ^a	Not specified (Aerial parts)	No significant effects on influenza virus infectivity	Derakhshan et al. (2015)

^a The taxa that have no significant result for virus inactivation.

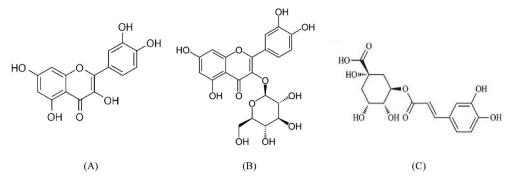


Fig. 3. The chemical structures of quercetin (A), quercetin 3-glucoside (B) and chlorogenic acid (C).

Table 5

Families	Sc. Names	Local names	English names	Parts	Preparations	Homeland	References
Combretaceae	Terminalia chebula Retz.	Kara halile, karahalile	Black myrobalan	Unripe Fruits	Decoction or infusion (after pulverizing)	South Asia	Baytop (1999), Akan and Bakır-Sade (2015)
Lauraceae	Cinnamomum verum J.Presl	Tarçın, darçın	Cinnamon, true cinnamon tree	Bark	Decoction or infusion (after pulverizing) with/without cloves	South and Southeast Asia	Baytop (1999), Kocabaş and Gedik (2016), Gürbüz et al. (2019)
Lythraceae	Lawsonia inermis L.	Kına, kına otu	Hina, henna tree, mignonette tree, Egyptian privet	Leaves	Infusion of 1% is used in the treatment of lung inflammation. To reduce fever in infants, it is mixed with dried mint, honey and eggs and applied externally to the baby's chest and back.	Northeast Africa	Baytop (1999), Günbatan et al. (2016), Demirci-Kayırar (2019)
Myrtaceae	Syzygium aromaticum (L.) Merr. & L.M. Perry	Karanfil	Cloves	Flower buds, Essential oil	Pastille, Infusion, Frankincense	Maluku Islands	Baytop (1999), Sargin et al. (2013)
Piperaceae	Piper nigrum L.	Kara biber, karabiber	Black pepper	Unripe Fruits	Infusion prepared with mint (<i>Mentha</i> \times <i>piperita</i>) is consumed after the addition of honey.	India	Baytop (1999), Güneş (2017) Gürbüz et al. (2019)
Rubiaceae	Cinchona pubescens Vahl	Kınakına, kınakına ağacı	Red cinchona, quina	Bark	15–30 g of liqueur or wine, containing sulfate salts, is drunk 3 times a day.	Central and South America	Baytop (1999)
Zingiberaceae	Zingiber officinale Roscoe	Zencefil	Ginger	Rhizomes	Dried and pulverized rhizomes are used as an infusion or eaten by mixing with honey	South Asia	Baytop (1999), Sargin et al. (2013), Akan and Bakır-Sade (2015), Kocabaş and Gedik (2016), Gürbüz et al. (2019), Demirci-Kayıran (2019)
Zingiberaceae	Alpinia officinarum Hance	Havlıcan, havlucan	Lesser galangal	Rhizomes	Decoction or infusion (after pulverizing)	Southeast Asia	Baytop (1999), Sargin et al. (2013), Akan and Bakır-Sade (2015), Kurt and Karaoğul (2018)
Zingiberaceae	Curcuma longa L.	Zerdeçal, Hint safranı, safran kökü, sarıboya, zerdeçav	Turmeric	Rhizomes	Decoction or infusion (after pulverizing) with/without lemon and zingiber. Eaten a coffee spoonful with some honey, twice a day	Indian subcontinent and Southeast Asia	Baytop (1999), Akan and Bakır-Sade (2015)

studied natural ingredients in recent times (Grienke et al., 2009). Therefore, natural products such as traditional herbs show great promise in the development of potentially effective new antiviral drugs. Particularly, recent studies on phytochemicals, such as quercetin, chlorogenic acid, mentofin, and linalool abundantly found in many plants and vegetables, eliminate the efforts and huge costs of finding lots of antiviral vaccines that need to be renewed every year and allow us to be more optimistic about the successful management of the next influenza outbreaks.

Turkey has remarkable potential for serious research on this topic due to having vast ethnomedicinal experience and the richest flora of Europe and the Middle East. This study, conducted in this regard, is the first nationwide ethnomedical screening study conducted on flu treatment with plants in Turkey. In particular, we would like to emphasize that the most common detected genus members, such as *Sideritis* (16 taxa; 7.1%), *Salvia* (12; 5.4%), *Thymus* (12; 5.4%), and *Origanum* (10; 4.5%) may be more efficient in terms of the anti-influenza targeting than other genera for the interest of the sectors that are researching new natural drug sources.

Through this study, we strongly recommend these 35 (15.6%) plants, which have proved their high anti-influenza activities and inhibition potentials in the experimental studies, to be subject to clinical research and for widespread use in the near future. Also, with 189 (84.4%) taxa detections that have not been investigated yet, it is an important resource for both national and international pharmacological researchers. Clinical research and evaluation studies required for standard compliance for human use, starting especially with the fifteen plant taxa whose use records against both malaria and influenza were presented in this study, can be begun. With a possible mass production of one or more malaria-like drugs, a significant contribution can be provided to the indigenous people living in that region and to the national economy. Therefore, more experimental studies are urgently needed to understand

the true value of these plants. Based on the data to be obtained, we believe that the future extension of anti-influenza studies, including plant taxa that are frequently used in Turkish folk medicine, would be a more effective option.

References

- Adem, S., Eyupoglu, V., Sarfraz, I., Rasul, A., Ali, M., 2020. Identification of Potent COVID-19 Main Protease (Mpro) Inhibitors from Natural Polyphenols: An in Silico Strategy Unveils a Hope against CORONA. Preprints 46 (3), 1–16. https://doi.org/ 10.20944/preprints202003.0333.v1.
- Ahmadi, S., Rajabi, Z., Marandi, M.V., 2018. Evaluation of the antiviral effects of aqueous extracts of red and yellow onions (Allium cepa) against avian influenza virus subtype H9N2. Iran. J. Vet. Sci. Technol. 2 (19), 23–27. https://doi.org/ 10.22067/veterinary.v2i10.74060.
- Ahmed, H.M., 2016. Ethnopharmacobotanical study on the medicinal plants used by herbalists in Sulaymaniyah Province, Kurdistan, Iraq. J. Ethnobiol. Ethnomed. 12 (8), 1–17. https://doi.org/10.1186/s13002-016-0081-3.
- Akgül, G., Yılmaz, N., Celep, A., Celep, F., Çakılcıoğlu, U., 2016. Ethnobotanical purposes of plants sold by herbalists and folk bazaars in the center of Cappadocica (Nevşehir, Turkey). Indian J. Tradit. Knowl. 15 (1), 103–108.
- Akan, H., Bakır-Sade, Y., 2015. Kâhta (Adıyaman) merkezi ve Narince köyü'nün etnobotanik açıdan araştırılması. Bitlis Eren Univ. J. Sci. Technol. 4 (2), 219–248. https://doi.org/10.17798/beufen.47724.
- Akbulut, S., Karaköse, M., Özkan, Z.C., 2019. Traditional uses of some wild plants in kale and acipayam provinces in denizli. Univ. J. For. Fac. 19 (1), 72–81. https://doi.org/ 10.17475/kastorman.543529.
- Akgul, A., Akgul, A., Senol, S.G., Yildirim, H., Secmen, O., Dogan, Y., 2018. An ethnobotanical study in Midyat (Turkey), a city on the silk road where cultures meet. J. Ethnobiol. Ethnomed. 14 (12), 1–18. https://doi.org/10.1186/s13002-017-0201-8.
- Alachkar, A., Jaddouh, A., Elsheikh, M.S., Bilia, A.R., Vincieri, F.F., 2011. Traditional medicine in Syria: folk medicine in Aleppo governorate. Natl. Prod. Commun. 6 (1), 79–84. https://doi.org/10.1177/1934578X1100600119.
- Alaoui-Jamali, M., 2010. Alternative and Complementary Therapies for Cancer: Integrative Approaches and Discovery of Conventional Drugs. Springer Science & Business Media.
- Alzweiri, M., Al Sarhan, A., Mansi, K., Hudaib, M., Aburjai, T., 2011. Ethnopharmacological survey of medicinal herbs in Jordan, the Northern Badia region. J. Ethnopharmacol. 137 (1), 27–35. https://doi.org/10.1016/j. jep.2011.02.007.
- Arıtuluk, Z.C., 2010. The Flora and Folk Medicine of Tefenni (Burdur) District. MSc Thesis. Hacettepe University, Health Sciences Institute, Ankara.
- Askun, T., Tumen, G., Satil, F., Modanlioglu, S., Yalcin, O., 2012. Antimycobacterial activity some different Lamiaceae plant extracts containing flavonoids and other phenolic compounds. In: Cardona, P.J. (Ed.), Underst. Tuberc. - New Approaches Fight. Drug Resist. InTech. pp. 309–336. https://doi.org/10.5772/32017.
- Fight. Drug Resist. InTech, pp. 309–336. https://doi.org/10.5772/32017.
 Barbour, E.K., Yaghi, R.H., Jaber, L.S., Shaib, H.A., Harakeh, S., 2010. Safety and antiviral activity of essential oil against avian influenza and Newcastle disease viruses. Intern. J. Appl. Res. Vet. Med. 8 (1), 60–64.
- Basiri, M.R., 2020. Theory about treatments and morbidity prevention of corona virus disease (Covid-19). J. Pharm. Pharmacol. 8, 89–90. https://doi.org/10.17265/2328-2150/2020.03.004.
- Baytop, T., 1999. Türkiye'de bitkiler ile tedavi: geçmişten Bugüne. İstanbul. Nobel Tıp Kitabevleri.
- Bağcı, Y., Erdoğan, Y., Doğu, S., 2016. Ethnobotanical features of growing plants in Sarıveliler (Karaman) and its environment. Selçuk Univ. J. Sci. Fac. 42 (1), 84–107.
- Bekhit, A.E.D.A., Cheng, V.J., McConnell, M., Zhao, J.H., Sedcole, R., Harrison, R., 2011. Antioxidant activities, sensory and anti-influenza activity of grape skin tea infusion. Food Chem. 129 (3), 837–845. https://doi.org/10.1016/j.foodchem.2011.05.032.
- Bekut, M., Brkić, S., Kladar, N., Dragović, G., Gavarić, N., Bozin, B., 2018. Potential of selected Lamiaceae plants in anti (retro) viral therapy. Pharmacol. Res. 133, 301–314. https://doi.org/10.1016/j.phrs.2017.12.016.
- Bozyel, M.E., Merdamert-Bozyel, E., 2020. Ethnomedicinal uses of genus lavandula (Lamiaceae) in Turkish traditional medicine. Int. J. Acad. Appl. Res. 4 (2), 5–16.
- Bulut, G., 2016. Medicinal and wild food plants of Marmara island (Balikesir-Turkey). Acta Soc. Bot. Pol. 85 (2), 3501. https://doi.org/10.5586/asbp.3501.
- Bulut, G., Tuzlacı, E., 2013. An ethnobotanical study of medicinal plants in Turgutlu (Manisa–Turkey). J. Ethnopharmacol. 149, 633–647. https://doi.org/10.1016/j. jep.2013.07.016.
- Bulut, G., Tuzlaci, E., 2015. An ethnobotanical study of medicinal plants in Bayramiç (Çanakkale-Turkey). Marmara Pharm. J. 19, 268–282. https://doi.org/10.12991/ mpj.201519392830.
- Bulut, G., Zahid Bozkurt, M., Tuzlaci, E., 2017a. The preliminary ethnobotanical study of medicinal plants in Uşak (Turkey). Marmara Pharm. J. 21 (2), 305–310. https://doi. org/10.12991/marupj.300795.
- Bulut, G., Haznedaroğlu, M.Z., Doğan, A., Koyu, H., Tuzlacı, E., 2017b. An ethnobotanical study of medicinal plants in Acıpayam (Denizli-Turkey). J. Herb. Med. 10, 64–81. https://doi.org/10.1016/j.hermed.2017.08.001.
- Bulut, G., Doğan, A., Şenkardeş, İ., Avci, R., Tuzlaci, E., 2019. The medicinal and wild food plants of Barman city and kozluk district (Batman-Turkey). Agric. Conspectus Sci. 84 (1), 29–36.
- Bussmann, R.W., Paniagua Zambrana, N.Y., Sikharulidze, S., Kikvidze, Z., Kikodze, D., Tchelidze, D., et al., 2016. Medicinal and food plants of svaneti and lechkhumi,

sakartvelo (Republic of Georgia), caucasus, 2167-0412 Med. Aromatic Plants 5 (266). https://doi.org/10.4172/2167-0412.1000266.

- Cakilcioglu, U., Khatun, S., Turkoglu, I., Hayta, S., 2011. Ethnopharmacological survey of medicinal plants in Maden (Elazig-Turkey). J. Ethnopharmacol. 137 (1), 469–486. https://doi.org/10.1016/j.jep.2011.05.046.
- Cansaran, A., Kaya, Ö.F., 2010. Contributions of the ethnobotanical investigation carried out in amasya district of Turkey (Amasya-Center, Bağlarüstü, Boğaköy and Vermiş villages; Yassıçal and Ziyaret towns). Biodicon 3 (2), 97–116.
- CDC, 2019. Cold versus flu. https://www.cdc.gov/flu/symptoms/coldflu.htm. (Accessed 7 July 2020).
- Chavan, R.D., Shinde, P., Girkar, K., Madage, R., Chowdhary, A., 2016. Assessment of anti-influenza activity and hemagglutination inhibition of Plumbago indica and Allium sativum extracts. Pharmacogn. Res. 8 (2), 105. https://doi.org/10.4103/ 0974-8490.172562.
- Chen, C., Zuckerman, D.M., Brantley, S., Sharpe, M., Childress, K., Hoiczyk, E., Pendleton, A.R., 2014. Sambucus nigra extracts inhibit infectious bronchitis virus at an early point during replication. BMC Vet. Res. 10 (24), 1–12. https://doi.org/ 10.1186/1746-6148-10-24.
- Choi, H.J., 2018. Chemical constituents of essential oils possessing anti-influenza A/WS/ 33 virus activity. Osong Publ. Health Res. Perspect. 9 (6), 348. https://doi.org/ 10.24171/j.phrp.2018.9.6.09.
- Çiçek, İ., 2019. Çermik ilçesi ve köylerinin (Diyarbakır) etnobotanik özellikleri. Master Thesis. Bingöl Univ. Sci. Ins. Bingöl.
- Dalar, A., Mukemre, M., Unal, M., Ozgokce, F., 2018. Traditional medicinal plants of Ağrı Province, Turkey. J. Ethnopharmacol. 226, 56–72. https://doi.org/10.1016/j. jep.2018.08.004.
- De Freitas, C.S., Rocha, M.E., Sacramento, C.Q., Marttorelli, A., Ferreira, A.C., Rocha, N., et al., 2020. Agathisflavone, a Biflavonoid from *Anacardium occidentale* L., inhibits influenza virus neuraminidase. Curr. Top. Med. Chem. 20 (2), 111–120. https://doi. org/10.2174/1568026620666191219150738.
- Demirci, S., Özhatay, N., 2012. An ethnobotanical study in Kahramanmaraş (Turkey); wild plants used for medicinal purpose in Andirin. Kahramanmaraş. Turk. J. Pharm. Sci. 9 (1), 75–92.
- Demirci-Kayıran, S.D., 2019. A research on the present uses of the medicinal plants in De Materia Medica written by Dioscorides in eastern mediterranean region. Lokman Hekim Derg 9 (2), 189–202. https://doi.org/10.31020/mutftd.519382.
- Derakhshan, M., Niazmand, S., Rezaee, R., Derakhshan, R., 2015. The effects of *Teucrium polium* L. on human influenza virus. Avicenna J. Phytomed. 5, 29–30.
- Ding, Y., Cao, Z., Cao, L., Ding, G., Wang, Z., Xiao, W., 2017. Antiviral activity of chlorogenic acid against influenza A (H1N1/H3N2) virus and its inhibition of neuraminidase. Sci. Rep. 7, 45723. https://doi.org/10.1038/srep45723.
- Dogan, Y., 2012. Traditionally used wild edible greens in the Aegean Region of Turkey. Acta Soc. Bot. Pol. 81 (4), 329–342. https://doi.org/10.5586/asbp.2012.037.
- Dogan, H.H., Duman, R., Dinç, M., 2020. Antiviral activity of *Ribes uva-crispa* L. extracts in vitro. Pak. J. Pharm. Sci. 33 (3), 1173–1178. https://doi.org/10.36721/ PJPS.2020.33.3.RFG.1173-1178.1.
- Doğanay, H., Orhan, F., 2016. Türkiye Beşeri Coğrafyası. Pegem Akademi Yayıncılık, Ankara.
- Duman, R., Doğan, H.H., Dinç, M., Tuncer, P., 2018. Cytotoxic and antiviral activity of *Ribes uva crispa* Linn. and *Ribes multiflorum* Kit. ex Romer and Schultes extracts. Int. J. Pharma Sci. Res. 9 (5), 1779–1787. https://doi.org/10.13040/JJPSR.0975-8232.
- Ekşi, G., Özkan, A.M.G., Koyuncu, M., 2020. Garlic and onions: an eastern tale. J. Ethnopharmacol. 253, 112675. https://doi.org/10.1016/j.jep.2020.112675.
- Ergül-Bozkurt, A., Terzioğlu, S., 2017. The aromatic-medicinal plant taxa of pure Scots pine stands in sürmene-camburnu (Trabzon). Int. J. Second. Metab. 4 (3), 517–529. https://doi.org/10.21448/ijsm.377774.
- Ertuğ, F., 2004. Wild edible plants of the Bodrum area (muğla, Turkey). Turk. J. Bot. 28, 161–174.
- Ertuğ, F., Tümen, G., Çelik, A., Dirmenci, T., 2004. Buldan (Denizli) etnobotanik alan araştırması 2003. TUBA-KED 2 (2), 187–218.
- Ezer, N., Avcı, K., 2004. Çerkeş (Çankırı) Yöresinde Kullanılan Halk İlaçları. Hacettepe Univ. Eczacı. Fak. Derg. 24 (2), 66–80.
- Genç, L., 2010. Tıbbi Ve Aromatik Bitkilerin Kullanım Alanları Ve Etiği. Anadolu University Web-Ofset, Eskişehir.
- Gökçe, N.P., 2014. Doğanın Mucizesi Şifalı Bitkiler. Doğan Kitap, Istanbul.
- Grienke, U., Schmidtke, M., Kirchmair, J., Pfarr, K., Wutzler, P., 2009. Antiviral potential and molecular insight into neuraminidase inhibiting diarylheptanoids from *Alpinia katsumadae*. J. Med. Chem. 53 (2), 778–786. https://doi.org/10.1021/jm901440f.
- Grienke, U., Schmidtke, M., von Grafenstein, S., Kirchmair, J., Liedl, K.R., Rollinger, J. M., 2012. Influenza neuraminidase: a druggable target for natural products. Nat. Prod. Rep. 29 (1), 11–36. https://doi.org/10.1039/c1np00053e.
- Grienke, U., Braun, H., Seidel, N., Kirchmair, J., Richter, M., Krumbholz, A., et al., 2014. Computer-guided approach to access the anti-influenza activity of licorice constituents. J. Nat. Prod. 77 (3), 563–570. https://doi.org/10.1021/np400817j.

Günbatan, T., Gürbüz, İ., Özkan, A.M.G., 2016. The current status of ethnopharmacobotanical knowledge in Çamlıdere (Ankara, Turkey). Turk. J. Bot. 40 (3), 241–249.

- Güner, Ö., Selvi, S., 2016. Wild medicinal plants sold in Balıkesir/Turkey herbal markets and their using properties. Biodicon 9 (2), 96–101.
- Güner, A., Aslan, S., Ekim, T., Vural, M., Babaç, M.T., 2012. Türkiye Bitkileri Listesi (Damarlı Bitkiler) (S. 47-83. Nezahat Gökyiğit Botanical Garden and Flora Research Association Publication, Istanbul.

Güneş, F., 2017. Medicinal plants used in the Uzunköprü district of Edirne, Turkey. Acta Soc. Bot. Pol. 86 (4), 1–21. https://doi.org/10.5586/asbp.3565.

Güneş, F., Özhatay, N., 2011. An ethnobotanical study from Kars (Eastern) Turkey. Biodicon 4 (1), 30–41.

S.A. Sargin

- Güneş, S., Savran, A., Paksoy, M.Y., Çakılcıoğlu, U., 2018. Survey of wild food plants for human consumption in Karaisalı (Adana-Turkey). Indian J. Tradit. Knowl. 17 (2), 290-298
- Gürbüz, İ., Özkan, A.M.G., Akaydin, G., Salihoğlu, E., Günbatan, T., Demirci, F., Yeşilada, E., 2019. Folk medicine in düzce province (Turkey). Turk. J. Bot. 43 (6), 769-784.
- Güzel, Y., Güzelsemme, M., 2018. Wild plants used as herbal tea in Antakya and Defne provinces of Hatay. Anadolu J. AARI 28 (1), 1-5
- Haidari, M., Ali, M., Casscells, S.W., Madjid, M., 2009. Pomegranate (Punica granatum) purified polyphenol extract inhibits influenza virus and has a synergistic effect with oseltamivir. Phytomedicine 16 (12), 1127–1136. https://doi.org/10.1016/j phymed.2009.06.002.
- Hamauzu, Y., Yasui, H., Inno, T., Kume, C., Omanyuda, M., 2005. Phenolic profile, antioxidant property, and anti-influenza viral activity of Chinese quince (Pseudocydonia sinensis Schneid.), quince (Cydonia oblonga Mill.), and apple (Malus domestica Mill.) fruits. J. Agric. Food Chem. 53 (4), 928-934. https://doi.org/
- Han, M.I., Bulut, G., 2015. The folk-medicinal plants of Kadişehri (Yozgat-Turkey). Acta Soc. Bot. Pol. 84 (2), 237-248. https://doi.org/10.5586/asbp.2015.021
- Hanlidou, E., Karousou, R., Kleftoyanni, V., Kokkini, S., 2004. The herbal market of Thessaloniki (N Greece) and its relation to the ethnobotanical tradition. J. Ethnopharmacol. 91 (2-3), 281-299. https://doi.org/10.1016/j.jep.2004.01.007.
- Hudson, J.B., Lee, M.K., Sener, B., Erdemoglu, N., 2000. Antiviral activities in extracts of Turkish medicinal plants. Pharm. Biol. 38 (3), 171-175. https://doi.org/10.1076/ 1388-0209(200007)3831-SFT171.

İşler, N., 2017. Genel Tıbbi Bitkiler. Mustafa Kemal University Press, Hatay.

- Jacobs, S.E., Lamson, D.M., St George, K., Walsh, T.J., 2013. Human rhinoviruses. Clin. Microbiol. Rev. 26 (1), 135-162. https://doi.org/10.1128/CMR.00077-12.
- Jalali, P., Moattari, A., Mohammadi, A., Ghazanfari, N., Pourghanbari, G., 2016. Melissa officinalis efficacy against human influenza virus (New H1N1) in comparison with oseltamivir. Asian Pac. J. Trop. Dis. 6 (9), 714-717. https://doi.org/10.1016/S2222-1808(16)61115-5.
- Jarić, S., Mačukanović-Jocić, M., Djurdjević, L., Mitrović, M., Kostić, O., Karadžić, B., Pavlović, P., 2015. An ethnobotanical survey of traditionally used plants on Suva planina mountain (south-eastern Serbia. J. Ethnopharmacol. 175, 93-108. https:// doi.org/10.1016/j.jep.2015.09.002.
- Kalafatçılar, Ö.A., Kalafatçılar, A.İ., 2010. Bitkiler Ve Sağlık. Sidas Yayınları, İzmir.
- Karaköse, M., Karaköse, G.C., 2017. Medicinal and aromatic plants of Esenli (giresun) forest planning unit. Int. J. Sec. Metabolite 4 (3), 285-305. https://doi.org/ 10.21448/ijsm.372229.
- Karamanoğlu, K., 1977. Farmasötik Botanik Ders Kitabı. Ankara University, Faculty of Pharmacy Press, Ankara.
- Karousou, R., Deirmentzoglou, S., 2011. The herbal market of Cyprus: traditional links and cultural exchanges. J. Ethnopharmacol. 133 (1), 191-203. https://doi.org/ 10.1016/i.jep.2010.09.034.
- Kartal, Ç., Güneş, F., 2017. Medicinal plants used in meric Town from Turkey. Indian J. Pharm. Educ, 51 (3), 248-253, https://doi.org/10.5530/ijper.51.3s.23
- Kaval, I., Behçet, L., Cakilcioglu, U., 2014. Ethnobotanical study on medicinal plants in Geçitli and its surrounding (Hakkari-Turkey). J. Ethnopharmacol. 155 (1), 171-184. https://doi.org/10.1016/j.jep.2014.05.014 Kawaoka, Y., 2006. Influenza Virology: Current Topics. Caister Academic Press,
- Wymondham.
- Kim, H., Chung, M.S., 2018. Antiviral activities of mulberry (Morus alba) juice and seed against influenza viruses. Evid. Base. Complementary Altern. Med. 1-10. https://doi. org/10.1155/2018/2606583, 2606583.
- Kim, Y., Narayanan, S., Chang, K.O., 2010. Inhibition of influenza virus replication by plant-derived isoquercetin. Antivir. Res. 88 (2), 227-235. https://doi.org/10.1016/j. antiviral 2010 08 016
- Kilic, Ö., Bagci, E., 2013. An ethnobotanical survey of some medicinal plants in Keban (Elazığ - Turkey). J. Med. Plants Res. 7 (23), 1675-1684. https://doi.org/10.5897/ IMPR2013 4451
- Kim, M.S., Chathuranga, K., Kim, H., Lee, J.S., Kim, C.J., 2018. Anti-influenza properties of herbal extract of Althaea rosea in mice. Korean J. Vet. Res. 58 (3), 153-158. https://doi.org/10.14405/kjvr.2018.58.3.153.
- Kinoshita, E., Hayashi, K., Katayama, H., Hayashi, T., Obata, A., 2012. Anti-influenza virus effects of elderberry juice and its fractions. Biosci. Biotechnol. Biochem. 76 (9), 1-6. https://doi.org/10.1271/bbb.120112, 120112.
- Kocabas, Y.Z., Erol, A., Aktolun, O., 2017. Medicinal plants of flora of KSU avsar campus (kahramanmaras) and surrounding areas. Aksaray J. Sci. Eng. 1 (2), 110-120. https://doi.org/10.29002/asujse.306972.

Kocabaş, Y.Z., Gedik, O., 2016. Ethnobotanical researches on plants sold in

- Kahramanmaraş city center open markets. Iğdır Univ. J. Inst. Sci. Tech 6 (4), 41-50. Köse, M., 2019. Ethnobotanical Features of Güneysu (Rize) District. Master Thesis. Artvin Coruh Univ. Sci. Ins. Artvin.
- Kozuharova, E., Lebanova, H., Getov, I., Benbassat, N., Napier, J., 2013. Descriptive study of contemporary status of the traditional knowledge on medicinal plants in Bulgaria. African J. Pharm. Pharmacol. 7 (5), 185-198. https://doi.org/10.5897/ AJPP12.871.

Koçyiğit, M., Özhatay, N., 2006. Wild plants used as medicinal purpose in Yalova (northwest Turkey). Turk. J. Pharm. Sci. 3 (2), 91-103.

Krawitz, C., Mraheil, M.A., Stein, M., Imirzalioglu, C., Domann, E., Pleschka, S., Hain, T., 2011. Inhibitory activity of a standardized elderberry liquid extract against clinically-relevant human respiratory bacterial pathogens and influenza A and B viruses. BMC Compl. Altrenative M. 11 (1), 16. https://doi.org/10.1186/1472-6882-11-16.

- Kucera, L.S., Herrmann Jr., E.C., 1967. Antiviral substances in plants of the mint family (labiatae. I. Tannin of Melissa officinalis. Proc. Soc. Exp. Biol. Med. 124 (3), 865-869. https://doi.org/10.3181/00379727-124-3187
- Kumar, P., Sharma, S., Khanna, M., Raj, H.G., 2003. Effect of quercetin on lipid peroxidation and changes in lung morphology in experimental influenza virus infection. Int. J. Exp. Pathol. 84 (3), 127-134. https://doi.org/10.1046/j.1365-2613 2003 00344
- Kurt, P., Karaoğul, E., 2018. Bartın'da Aktarlarda Satılan Tıbbi Aromatik Bitkiler ve Ülkemizdeki Pazar Payları. Bartın Orman Fakültesi Dergisi 20 (1), 73–80. https:// doi.org/10.24011/barofd.400016.
- Kılıç, Ö., 2016. An ethnobotanical survey from Bingol (Turkey). RAJAR 2 (10), 685-691. https://doi.org/10.18535/rajar/v2i10.05.
- Kılıç, M., 2019. An Ethnobotanical Research on Plants Grown in Artuklu (Mardin) Region. PhD Thesis. Manisa Celal Bayar Univ. Sci. Ins. Manisa.
- Lee, I.K., Hwang, B.S., Kim, D.W., Kim, J.Y., Woo, E.E., Lee, Y.J., et al., 2016. Characterization of neuraminidase inhibitors in Korean Papaver rhoeas bee pollen contributing to anti-influenza activities in vitro. Planta Med. 82 (6), 524-529. https://doi.org/10.1055/s-0041-111631.
- Lev, E., Amar, Z., 2000. Ethnopharmacological survey of traditional drugs sold in Israel at the end of the 20th century. J. Ethnopharmacol. 72 (1-2), 191-205. https://doi. org/10.1016/S0378-8741(00)00230-0.
- Li, Y., Xu, Y.L., Lai, Y.N., Liao, S.H., Liu, N., Xu, P.P., 2017. Intranasal co-administration of 1, 8-cineole with influenza vaccine provide cross-protection against influenza virus infection. Phytomedicine 34, 127-135. https://doi.org/10.1016/j. phymed.2017.08.014
- Li, Y.H., Lai, C.Y., Su, M.C., Cheng, J.C., Chang, Y.S., 2019. Antiviral activity of Portulaca oleracea L. against influenza A viruses. J. Ethnopharmacol. 241, 112013. https://doi. org/10.1016/j.jep.2019.112013.
- Liu, Z., Zhao, J., Li, W., Shen, L., Huang, S., Tang, J., et al., 2016. Computational screen and experimental validation of anti-influenza effects of quercetin and chlorogenic acid from traditional Chinese medicine. Sci. Rep. 6, 19095. https://doi.org/ 10.1038/srep19095.
- Mancini, D.A.P., Mendonca, R.M.Z., Pinto, J.R., Orico, L.D., Rizzo, M.A., Stroibel, R.C., Mancini-Filho, J., 2009. Evaluation of compounds from oregano (Origanum vulgare) that inactivate the influenza virus in host animals. Publ. UEPG 15 (1), 45-52. https://doi.org/10.5212/publicatio.v15i01.974.
- Maranki, E., Maranki, A., 2016. Kozmik Bilim Işığında Şifalı Bitkiler. Nesil Basım Yayın Gida Inc. Istanbul.
- Mehmood, M.D., Anwar, H., Noreen, S., Ameen, F., Hassan, S., Hussain, S., 2018. In vivo anti-viral effect of melaleuca alternifolia (tea tree oil) and Olea europaea (olive leaf extract) on vero cell adapted avian influenza virus. Hum. J. 14 (1), 7–19.
- Menković, N., Šavikin, K., Tasić, S., Zdunić, G., Stešević, D., Milosavljević, S., Vincek, D., 2011. Ethnobotanical study on traditional uses of wild medicinal plants in Prokletije Mountains (Montenegro). J. Ethnopharmacol. 133 (1), 97-107. https://doi.org/ 10.1016/j.jep.2010.09.008.
- Millán-Oñate, J., Millan, W., Mendoza, L.A., Sánchez, C.G., Fernandez-Suarez, H., Bonilla-Aldana, D.K., Rodríguez-Morales, A.J., 2020. Successful recovery of COVID-19 pneumonia in a patient from Colombia after receiving chloroquine and clarithromycin, Ann, Clin, Microbiol, Antimicrob, 19 (16), 1-9. https://doi.org/ 10 1186/s12941-020-00358
- Moradi, M.T., Karimi, A., Lorigooini, Z., Pourgheysari, B., Alidadi, S., Hashemi, L., 2017. In vitro anti influenza virus activity, antioxidant potential and total phenolic content of twelve Iranian medicinal plants. Marmara Pharm. J. 21 (4), 843-851. https://doi. org/10.12991/mpj.2017.10.
- Moradi, M.T., Karimi, A., Rafieian-kopaei, M., Rabiei-Faradonbeh, M., Momtaz, H., 2020. Pomegranate peel extract inhibits internalization and replication of the influenza virus: an in vitro study. Avicenna J. Phytomed. 10 (2), 143.
- Mustafa, B., Hajdari, A., Krasniqi, F., Hoxha, E., Ademi, H., Quave, C.L., Pieroni, A., 2012. Medical ethnobotany of the Albanian alps in kosovo. J. Ethnobiol. Ethnomed. 8 (6), 1-14. https://doi.org/10.1186/1746-4269-8-6.
- Mustafa, B., Hajdari, A., Pieroni, A., Pulaj, B., Koro, X., Quave, C.L., 2015. A crosscultural comparison of folk plant uses among Albanians, Bosniaks, Gorani and Turks living in south Kosovo. J. Ethnobiol. Ethnomed. 11 (1), 39. https://doi.org/10.1186/ \$13002-015-0023-5
- Nacakcı, F.M., Dutkuner, İ., 2015. Kumluca (Antalya)'da etnobotanik bir çalışma. Türkiye Ormancılık Dergisi 19 (2), 113-119. https://doi.org/10.18182/tjf.421970.
- Nachbagauer, R., Palese, P., 2020. Is a universal influenza virus vaccine possible? Annu. Rev. Med. 71, 315-327. https://doi.org/10.1146/annurev-med-120617-041310.
- Najjari, A.H.A., Rajabi, Z., Marandi, M.V., Dehghan, G., 2015. The effect of the hexanic extracts of fig (Ficus carica) and olive (Olea europaea) fruit and nanoparticles of selenium on the immunogenicity of the inactivated avian influenza virus subtype H9N2. Vet. Res. Forum 6 (3), 227-231.
- Nasab, F.K., Khosravi, A.R., 2014. Ethnobotanical study of medicinal plants of sirjan in kerman province, Iran. J. Ethnopharmacol. 154 (1), 190-197. https://doi.org. 10.1016/j.jep.2014.04.003.
- Nile, S.H., Kim, D.H., Nile, A., Park, G.S., Gansukh, E., Kai, G., 2020. Probing the effect of quercetin 3-glucoside from Dianthus superbus L against influenza virus infection-In vitro and in silico biochemical and toxicological screening. Food Chem. Toxicol. 135, 110985. https://doi.org/10.1016/j.fct.2019.110985.
- Olgun, Ş., 2019. Ethnobotanical Characteristics of Arıcak (Elazığ) District. Master Thesis. Bingöl Univ. Sci. Inst. Bingöl
- Orhan, I., Deliorman-Orhan, D., Özçelik, B., 2009. Antiviral activity and cytotoxicity of the lipophilic extracts of various edible plants and their fatty acids. Food Chem. 115 (2), 701-705. https://doi.org/10.1016/j.foodchem.2009.01.024.

Özer, Z., Elibüyük, I.Ö., Önen, H., Elibüyük, E.A., 2005. Sağlıklı bir yaşamdır yabancı otlar: Türk mutfak kültürü üzerine araştırmalar. In: Toygar, K., Toygar, N.B. (Eds.), Türk Halk Kültürünü Araştırma Ve Tanıtma Vakfı, vol. 12, pp. 113–194.

Özgün, C., 2013. Osmanlı ağaç kültüründe Yeni Ve Egzotik bir Tür: Okaliptüs. Çağdaş Türkiye Tarihi Araştırmaları Dergisi 13 (26), 5–29.

- Özhatay, N., Akalın, E., Genç, G.E., Kültür, Ş., 2009. Ethnomedicinal Uses of the Wild Vascular Plants from European Turkey (Turkish Thrace). IV Balkan Botanical Congress, Sofia, pp. 613–623.
- Özçelik, B., Orhan, İ.E., Kan, Y., 2011. Determination of antiviral activity and

cytotoxicity of selected sage (*Salvia* L.) species. J. Pharmacol. Sci. 36, 155–160. Ozcelik, H., Cinbilgel, I., Muca, B., Tavuc, I., Koca, A., Bebekli, O., 2016. Burdur Ili Bitki Envanteri (Ekonomik, Nadir Ve Endemik Bitkileri). Sistem Ofset, Ankara.

Ozturk, M., Altay, V., Gonenç, T.M., 2017b. Herbal from high mountains in the East mediterranean. In: Bhojraj, S., et al. (Eds.), Drug Discovery from Herbs - Approaches and Applications, Chapter 24, Centre for Science Technology of the Non-aligned and Other Developing Countries. DAYA Publishing House, New Delhi, pp. 327–367.

Ozturk, M., Altay, V., Gucel, S., Altundag, E., 2017a. Chapter 5: plant diversity of the Drylands in Southeast Anatolia-Turkey: role in human health and food security. In: Ansari, A.A., Gill, S.S. (Eds.), Plant Biodiversity: Monitoring, Assessment and Conservation. CABI, Wallingford, pp. 83–124.

Paksoy, M.Y., Selvi, S., Savran, A., 2016. Ethnopharmacological survey of medicinal plants in Ulukışla (Niğde-Turkey). J. Herb. Med. 6 (1), 42–48. https://doi.org/ 10.1016/j.hermed.2015.04.003.

Pieroni, A., Nedelcheva, A., Dogan, Y., 2015. Local knowledge of medicinal plants and wild food plants among Tatars and Romanians in Dobruja (South-East Romania). Genet. Resour. Crop Evol. 62 (4), 605–620. https://doi.org/10.1007/s10722-014-0185-3.

- Polat, R., 2019. Ethnobotanical study on medicinal plants in Bingöl (City center) (Turkey). J. Herb. Med. 16, 100211. https://doi.org/10.1016/j. hermed.2018.01.007.
- Polat, R., Cakilcioglu, U., Satıl, F., 2013. Traditional uses of medicinal plants in Solhan (Bingöl—Turkey). J. Ethnopharmacol. 148 (3), 951–963. https://doi.org/10.1016/j. jep.2013.05.050.
- Pourghanbari, G., Nili, H., Moattari, A., Mohammadi, A., Iraji, A., 2016. Antiviral activity of the oseltamivir and *Melissa officinalis* L. essential oil against avian influenza A virus (H9N2. Virus Dis. 27 (2), 170–178. https://doi.org/10.1007/ s13337-016-0321-0.
- Pu, X.Y., Liang, J.P., Wang, X.H., Xu, T., Hua, L.Y., Shang, R.F., et al., 2009. Antiinfluenza A virus effect of *Hypericum perforatum*. L. extract. Virol. Sin. 24 (1), 19. https://doi.org/10.1007/s12250-009-2983-x.
- Qi, T., Falong, Y., Nan, Z., Ting, H., Liu, Y., Ling, G., Xi, P., Jinwei, L., 2012. Study on the effect of anti-influenza virus of the volatile oil of Schizonepetae, menthone and pulegone. Pharmacol. Clin. Chin. Mater. Med. 2. http://en.cnki.com.cn/Article_en /CJFDTotal-ZYYL201202010.htm. (Accessed 12 July 2020).
- Rajasekaran, D., Palombo, E.A., Yeo, T.C., Ley, D.L.S., Tu, C.L., 2013. Identification of traditional medicinal plant extracts with novel anti-influenza activity. PLoS ONE 8 (11), e79293. https://doi.org/10.1371/journal.pone.0079293.
- Ren, J., Huang, J., Yang, B., Lin, S., Li, J., Liao, H., et al., 2019. Docking and molecular dynamics: simulation of the inhibition of H5N1 influenza virus (Anhui 2005) neuraminidase (NA) by chlorogenic acid (CHA). Int. J. Clin. Exp. Med. 12 (8), 9815–9823.
- Rexhepi, B., Mustafa, B., Hajdari, A., Rushidi-Rexhepi, J., Quave, C.L., Pieroni, A., 2013. Traditional medicinal plant knowledge among Albanians, Macedonians and Gorani in the Sharr Mountains (Republic of Macedonia). Genet. Resour. Crop Evol. 60 (7), 2055–2080. https://doi.org/10.1007/s10722-013-9974-3.
- Sadatrasul, M.S., Fiezi, N., Ghasemian, N., Shenagari, M., Esmaeili, S., Jazaeri, E.O., et al., 2017. Oil-in-water emulsion formulated with eucalyptus leaves extract inhibit influenza virus binding and replication *in vitro*. AIMS Microbiol. 3 (4), 899–907. https://doi.org/10.3934/microbiol.2017.4.899.
- Sağıroğlu, M., Topuz, T., Ceylan, K., Turna, M., 2013. An ethnobotanical survey from Yahyalı (Kayseri) and Tarsus (Mersin). Sakarya Üniversitesi Fen Edebiyat Dergisi (2), 13–37.

Saraç, M.E., 2005. Doğanın Şifalı Eli. Doğan Kitap, Istanbul.

Saraçoğlu, İ.A., 2014. Tıbbi Bitkiler Ve Bitkisel Sağlık Rehberi. Gün Ofset, Istanbul.

- Sargin, S.A., 2015. Ethnobotanical survey of medicinal plants in Bozyazi district of Mersin, Turkey. J. Ethnopharmacol. 173, 105–126. https://doi.org/10.1016/j. jep.2015.07.009.
- Sargin, S.A., Büyükcengiz, M., 2019. Plants used in ethnomedicinal practices in Gulnar district of Mersin, Turkey. J. Herb. Med. 15, 1–18. https://doi.org/10.1016/j. hermed.2018.06.003.
- Sargin, S.A., Akçicek, E., Selvi, S., 2013. An ethnobotanical study of medicinal plants used by the local people of Alaşehir (Manisa) in Turkey. J. Ethnopharmacol. 150 (3), 860–874. https://doi.org/10.1016/j.jep.2013.09.040.
- Sargin, S.A., Selvi, S., López, V., 2015a. Ethnomedicinal plants of sarigöl district (manisa), Turkey. J. Ethnopharmacol. 171, 64–84. https://doi.org/10.1016/j. jep..2015.05.031.
- Sargin, S.A., Selvi, S., Büyükcengiz, M., 2015b. Ethnomedicinal plants of aydıncık district of mersin, Turkey. J. Ethnopharmacol. 174, 200–216. https://doi.org/10.1016/j. jep.2015.08.008.
- Savić, J., Mačukanović-Jocić, M., Jarić, S., 2019. Medical ethnobotany on the Javor mountain (Bosnia and Herzegovina). Eur. J. Integr. Med. 27, 52–64. https://doi.org/ 10.1016/j.eujim.2019.02.007.
- Sağıroğlu, M., Topuz, T., Ceylan, K., Turna, M., 2013. An ethnobotanical survey from Yahyalı (kayseri) and Tarsus (mersin). Sakarya Üniversitesi Fen Edebiyat Dergisi 2, 13–37.

- Şenkardeş, İ., 2014. Ethnobotanical Researches in the Southern Districts of Nevşehir (Acıgöl, Derinkuyu, Gülşehir, Nevşehir-Merkez, Ürgüp). PhD Thesis. Marmara Univ. Health Sci. Ins., Istanbul.
- Setzer, W.N., 2016. Essential oils as complementary and alternative medicines for the treatment of influenza. Am. J. Essent. 4 (4), 16–22.
- Sezik, E., Zor, M., Yesilada, E., 1992. Traditional medicine in Turkey II. Folk medicine in Kastamonu. Int. J. Pharmacogn. 30 (3), 233–239. https://doi.org/10.3109/ 13880209209054005.

Shahsavandi, S., Ebrahimi, M.M., Farahani, A.H., 2017. Interfering with lipid raft association: a mechanism to control influenza virus infection by *Sambucus nigra*. Iran. J. Pharm. Res. (IJPR) 16 (3), 1147.

- Shin, H.B., Choi, M.S., Ryu, B., Lee, N.R., Kim, H.I., Choi, H.E., et al., 2013. Antiviral activity of carnosic acid against respiratory syncytial virus. Virol. J. 10 (1), 303. https://doi.org/10.1186/1743-422X-10-303.
- Sökmen, M., Serkedjieva, J., Daferera, D., Gulluce, M., Polissiou, M., Tepe, B., et al., 2004. *In vitro* antioxidant, antimicrobial, and antiviral activities of the essential oil and various extracts from herbal parts and callus cultures of Origanum acutidens. J. Agric. Food Chem. 52 (11), 3309–3312. https://doi.org/10.1021/jf049859g.
- Sokolova, A.S., Yarovaya, O.I., Semenova, M.D., Shtro, A.A., Orshanskaya, I.R., Zarubaev, V.V., Salakhutdinov, N.F., 2017. Synthesis and *in vitro* study of novel borneol derivatives as potent inhibitors of the influenza A virus. Med. Chem. Comm. 8 (5), 960–963. https://doi.org/10.1039/C6MD00657D.
- Song, J.H., Choi, H.J., 2011. Silymarin efficacy against influenza A virus replication. Phytomedicine 18 (10), 832–835. https://doi.org/10.1016/j.phymed.2011.01.026. Tanker, N., Koyuncu, M., Coşkun, M., 1998. Farmasötik Botanik. Ankara University Faculty of Pharmacy Press, Ankara.
- Tetik, F., Civelek, S., Cakilcioglu, U., 2013. Traditional uses of some medicinal plants in Malatya (Turkey). J. Ethnopharmacol. 146 (1), 331–346. https://doi.org/10.1016/j. jep.2012.12.054.
- Touret, F., de Lamballerie, X., 2020. Of chloroquine and COVID-19. Antivir. Res. 177, 1–2. https://doi.org/10.1016/j.antiviral.2020.104762, 104762.
- Tseliou, M., Pirintsos, S.A., Lionis, C., Castanas, E., Sourvinos, G., 2019. Antiviral effect of an essential oil combination derived from three aromatic plants (*Coridothymus capitatus* (L.) Rchb. f., Origanum dictamnus L. and Salvia fruticosa Mill.) against viruses causing infections of the upper respiratory tract. J. Herb. Med. 17, 100288. https:// doi.org/10.1016/j.hermed.2019.100288.
- Tuzlacı, E., 2006. Şifa Niyetine: Türkiye'nin Bitkisel Halk Ilaçları. Alfa yayınları, İstanbul.
- Tuzlacı, E., Doğan, A., 2010. Turkish folk medicinal plants, IX: Ovacık (Tunceli). Marmara Pharm. J. 14, 136–143. https://doi.org/10.12991/201014449.
- Tuzlacı, E., Erol, M.K., 1999. Turkish folk medicinal plants. Part II: Eğirdir (Isparta). Fitoterapia 70 (6), 593-610. https://doi.org/10.1016/S0367-326X(99)00074-X.
- Tuzlacı, E., Eryaşar-Aymaz, P., 2001. Turkish folk medicinal plants, part IV: Gönen (Balıkesir). Fitoterapia 72 (4), 323–343. https://doi.org/10.1016/S0367-326X(00) 00277-X.
- Tuzlacı, E., Tolon, E., 2000. Turkish folk medicinal plants, part III: Şile (Istanbul). Fitoterapia 71 (6), 673–685. https://doi.org/10.1016/S0367-326X(00)00234-3.
- Ugulu, I., Baslar, S., Yorek, N., Dogan, Y., 2009. The investigation and quantitative ethnobotanical evaluation of medicinal plants used around Izmir province, Turkey. J. Med. Plants Res. 3 (5), 345–367.
- Umar, S., Munir, M.T., Subhan, S., Azam, T., Nisa, Q., Khan, M.I., et al., 2016. Protective and antiviral activities of *Nigella sativa* against avian influenza (H9N2) in turkeys. J. Saudi Soc. Agric. Sci. https://doi.org/10.1016/j.jssas.2016.09.004. In press.
- Uzun, M., Kaya, A., 2016. Ethnobotanical research of medicinal plants in Mihalgazi (Eskişehir), Turkey. Pharm. Biol. 54 (12), 2922–2932. https://doi.org/10.1080/ 13880209.2016.1194863.
- Van der Meer, F.J.U.M., de Haan, C.A.M., Schuurman, N.M.P., Haijema, B.J., Verheije, M.H., Bosch, B.J., et al., 2007. The carbohydrate-binding plant lectins and the non-peptidic antibiotic pradimicin A target the glycans of the coronavirus envelope glycoproteins. J. Antimicrob. 60 (4), 741–749. https://doi.org/10.1093/ iac/dkm301.
- Varga, F., Šolić, I., Dujaković, M.J., Łuczaj, Ł., Grdiša, M., 2019. The first contribution to the ethnobotany of inland Dalmatia: medicinal and wild food plants of the Knin area, Croatia. Acta Soc. Bot. Pol. 88 (2), 1–20. https://doi.org/10.5586/asbp.3622.

Velavan, T.P., Meyer, C.G., 2020. The COVID-19 epidemic. Trop. Med. Int. Health 25 (3), 278–280. https://doi.org/10.1111/tmi.13383.

- Vijayan, P., Raghu, C., Ashok, G., Dhanaraj, S.A., Suresh, B., 2004. Antiviral activity of medicinal plants of Nilgiris. Indian J. Med. Res. 120, 24–29.
- Vimalanathan, S., Hudson, J., 2012. Anti-Influenza virus activities of commercial oregano oils and their carriers. J. Appl. Pharmaceut. Sci. 2 (7), 214–218. https://doi. org/10.7324/JAPS.2012.2734.
- Vimalanathan, S., Hudson, J., 2014. Anti-influenza virus activity of essential oils and vapors. Am. J. Essent. 2 (1), 47–53.
- Wang, X., Jia, W., Zhao, A., 2006. Anti-influenza agents from plants and traditional Chinese medicine. Phytother Res. 20 (5), 335–341. https://doi.org/10.1002/ ptr.1892.
- Watanabe, T., Kawaoka, Y., 2015. Influenza virus–host interactomes as a basis for antiviral drug development. Curr. Opin. Virol. 14, 71–78. https://doi.org/10.1016/j. coviro.2015.08.008.
- Wu, W., Li, R., Li, X., He, J., Jiang, S., Liu, S., Yang, J., 2016. Quercetin as an antiviral agent inhibits influenza A virus (IAV) Entry. Viruses 8 (6), 1–18. https://doi.org/ 10.3390/v8010006.

Yeşilada, E., 2012. İyileştiren Bitkiler. Hayykitap, Istanbul.

Yeşilyurt, E.B., Şimşek, I., Akaydin, G., Yeşilada, E., 2017a. An ethnobotanical survey in selected districts of the Black Sea region (Turkey). Turk. J. Bot. 41, 47–62. https:// doi.org/10.3906/bot-1606-12.

S.A. Sargin

Yeşilyurt, E.B., Şimşek, I., Tuncel, T., Akaydın, G., Yeşilada, E., 2017b. Plants used as folk medicine in some settlements of the Marmara Region. Marmara Pharm. J. 21, 132-148. https://doi.org/10.12991/marupj.259891. Yılmaz, D., 2019. Ethnobotanical Features of Datça Peninsula (Muğla). Master Thesis.

Karadeniz Teknik Univ. Sci. Ins. Trabzon.

Zakay-Rones, Z., Varsano, N., Zlotnik, M., Manor, O., Regev, L., Schlesinger, M., Mumcuoglu, M., 1995. Inhibition of several strains of influenza virus *in vitro* and reduction of symptoms by an elderberry extract (*Sambucus nigra* L.) during an outbreak of influenza B Panama. J. Alternative Compl. Med. 1 (4), 361–369. https:// doi.org/10.1089/acm.1995.1.361.