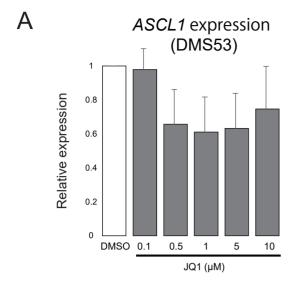
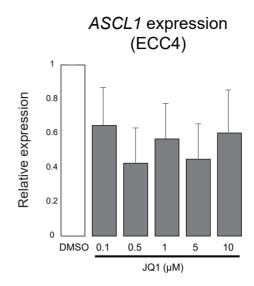
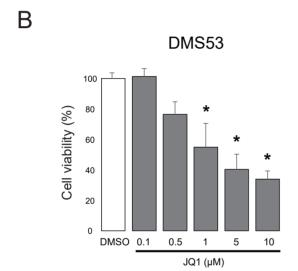
Supplementary Figure S3







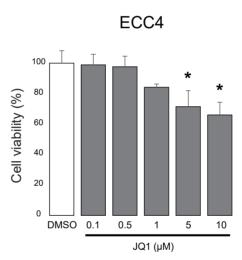


Figure S3. Effects of specific inhibition of super-enhancers mediated by JQ1.

A. Total RNA was collected 72 h after treatment with JQ1 at 0.1, 0.5, 1, 5, and 10 μ M in DMS53 and ECC4 cells, and *ASCL1* expression was quantified via quantitative RT-PCR. B. Cell viability was examined 96 h after treatment with JQ1 at 0.1, 0.5, 1, 5, and 10 μ M in DMS53 and ECC4 cells. * indicates a *P* value < 0.05. Data are expressed as the mean + SEM of three independent experiments.