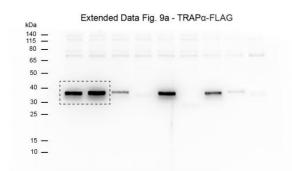

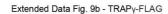
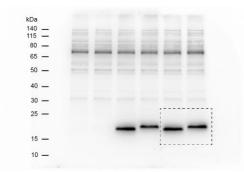
Source Data – Extended Data Figure 9. Uncropped blots.





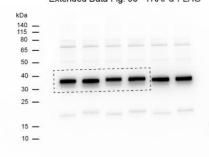




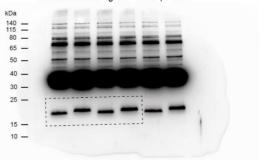




Extended Data Fig. 9c - TRAPα-FLAG



Extended Data Fig. 9c - TRAPy-FLAG



Extended Data Fig. 9c - Tubulin

