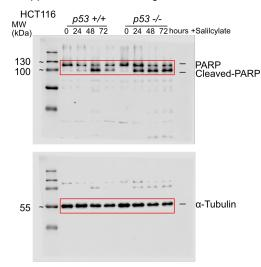
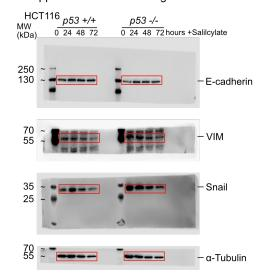
Original Western blots/Uncropped membranes

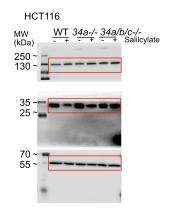
Uncropped membranes for Figure 1F



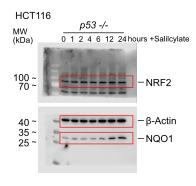
Uncropped membranes for Figure 2H



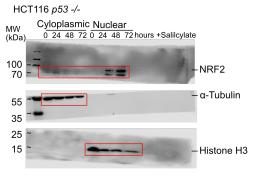
Uncropped membranes for Figure 4H



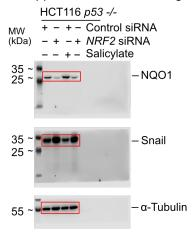
Uncropped membranes for Figure 6C



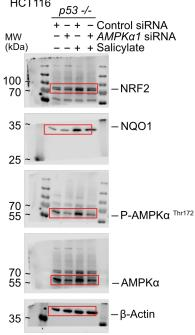
Uncropped membranes for Figure 6E



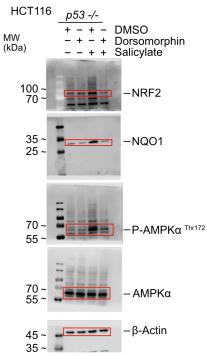
Uncropped membranes for Figure 6J



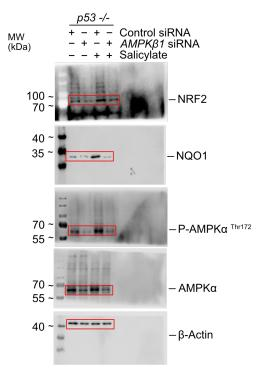
Uncropped membranes for Figure 7C HCT116 FOLK



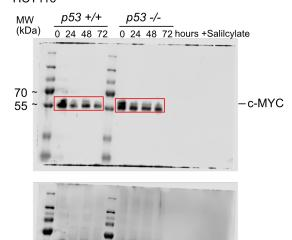
Uncropped membranes for Figure 7A



Uncropped membranes for Figure 7F HCT116

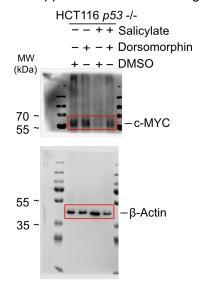


Uncropped membranes for Figure 8C HCT116

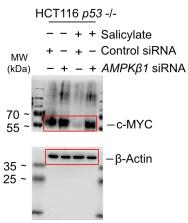


-β-Actin

Uncropped membranes for Figure 8D



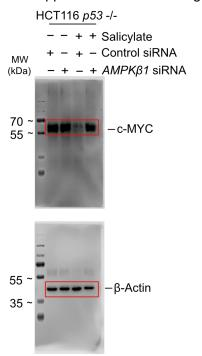
Uncropped membranes for Figure 8E



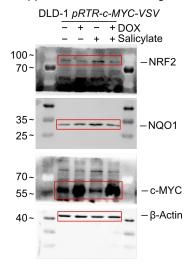
55

35 ~

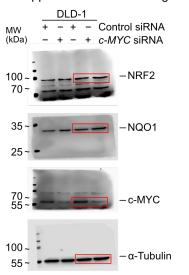
Uncropped membranes for Figure 8F



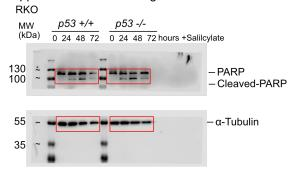
Uncropped membranes for Figure 8G



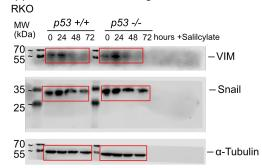
Uncropped membranes for Figure 8I



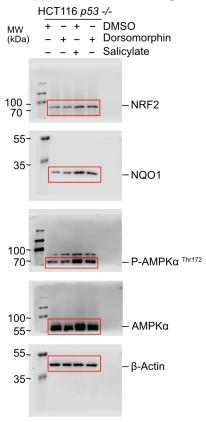
Uncropped membranes for Figure S1C



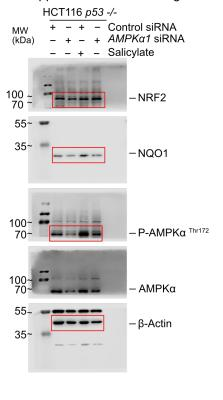
Uncropped membranes for Figure S2E



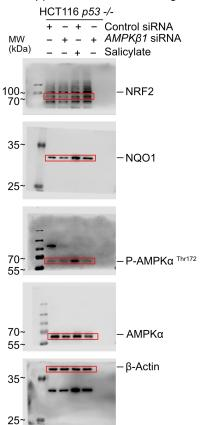
Uncropped membranes for Figure S7A



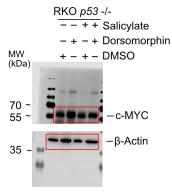
Uncropped membranes for Figure S7B



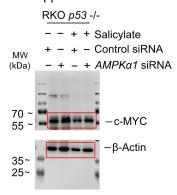
Uncropped membranes for Figure S7E



Uncropped membranes for Figure S8A



Uncropped membranes for Figure S8B



Uncropped membranes for Figure S8C

RKO p53 -/- - + + Salicylate HWW + - + - Control siRNA (kDa) - + - + AMPK α 1 siRNA

