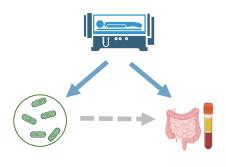
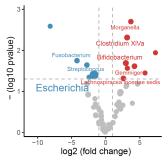


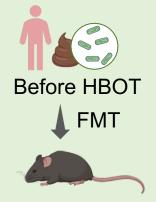
Microbiota alteration

P = 0.031 Defore HBOT After HBOT

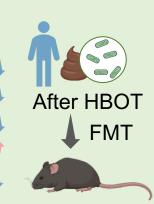


Omics analysis





CRP
Histological score
Escherichia
Bifidobacterium
Inflammation



Continuing follow-up



Ustekinumab

Week 4 Clinical response

Week 4/8
Relative CRP/CDAI ↓