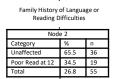
Reading Fluency classification at 12

Node 0		
%	n	
80.8	160	
19.2	38	
100.0	198	
	% 80.8 19.2	

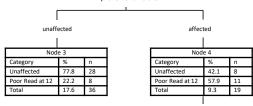
Family History of Language or Reading Difficulties Improvement = 0.024




Node 1		
Category	%	n
Unaffected	90.0	135
Poor Read at 12	10.0	15
Total	73.2	150







Letter Knowledge Classification at 4 Improvement = 0.006



Γ

Node 6			
Category	%	n	
Unaffected	62.5	5	
Poor Read at 12	37.5	3	
Total	3.9	8	

affected