
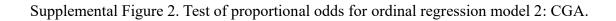

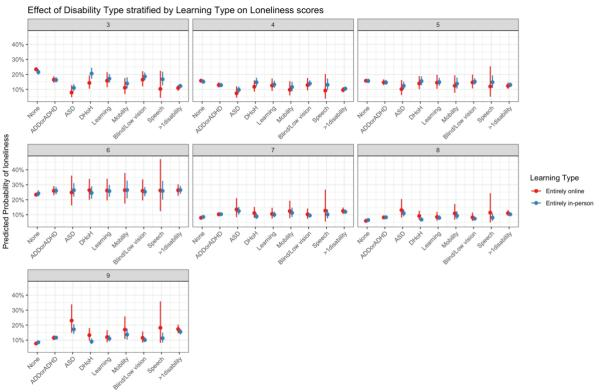
Supplemental Figure 1. Test of proportional odds for ordinal regression model 1: loneliness







Supplemental Figure 3. Predicted probability plots of loneliness for all disability types by learning type at covariate means.



Learning Type