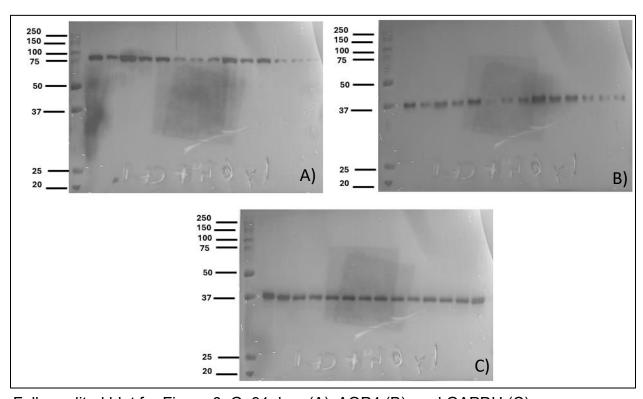



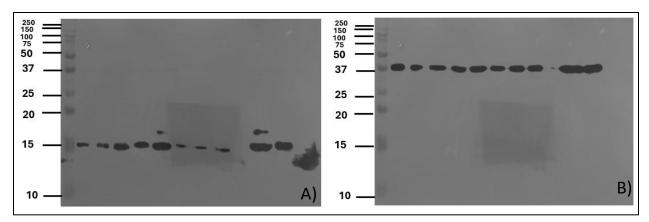
Full unedited blot for Figure 1. CB1 (A) and GAPDH (B).



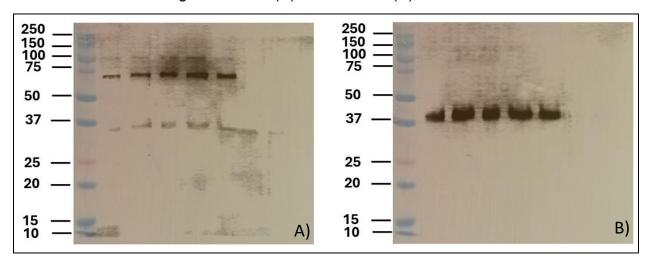
Full unedited blot for Figure 6. Gp91phox (A), AQP4 (B), and GAPDH (C).



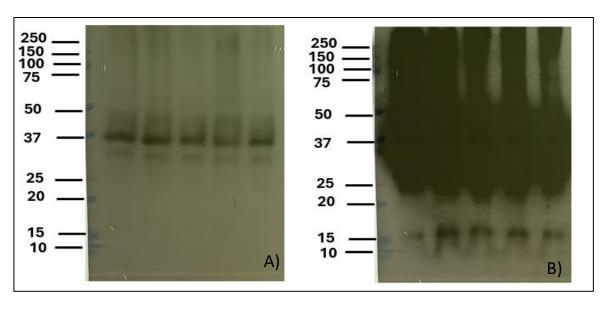
Full unedited blot for Figure 6, Gp91phox (A), AQP4 (B), and GAPDH (C).



Full unedited blot for Figure 9. Iba-1 (A) and GAPDH (B).



Full unedited blot for Figure 9. NF-kB (A) and GAPDH (B).



Full unedited blot for Figure 9. TNF- α (A) and GAPDH (B).