
Figure 3



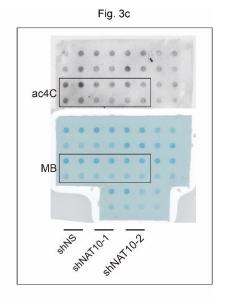


Fig. 3d

Singularity

Pan-acetyl

Pan-acetyl

GAPDH

Fig. 3d

kDa

-250

-130

-100

-70

-35

-35

-15

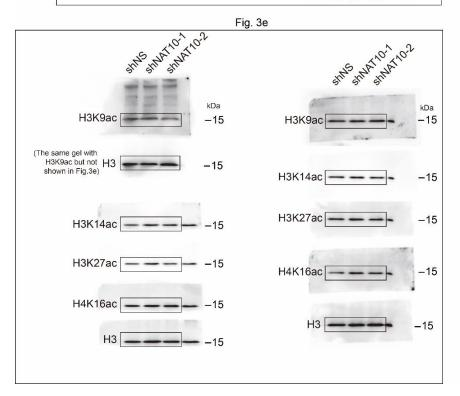


Fig. 3f




Fig. 3f

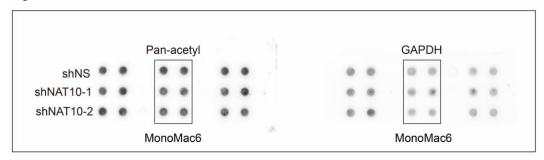


Fig. 3h

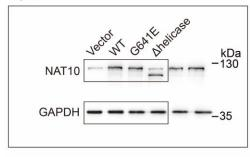


Fig. 3i

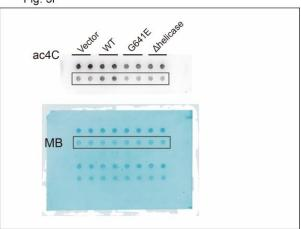


Fig. 3j

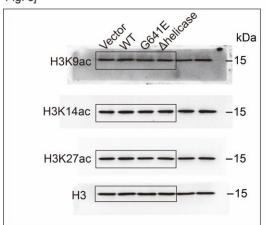


Fig. 3k

