MUTABLE a₁ OF THE En SYSTEM IN MAIZE^{1*}

PETER A. PETERSON

Agronomy Department, Iowa State University, Ames, Iowa

Received January 23, 1961

MUTABLE genes in maize are under the control of identifiable components that exhibit an unusual behavior. These components control the loci with which they are associated in that the action of a particular locus becomes altered when the component is intimately associated with it.

Characteristics of mutable genes include variable rates of mutability which are heritable and can be recognized as distinct pattern types, specificity between members of a mutable system, diverse pathways of mutation and the transposition of mutable gene components from one position to another in the genome. It is hypothesized that normal gene action is inhibited by controlling elements (Ds, McCLINTOCK 1951; Mp, BRINK and NILAN 1952; or I, PETERSON 1960a) when they are located in the vicinity of the affected locus. In certain cases the presence of a second element (such as En) is necessary before any expression of mutability can be discerned; i.e., in the absence of the second element, these inhibited loci appear to be stable recessives (Figure 2h).

The components of a mutable system exhibit a high degree of specificity. This is evident in the relationship between Ac and Ds in one system and En and I in another system. In addition to these, there are other two-element systems of mutability control such as a_1^{dt} -Dt (RHOADES 1941; NUFFER 1955) and a_1^{m-1} -Spm (McCLINTOCK 1956). The activators (Ac, Dt, Spm, En) do not affect any but their own specific inhibiting component (except in the case noted below) even though the same locus may be involved, such as the a_1 locus on chromosome 3. Each system is highly specific. For example, in tests of the interrelations of systems it was found that En does not cause the instability of McCLINTOCK's Ds component. There is, however, an interrelationship between Mp and Ds; Mp affects Ds instability (BARCLAY and BRINK 1954) and Ac affects P^{vv} mutability (BRINK 1958a).

Another characteristic of mutable gene systems is that the mutable components may move from one location to another, a feature which McClintock termed transposition. This is recognized in mutable gene stocks where stable standard dominant alleles at other loci have been observed to have become mutable (Mc-CLINTOCK 1951, 1953). In such a case, the problem is to determine if these new mutables respond to the components of the specific system in whose presence

¹ Journal Paper No. J-4041 of the Iowa Agricultural and Home Economics Experiment Station, Ames, Iowa. Project No. 1335.

* Cost of engraving figures was paid by the GALTON and MENDEL MEMORIAL FUND.

Genetics 46: 759-771 July 1961.

they arose. If this proves to be the case, such evidence would strongly suggest transposition—the transfer of mutable gene components from a mutating locus to a stable one.

In this paper, a new mutable which arose in a pale green mutable stock (*I-En* system) is described. In addition, it will be demonstrated that it responds to the components of the Enhancer system. Abstracts of this material have been reported (Peterson 1957, 1960b).

MATERIALS AND METHODS

The new mutable, a_1^m , arose in a pale green mutable stock. The mutability of a_1^m is recognized by the mutation of the a_1 allele to A_1 (colorless to colored—purple or red depending on the *pr* locus) and appears in both sporophyte and endosperm tissue. The a_1^m allele may also change to a nonmutating colorless allele. It was originally recognized in the field in 1952 as a sectored tassel. One fourth of the tassel was fully colored (reddish-purple) and the rest of the tassel had anthers with a colorless background and small reddish-purple stripes (Figure 1). Outcrosses were made with pollen from this tassel.

The genetic constitution of this original plant with reference to the a_1 locus was A_1/a_1^{dt} . A_1 is a full color allele and a_1^{dt} mutates to A_1 in the presence of Dt. Dt, however, was absent. It was verified by further tests that the A_1 allele and not the a_1^{dt} had mutated to a_1^{m} . The source of this particular A_1 allele was an unidentified midwestern inbred line.

The original mutable pattern was designated $a_1^{m(dense)}$ due to the dense appearance of the pattern of mutability (Figures 2b and 3a). Patterns of mutability are determined by the time (manifest in size of mutant area) and frequency (manifest in number of mutant areas) of mutation events (Table 1). The dense pattern type is intermediate in timing and possesses a high rate of mutability. From this original dense pattern other patterns showing a change in frequency (high or low) and timing (late or early) of the mutation events were recovered (Figure 3). Some of the kernels showing the diverse expression possible with a_1^m are shown in Figure 2. These patterns are based on inherent differences in the allele itself and are not due to modifiers, since in successive outcrosses (5–6 generations), a particular pattern shows a consistency in pattern type (Figure 3).

In addition to the above mentioned exceptional pattern types, a number of colorless kernels also appeared. Although all colorless kernels appear similar, genetic differences were demonstrated with appropriate tests. The origin of these colorless kernels as well as those showing pattern changes is not necessarily associated with a meiotic event since frequent somatic changes are observed (Figure 4). Germinal mutations to purple and intermediate pigmentation levels (pales) also occur.

The pales arising from a_1^m are generally lighter in color than the A^d pale alleles described by LAUGHNAN (1952). Although they are members of the same allelic series at the A_1 locus, they seem to have a different origin. The A^d pale allele



FIGURE 1.—Colored stripes on a colorless background of anthers of mutable plants showing the mutation from a_1^m to A_1 .

arises as a result of a crossover event (LAUGHNAN 1960). The pales of the a_1^m series are observed as somatic mutation and the germinal mutations are not necessarily associated with crossover events. Studies on the interaction of these allelic forms are in progress.

In order to expedite the detection and isolation of changes in the parent pattern, the mutable allele was almost universally carried in the heterozygous form with $a_1^{dt}sh_2$ and testcrossed by this parent. These two genes, a_1^{dt} , which is colorless and mutates in the presence of Dt and sh_2 , which results in a shrunken kernel, are .25 units apart. Thus, the a_1^{dt} allele is inherited with the sh_2 allele except for crossovers (1/800) appearing as colorless nonshrunken $(a_1^{dt}Sh_2)$.

In the following crosses, reference to mutable or colorless kernels denotes only the nonshrunken (Sh_z) kernels unless otherwise specified.

P. A. PETERSON

TABLE 1

Designation of symbols

$a_j^{m(dense)} =$ a very dense mutable pattern: mutates from colorless to color (purple or red, depending on pr)
Derivative
patterns <i>first letter</i> designates the timing of the mutation event
f = a <i>fine</i> pattern, late occurring mutation
e = early occurring
i = intermediate
second letter designates rate
h = high
m = medium
$l = \log low$
for example: $a_1^{m(f.m.)}$ late occurring, medium frequency mutation
$a_{r}^{m(r)} = $ colorless form that responds to En
$a_{i}^{m(nr)}$ = colorless form that does not respond to En
En = mutable component necessary for mutability to occur: appears at a_1 locus and by transposition becomes located at an independent position
I = mutable component adjacent to mutable locus which is hypothesized to inhibit gene activity
$I-En$ = two components of a specific system (contrast to other systems such as a_1-Dt , Spm, Ac-Ds)
Independent En — En in a chromosome position independent of the a , locus (with the $a_1^{m(r)}$ allele gives typical one mutable to one nonmutable when in heterozygous state)
Autonomous En — En at a , locus—(in backcross tests gives almost all mutables due to its presence adjacent to locus)
a_1^{dt} —colorless aleurone mutates to A_1 (colored aleurone) in presence of Dt ; in text, referred
to as a_1
Testcross—cross of the heterozygous type by the homozygous recessive

RESULTS AND DISCUSSION

The mutable allele here described has a dense pattern which is characterized by a very high rate of mutability (Figures 2b and 3a). Three types of changes are recovered in the nonshrunken (Sh_2) progeny of testcrosses of this allele $a_1^{m(dense)}Sh_2/a_1^{dt}sh_2 \times a_1^{dt}sh_2/a_1^{dt}sh_2$. These include kernel changes to fully colored and colorless, in addition to many permanent and heritable pattern alterations. An array of pattern types is recognized; these are due to differences in timing and frequency of mutation events (Figures 2 and 3 and Table 1). In addition to these pattern exceptions, colorless types appeared in a high frequency (Figure 3a). Two representative families that arose from testcrosses of this dense allele (out of more than 300 families) tested over a 5-year period are shown in Table 2.

Differences in the stability of individually isolated dense-mutable alleles can be observed between families 1958 492 and 1958 500 listed in Table 2. Although these two families represent pattern types that are phenotypically similar and

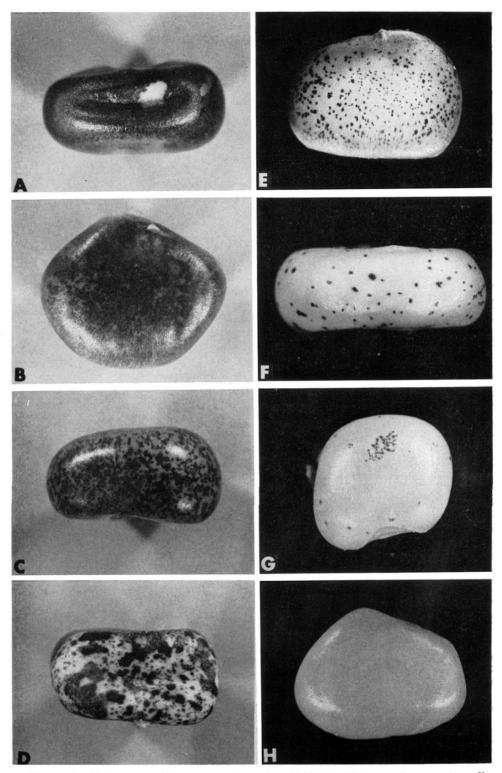


FIGURE 2.—Various mutable patterns of a_1^m (see Table 1). (A) very dense—universally recognized by the colorless sector; (B) dense; (C) f.h.; (D) i.m.; (E) f.m.; (F) f.l.; (G) low type with a reversion to f.h.; (H) colorless— $a_1^{m(r)}$ or $a_1^{m(nr)}$ depending on its response to *En*.

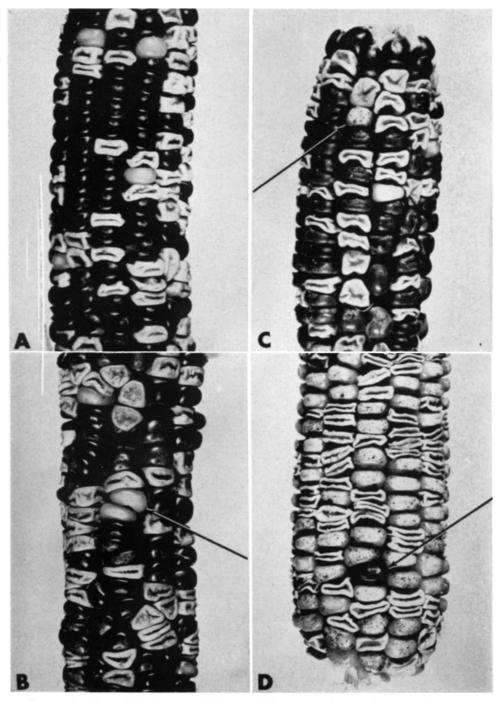


FIGURE 3.—The origin of pattern differences. These exceptions to the parental pattern are heritable; arrows indicate some of the exceptions. (A) dense with colorless exceptions. These exceptions are almost universally $a_1^{m(nr)}$ type. (B) $a_1^{m(f,h_{\cdot})}$ with 4 $a_1^{m(f,l_{\cdot})}$ exceptions (C) dense with a coarse exception. (D) a dense derivative in $a_1^{m(f,m_{\cdot})}$.




FIGURE 4.—Somatic change from a dense type mutable, $a_1^{m(dense)}$, to a stable, nonmutating allele $a_1^{m(nr)}$. The cross $a_1^{m(dense)}Sh_2/a_1^{dt}sh_2 \times a_1^{dt}sh_2/a_1^{dt}sh_2$. The dots seen on some of the kernels are the result of the action of Dt on the a_1^{dt} allele.

have a common origin, differences are nevertheless observed in the frequency of occurrence of colorless types arising from testcrosses. In 1958 492, the frequency of colorless types averaged 14.54 percent, while in 1958 500, it was 8.29 percent. Although there is variation in the frequency of colorless types among individual plants of a family, a common trend within a family does exist. Such a difference between families indicates that a similarity in pattern does not necessarily imply a similarity in mutational behavior.

Mutability is autonomously controlled in these original mutable alleles; i.e., in outcrosses and testcrosses most of the derived nonshrunken (Sh_2) progeny are mutable (Tables 2 and 3). This means that the mutability controller is closely

P. A. PETERSON

TABLE 2

1958 Source	Dense mutable	Colorless exceptions	Pattern exceptions	Total	Percent colorless exception
492-1	114	16	1 f.m.	131	12.21
-2	64	11	2 pale	77	14.28
3	166	15	0	181	8.29
-4	80	18	0	98	18.37
-5	125	33	1 f.m.	159	20.75
-6	179	43	0	222	19.37
-7	63	7	0	70	10.00
8	150	21	0	171	12.28
-9	185	38	1 f.m.	224	16.96
-10	130	18	0	148	12.17
-11	133	23	0	156	14.74
-12	176	20	0	196	10.20
-13	76	18	0	94	19.15
-14	81	14	0	95	14.74
Average					14.54
500-1	135	2	0	137	1.46
-2	60	8	0	68	11.76
-3	152	26	1 f.m.	179	14.52
-4	111	10	1 f.m.	122	8.20
5	98	7	0	106	6.60
-6	39	5	0	44	11.36
-7	149	18	0	167	10.78
8	139	3	0	143	2.10
-9	81	7	1 f.m.	89	7.86
Average					8.29

The occurrence of colorless types and pattern exceptions in testcross progenies* of individual ears from two dense mutable families (1958 492 and 500) arising from the cross $a_1^{m(dense)}Sh_2/a_1sh_2 \times a_1sh_2/a_1sh_2$

* Only nonshrunken (Sh_g) kernels are considered.

+ Used as 1959 56 (Table 3).

associated with the a_t locus. This apparent inherent control of mutability by the locus itself is referred to as autonomous type control (autonomous En). From the autonomous type, an independent control of mutability is derived.

In this case the mutability controller is not closely associated with the mutant locus but is on another chromosome (as is true for Dt with reference to a_i^{dt} and En with pg) assorting independently of the mutant locus in question. Kernels lacking this controller would be colorless (designated $a_i^{m(r)}$ and discussed later). This type of control was found in some of the derivatives of the dense allele and is observed in testcrosses where one half of the nonshrunken (Sh_2) kernels are mutable and one half colorless (Table 4). Therefore from a controller that was originally located at or near the a_i locus, an independently inherited controller arises.

The identity of the independent controller of mutability: Since from the auton-

$\text{Crossed} \times a_{I} sh_{z}$	Pattern	Segregation <i>a₁^m</i> :cl	Percent cl	Tested as 1959	Carries En		Response of c
					In <i>a₁sh₂</i> sibs	In cl	types to a known En
7 99B-2	dense	39:11	22.0	3	0	+	
7 101 B -3	dense	119:15	11.2	4	0	+	
7 155 B -1	dense	171:18	9.5	13		+	0
7 160A-6	dense	125:28	18.3	14	0	+	0
7 166B	dense	150:28	15.7	15	0	+	0
7 171B	dense	69:21	23.3	16	0	0	-
7 177A	dense	89:14	13.6	17	0	+	0
8 410-3	dense	79:15	15.9	30	0	+	0
7 291-1	dense	60:34	36.17	31		+	
7 291-5	dense	78:9	10.3	33	+	+	· _
7 292-5	dense	77:39	33.6	34	+	+	0
7 294-13	dense	149:22	12.9	35	0	4	
8 410-1	dense	166:12	6.7	43	+	+	
8 418-3	dense sectoring	135:26	9.9	45	0	+	
8 448-4	dense	75:16	17.6	51	0	÷	0
8 470-3	dense	175:20	10.3	55	+	Ó	0
8 492-5	dense	125:33	20.9	56	0	.0	
8 492-9	dense	185:38	17.0	57	+	0	
8 501-2	dense	101:30	22.9	58	+	0	
8 448-6	dense	120:19	13.7	59	÷	0	·
8 503-6	dense	107:36	25.2	60	+	0	
8 502-6	dense	204:31	13.2	60	÷	+-	0

* Only nonshrunken (Sh_2) kernels considered in ratios. Mutability did not occur in any tests of the $a_i sh_2/a_i sh_2$ deriva-bits with the sib colorless types.
0 This test not completed.
— Negative test.
+ Positive test.
cl Colorless as in Figure 2h and 3a.

TABLE 4

Progeny of typical testcrosses of mutable plants carrying independent En showing the segregation of mutable to colorless types: the cross $a_1^{m(r)}Sh_2/a_1sh_2 En/+ \times a_1sh_2/a_1sh_2^*$

1959	No. of mutable	No. of colorless	Exceptions	Total	Percent cl
297-1	59	68	0	127	53.54
2	55	53	0	108	49.07
3	98	102	0	200	51.00
4	110	103	0	213	48.36
3061	64	59	0	123	47.97
-2	67	80	0	147	54.42
3	60	69	0	129	45.73
-4	75	59	0	134	44.03
5	65	59	0	124	47.58
6	73	75	0	148	50.67
-7	58	63	0	121	52.07

• Only nonshrunken (Sh_z) kernels considered.

omous control of mutability an independent control is derived, the factor controlling mutability must be transposed from one location to another position in the genome. The independent controller-type is recognized by a testcross $(a_1^mSh_2/a_1sh_2 \times a_1sh_2/a_1sh_2)$ ratio of 1 mutable nonshrunken:1 colorless nonshrunken (Table 4). The independent factor controlling mutability is present in the mutable (a_1^m) kernels and absent in the colorless ones. It would then follow that among the a_1sh_2/a_1sh_2 segregants from the above cross, one half possess the independent factor following random assortment. When a number of these a_1sh_2/a_1sh_2 segregants from testcrosses of independent types are tested against colorless kernels— $a_1^{m(r)}$ —that are known to respond in the presence of the independent factor, mutability results on the ears in approximately half of the crosses. This indicates the existence in these a_1sh_2/a_1sh_2 segregants of a controlling factor assorting independently.

Is this independent controller identical to the Enhancer (En) of the pg system (PETERSON 1960a)? It may be recalled that En causes the pale green stable allele to become mutable. The following evidence demonstrates that the controller of a_1^m mutability is En.

To demonstrate the relationship between a_1^m and pg^m , it is necessary to prove that the independent controller which causes the derived colorless form to become mutable also causes the pale green stable to become mutable. (The symbols associated with the particular alleles in the cross are described in Table 1.)

The results show that pg mutability is associated with mutability of the colorless allele $(a_i^{m(r)}$ —Table 1) and conversely the pg allele does not become mutable when the $a_i^{m(r)}$ allele remains immutable (Table 5). Since the factor controlling pg mutability is En, the factor causing a_i^m mutability must also be En. These correlative tests are a confirmation that the new mutable does indeed belong to the En system. In retrospect, one can say that a previously dominant allele (A_i) is changed to a mutable form, a_i^m , by the transposition of mutable components from the Pg locus to the A_i locus. These two mutables respond to the same specific elements (I and En). They have no relation to other systems such as Ac—Ds or a_i —Dt. The $a_i^{m(r)}$ allele which becomes mutable in the presence of En does not respond to Dt nor to Ac; in the presence of Dt and without En, the kernels are stable and colorless. Demonstration of the relationship between a_i^m and pg^m seems proof that the transposition of the elements of the En system, I and En, lead to the origin of a new mutable.

Autonomous mutability: It was originally hypothesized that the dense allele was autonomous. In view of the high frequency of colorless types, consideration should be given to the possibility that this allele is not autonomous but that these colorless types arise from the independent assortment of more than one En. It may be recalled that the presence of En is necessary for the colorless form to become mutable and, in addition, it is known that more than one En may exist in the genome. If, for example, three En elements were assorting independently in a testcross $(En_1/+, En_2/+, En_3/+)$, one eighth of the resulting progeny would lack En and be nonmutable. Such a rate (12 percent) is very similar to the rate

MUTABILITY CONTROL

TABLE 5

The test of similarity in response of $a_1^{m(r)}$ and pg^s to En. The cross +/pg^sA₁A₁ × Pg/Pg a_1sh_2/a_1sh_2 Two kinds of F₁ plants.* One half Pg/pg^s A₁Sh₂/a₁sh₂ no mutable factor. One half Pg/pg^s A₁Sh₂/a₁sh₂ with mutable factor.

F₁ selfed and tested on $a_1^{m(r)}$.

Source		Gave a_i mutable in progeny of \bigotimes		Did not give a_i mutable in progeny of \bigotimes		
	Total no. of ears	Segregates pg^m and pg^s	Segregates Only pg*	Segregates pg^m and pg^s	Segregates Only pg ^s	
1958		· ·		•		
1370	8	4	0	0	4	
1371	4	1	0	0	3	
1372	3	2	1+	0	0	
1373	12	8	0	0	4	
1959						
1040	20	9	0	0	11	
		24	1	0	22	

* Only the F, plants with pg^s are shown, since only these are relevant to the experiment.

⁺ Only exception to simultaneous induction of instability in pg^s and $a_1^{m(r)}$. In all other cases, the occurrence of pg^m is correlated with a_1 mutability.

(X) Self-pollination.

of stables appearing among the testcross progeny of the autonomous alleles (Tables 2 and 3). Crosses were made to try to resolve this problem.

The autonomous alleles in crosses have always been carried as heterozygotes with a^{dt} and sh_2 on the homologous chromosome in the form $a_1^{m(dense)}Sh_2/a_1^{dt}sh_2$. It was previously noted that a_1 and sh_2 are so closely linked that colorless crossovers (a_1Sh_2) appear at the rate of 1/800 in testcrosses. Under the assumption that the high rate of colorless forms is based on many En assorting independently, one could then test for the presence of En in the a_1sh_2 segregants. The presence of En is detected by testing the a_1sh_2 segregants as well as the colorless exceptional types originating from the cross $a_1^{m(dense)}Sh_2/a_1sh_2 \times a_1sh_2/a_1sh_2$. This was done by crossing these two types, a_1sh_2 segregants and colorless forms, by $a_1^{m(r)}$. If mutability is observed in these tests, En must be present. If only colorless forms appear, then En is absent. Progenies from the two crosses involving this a_1sh_2 and colorless Sh_2 segregants were examined.

In one type of cross, that between the shrunken segregants and their colorless sibs from testcrosses of assorted mutable alleles (Table 2), mutable progeny were not obtained. This indicates that the colorless types were not due to the segregation of En and must arise from mutation events. In crosses of these same a_1sh_2 segregants with a known $a_1^{m(r)}$ mutability resulted, but mutability also resulted when the colorless sibs were tested in this same manner; therefore En must be present. These colorless forms were then tested by crossing them with a known En stock. In these tests, En again was not effective since mutability did not result.

It is obvious from these tests that the colorless forms are not mutable in the presence of En. Such results indicate that these colorless forms derived as exceptional types from testcrosses of the dense mutable alleles are nonresponsive to En and therefore are designated $a_i^{m(nr)}$. This allele would correspond to a^{dl} originating from a_i^{dt} in Dt stocks (RHOADES 1941). A similar nonmutable allele was found in the mutable pericarp series. This stable type possesses the mutability controller, Modulator, at the P locus (BRINK 1958a). In the Ac-Ds system, similar nonresponding bz derivatives are obtained (McCLINTOCK 1956).

It has been shown that the high rate of incidence of colorless forms among the testcrosses of autonomous alleles is due to mutation. Although En is carried in multiple in these stocks, the colorless forms do not result from the independent assortment of En since they are not mutable when En is present.

In addition, this experiment has uncovered a second type of colorless allele, $a_1^{m(nr)}$, which does not respond in the presence of En. This colorless allele, $a_1^{m(nr)}$, is differentiated from the other colorless allele, $a_1^{m(r)}$ that does respond in the presence of *En*. (The superscript r = responds and nr = does not respond to *En*). These two alleles are then isoalleles in the original sense since they are phenotypically alike and can be differentiated only by more definitive tests (in this case, response to En). These are similar to isoalleles described in Neurospora (HOROWITZ and FLING 1953: WEBBER 1960) and in Drosophila (STERN and SCHAEFFER 1943) which are distinguished by temperature sensitivity of the gene product, histidine biosynthesis and by mutation sequence, respectively. There have been many reports of wild-type isoalleles which are distinguishable mainly on their differential rate of mutability (LEFEVRE 1955; GREEN 1959). A similar difference in mutability of seemingly identical alleles is evident among a number of $a_1^{m(dense)}$ alleles in their rate of change from mutable to colorless forms (Tables 2 and 3). Many of these cases of isoalleles reaffirm the notion that phenotypic expression is not the only indicator of the potential expression of the gene in question. This suggests a wide latitude in genic alterations that are subliminal and do not result in phenotypic differences. These are therefore not readily ascertained.

In a sense the origin of the $a_i^{m(nr)}$ allele reminds one of BRINK's paramutation event in that this colorless form is a permanent change caused by the presence of another element, *En*. It is distinguished from a paramutation event (BRINK 1958b) in that the change is not universal and not necessarily invariable since changes can result in altered pattern expressions, in addition to the nonmutable colorless forms. It might, however, be a form of the same kind of event.

SUMMARY

A new mutable gene at the a_i locus (a_i^m) originated from an A_i allele in a pale green mutable stock.

The mutability of the original a_i^m allele is autonomously controlled, i.e., the control of mutability is intimately associated with the a_i locus. From this type an independent controller located independently of the a_i locus has been isolated.

In addition it was found that the mutability controller of a_1^m also causes pg to be mutable. From these and other results, the a_1^m controller must be identical to En (Enhancer) of the pg system. This finding is indicative of a transposition event—the transfer of the mutable components of pg to the a_1 locus.

A wide range of patterns is derived from the original mutable pattern (dense) and these include various pigmentation types. In addition colorless types arise, some of which respond to *En*. The nonresponding type occurs at a high rate and represents an irreversible loss of color potential at this locus.

The relations between different alleles of a mutable series and isoalleles in general and paramutation events are discussed.

LITERATURE CITED

- BARCLAY, P. C., and R. A. BRINK, 1954 The relation between modulator and activator in maize. Proc. Natl. Acad. Sci. U.S. **40**: 1118–1126.
- BRINK, R. A., 1958a A stable somatic mutation to colorless from variegated pericarp in maize. Genetics 43: 435-447.
 - 1958b Paramutation at the *R* locus in maize. Cold Spring Harbor Symposia. Quant. Biol. **23**: 379–391.
- BRINK, R. A., and R. A. NILAN, 1952 The relation between light variegated and medium variegated pericarp in maize. Genetics **37**: 519–544.
- GREEN, M. M., 1959 The discrimination of wild-type isoalleles at the white locus of Drosophila melanogaster. Proc. Natl. Acad. Sci. U.S. 45: 549-553.
- HOROWITZ, N. H., and M. FLING, 1953 Genetic determination of tyrosinase thermostability in Neurospora. Genetics **38**: 360-374.
- LAUGHNAN, JOHN R., 1952 The action of allelic forms of the gene A in maize. IV. On the compound nature of A^b and the occurrence and action of its A^d derivatives. Genetics **37**: 375–395.

1960 Symposia on mutation and plant breeding (In Press).

- LEFEVRE, G., JR., 1955 Mutation isoalleles at the yellow locus in *Drosophila melanogaster*. Genetics 40: 374-387.
- McCLINTOCK, BARBARA, 1951 Chromosome organization and genic expression. Cold Spring Harbor Symposia Quant. Biol. 16: 13-47.
 - 1953 Induction of instability at selected loci in maize. Genetics 38: 579-599.
 - 1956 Controlling elements and the gene. Cold Spring Harbor Symposia Quant. Biol. 21: 197-216.
- NUFFER, M. G., 1955 Dosage effect of multiple Ds loci on mutation of a in the maize endosperm. Science 121: 399-400.
- PETERSON, PETER A., 1957 A new mutable at the A_j locus in maize (a_j^m) . (Abstr.) Genetics **42**: 388–389.

1960a The pale green mutable system in maize. Genetics 45: 115–133.

- 1960b Mutable gene control in maize. (Abstr.) Genetics 45: 1005.
- RHOADES, M. M., 1941 The genetic control of mutability in maize. Cold Spring Harbor Symposia Quant. Biol. 9: 138–144.
- STERN, C., and E. W. SCHAEFFER, 1943 On wild-type isoalleles in Drosophila melanogaster. Proc. Natl. Acad. Sci. U.S. 29: 361-367.
- WEBBER, B. B., 1960 Genetical and biochemical studies of histidine-requiring mutants of Neurospora crassa. II. Evidence concerning heterogeneity among hist-3 mutants. Genetics 45: 1617–1626.