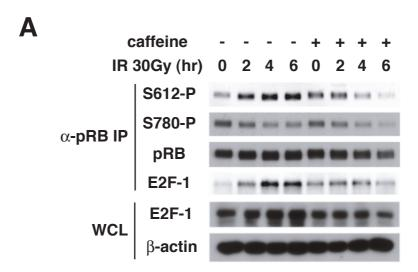
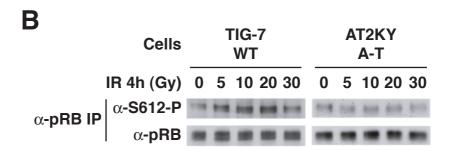
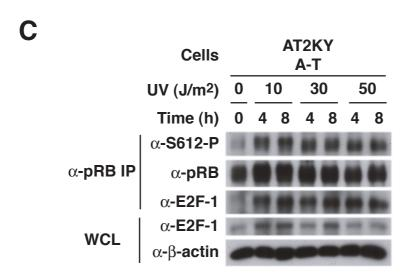
Supplementary Figure S3







- (A) MCF7 cells were pretreated with or without 5mM of caffeine for 1h and subsequently exposed to 30Gy of IR for the indicated periods. Cell lysates were immunoprecipitated with anti-pRB antibody and a Western blot analysis was performed.
- (B) Dose-dependent Ser612 phosphorylation of pRB after IR treatment.
- (C) Ser612 phosphorylation and pRB-E2F-1 binding were induced after UV treatment in AT2KY cells.