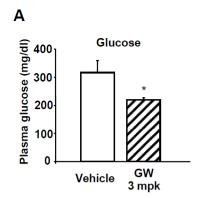
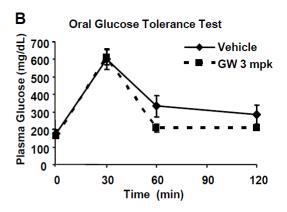
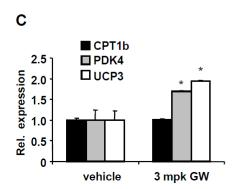
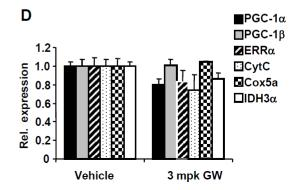
Supplementary Fig.









SUPPLEMENTARY FIGURE LENDENDS

GW501516-induced effects on glucose homeostasis and muscle mitochondrial gene expression in ob/ob mice. ob/ob mice were treated once daily with 3 mpk GW501516 for 3 weeks. A. Plasma glucose was measured at day 19 post-treatment after 4 hr fast. B. OGTT from basal vs. vehicle, n=8, *p≤0.05. C & D. Quadriceps muscle were isolated. RNA was extracted and Q-PCR was performed to determine the mRNA levels of the indicated genes. Data are mean \pm SEM, n=8, *p≤0.05 for vehicle vs. GW501516.