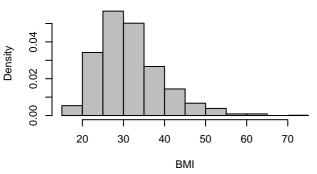
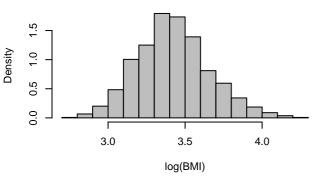
**Histogram of BMI** 

Normal Q-Q Plot

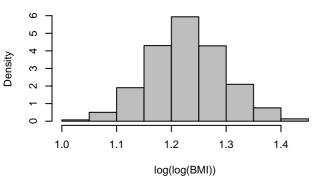


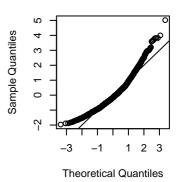


Histogram of Log(BMI)

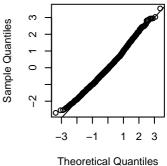


Histogram of Log(Log(BMI))

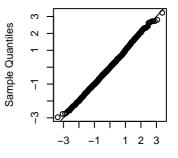




Normal Q-Q Plot



Normal Q-Q Plot



**Theoretical Quantiles**