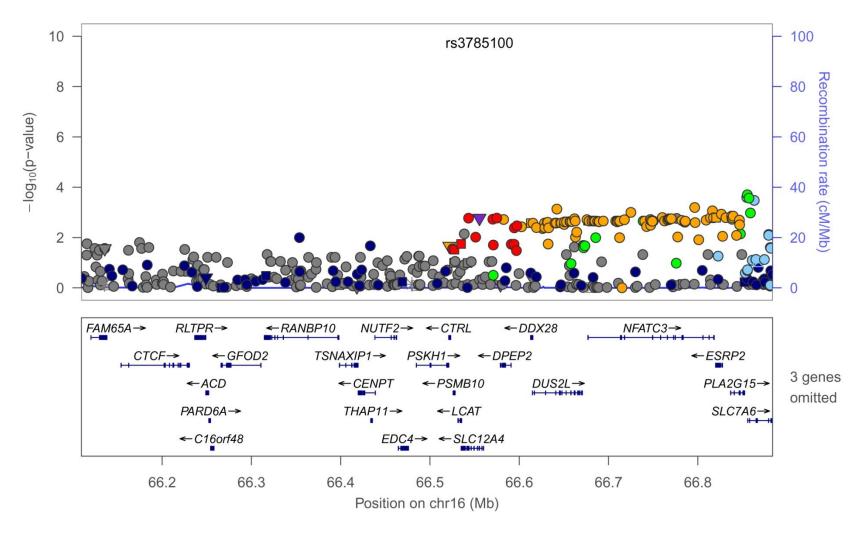
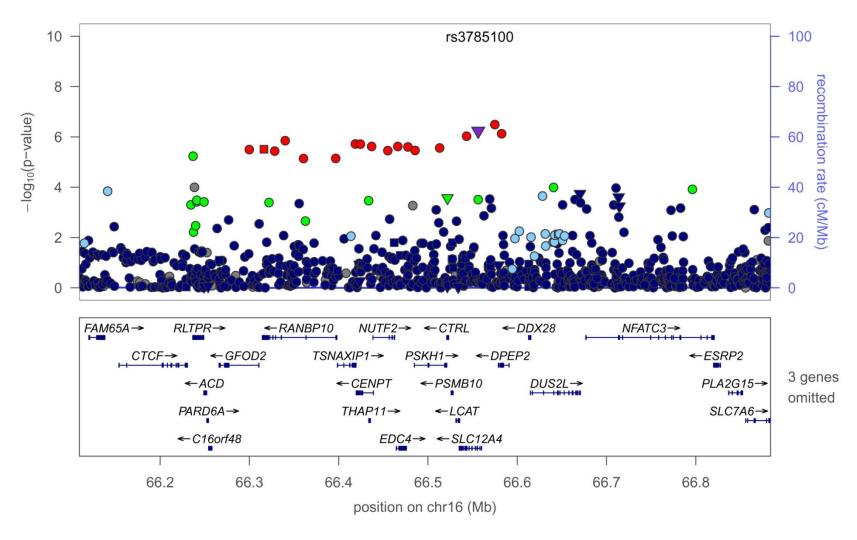


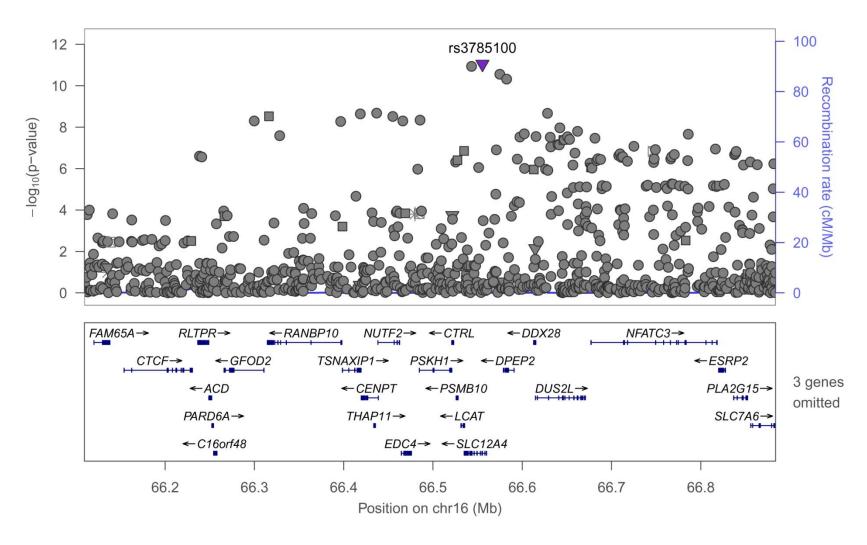
**Figure S4A.** Association at HDL-C locus *LCAT* in Europeans. Index SNP rs3785100 (*SLC12A4*-E4G) is the variant showing the strongest evidence of association in trans-ethnic meta-analysis.



**Figure S4B.** Association at HDL-C locus *LCAT* in East Asians. Index SNP rs3785100 (*SLC12A4*-E4G) is the variant showing the strongest evidence of association in trans-ethnic meta-analysis.



**Figure S4C.** Association at HDL-C locus *LCAT* in African Americans. Index SNP rs3785100 (*SLC12A4*-E4G) is the variant showing the strongest evidence of association in trans-ethnic meta-analysis.



**Figure S4D.** Association at HDL-C locus *LCAT* in trans-ethnic meta-analysis.