## **RESEARCH REPORTS**

Clinical

S.M. Levy<sup>1,2\*</sup>, J.J. Warren<sup>1</sup>, K. Phipps<sup>3</sup>, E. Letuchy<sup>2</sup>, B. Broffitt<sup>1</sup>, J. Eichenberger-Gilmore<sup>1,4</sup>, T.L. Burns<sup>2,5</sup>, G. Kavand<sup>1</sup>, K.F. Janz<sup>2,6</sup>, J.C. Torner<sup>2</sup>, and C.A. Pauley<sup>1,4</sup>

<sup>1</sup>Department of Preventive & Community Dentistry, University of Iowa College of Dentistry, Iowa City, IA, USA; <sup>2</sup>Department of Epidemiology, University of Iowa College of Public Health, Iowa City, IA, USA; <sup>3</sup>Oral Health Research Consultant, Morro Bay, CA, USA; <sup>4</sup>Institute for Clinical and Translational Sciences, University of Iowa, Iowa City, IA, USA; <sup>5</sup>Department of Pediatrics, University of Iowa College of Medicine, Iowa City, IA, USA; and <sup>6</sup>Department of Health and Human Physiology, University of Iowa College of Liberal Arts, Iowa City, IA, USA; \*corresponding author, steven-levy@uiowa.edu

J Dent Res DOI: 10.1177/0022034514520708

Effects of Life-long Fluoride Intake on Bone Measures of Adolescents: A Prospective Cohort Study

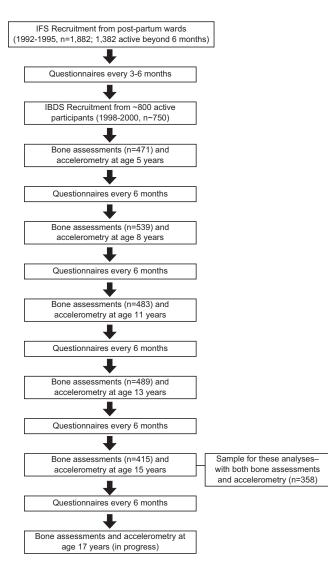
## **APPENDIX**

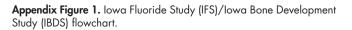
Appendix Table. Descriptive Statistics for Fluoride, Calcium, and Vitamin D Intake and MVPA by Gender

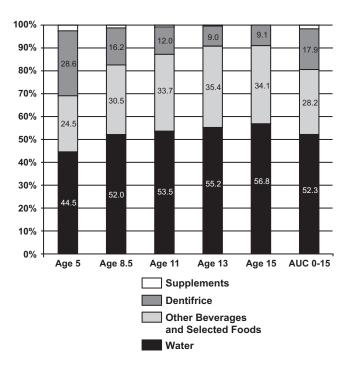
Variable	•					·							
	Ν	Mean	SD	Percentiles of Distribution									
				min	pl	р5	p10	p25	p50	p75	p90	p99	max
Females													
Cumulative fluoride intake AUC for birth to 15 yrs (mg/day)	183	0.66	0.24	0.26	0.28	0.36	0.38	0.48	0.63	0.82	0.96	1.53	1.54
Calcium intake at age 15 yrs (mg/day)	174	779.99	386.53	141.34	190.03	297.84	355.67	497.67	724.81	964.74	1,251.25	2,398.59	2,507.89
Vitamin D intake at age 15 yrs (IU/day)	174	195.46	169.07	3.60	9.60	27.60	48.00	92.40	149.40	252.00	364.80	760.80	1,370.40
Actigraph MVPA (min/day)	131	26.23	17.09	1.75	1.75	5.00	7.25	13.20	23.00	37.40	49.60	73.20	87.25
Males													
Cumulative fluoride intake AUC for birth to 15 yrs (mg/day)	175	0.78	0.30	0.25	0.29	0.38	0.45	0.57	0.71	0.96	1.23	1.62	1.85
Calcium intake at age 15 yrs (mg/day)	168	1,043.24	512.93	248.09	256.08	381.37	495.29	676.83	955.19	1,226.50	1,855.85	2,755.32	2,977.02
Vitamin D intake at age 15 yrs (IU/day)	168	266.77	163.41	22.80	24.00	57.60	88.80	145.20	234.00	343.20	524.40	730.80	753.60
Actigraph MVPA (min/day)	140	38.41	19.33	3.20	6.40	11.28	15.71	23.33	35.25	52.40	62.31	95.40	96.00

MVPA, moderate- and vigorous-intensity physical activity.

Levy et al.







Appendix Figure 2. Mean percentages of fluoride intake from major sources (N = 358).