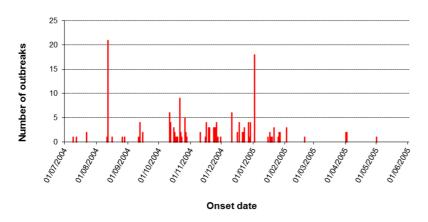
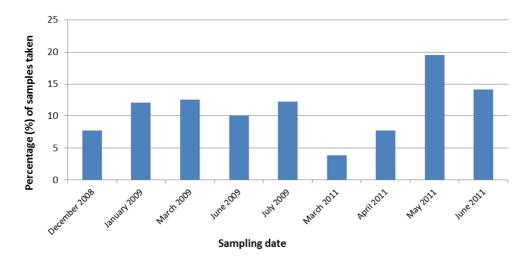
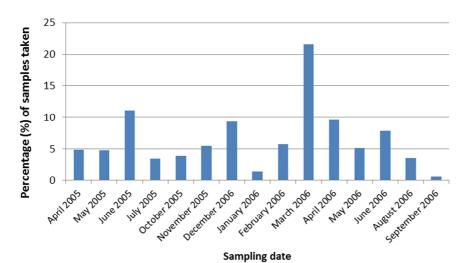
Figure S1. Temporal distribution of HPAI H5N1 confirmed outbreaks in lower-Northern Thailand (A), and of percentages (%) of poultry samples taken in the Red River Delta (B) and Vietnam highlands (C).



(A) lower-Northern Thailand (n=1032 villages monitored)

(B) Red River Delta, Vietnam (n=3234 samples)





(C) Vietnam highlands (n=1531 samples)