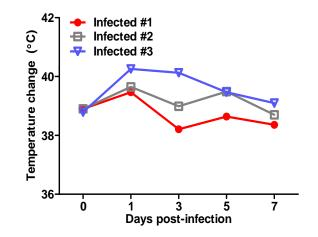
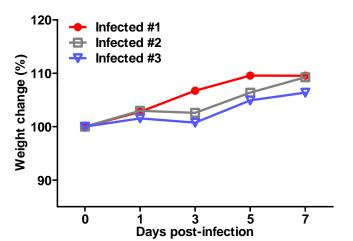
## A MDk/W452( H5N8)



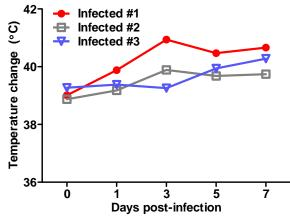


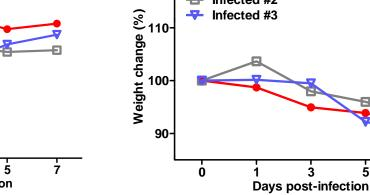
Infected #1

Infected #2

Infected #3

B En/W149( H5N1)



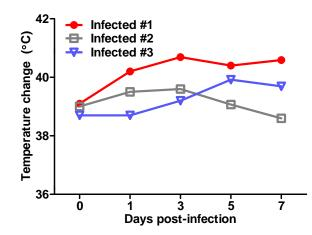


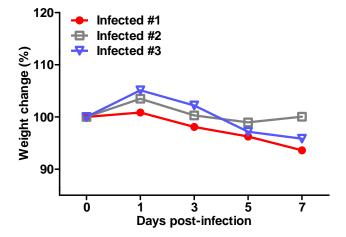
120-

8

9

C MDk/W401( H5N1)





3

**5** 

7

**Supplementary Figure S6 Body weights and temperatures of ferrets.** Three ferrets per virus group were inoculated intranasally with 10<sup>6</sup> EID<sub>50</sub> in a 1 mL volume of MDk/W452(H5N8) **(A)**, En/W149(H5N1) **(B)**, or MDk/W401(H5N1) **(C)**. Rectal temperatures and body weights were measured at 1, 3, 5, 7, 9, 11, and 14 dpi. Animal numbers correspond to those shown in Supplementary Figures 3D-3F and Supplementary Table S6.