

Figure 6B

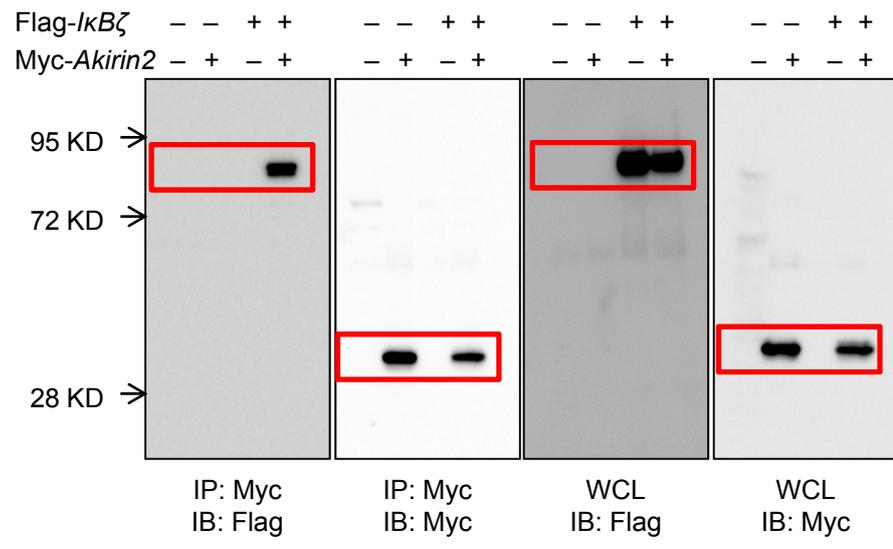


Figure 6C

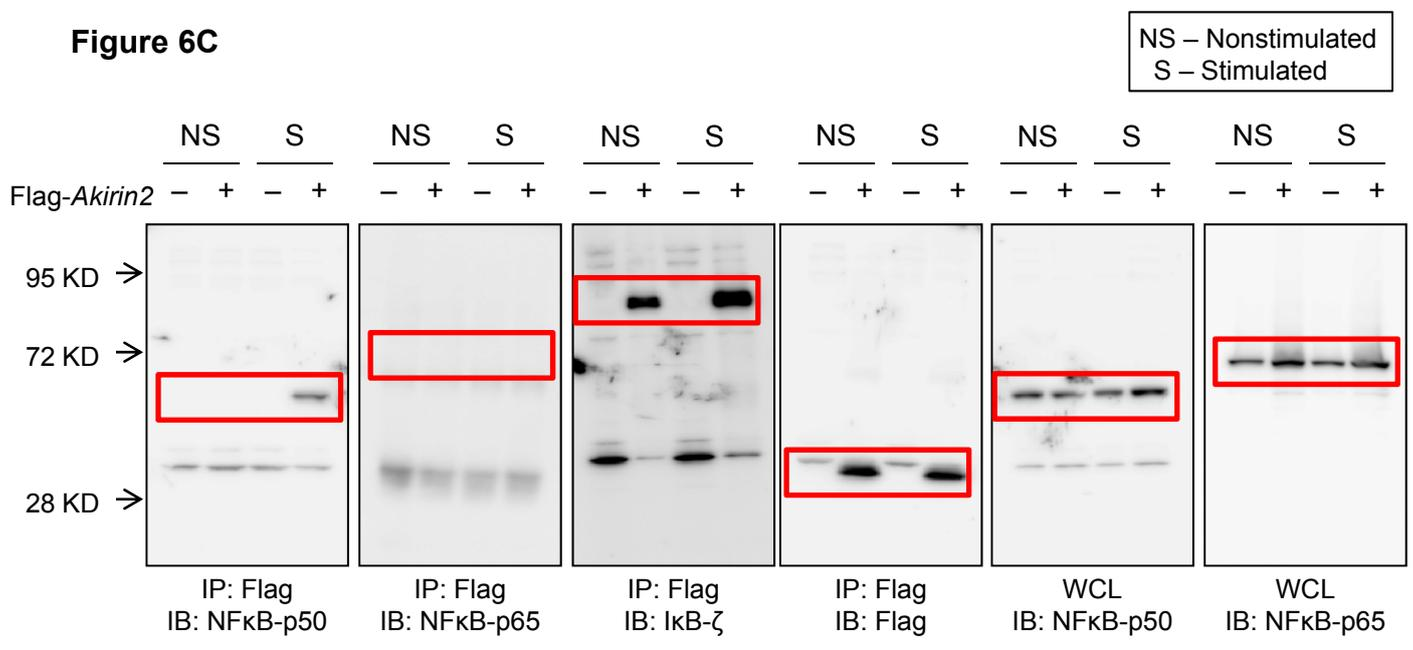


Figure 6D Upper panel

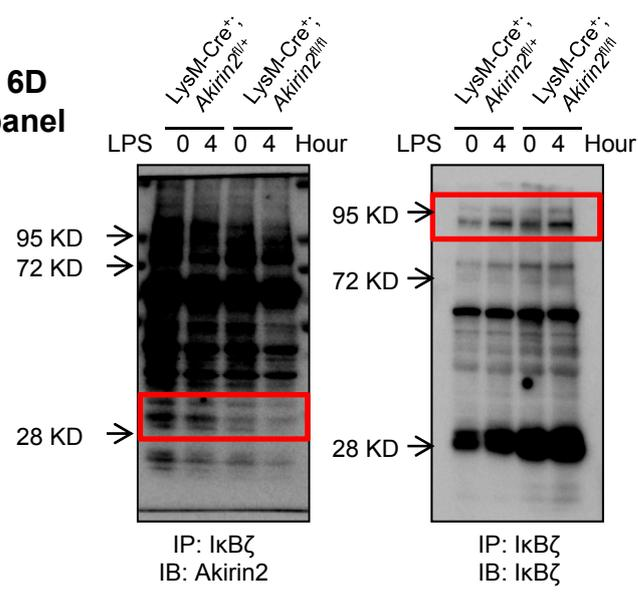


Figure 6D Lower panel

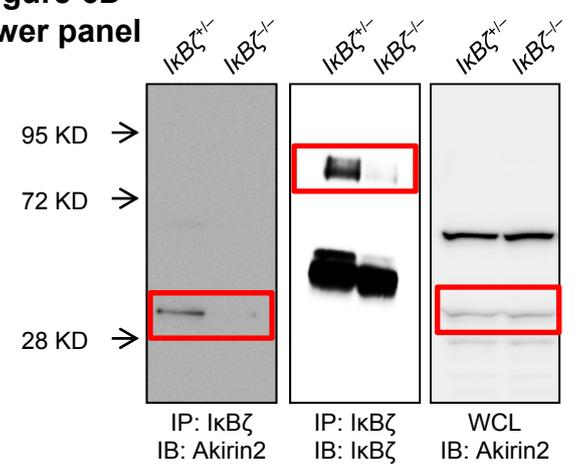


Figure 6F

Flag-I κ B ζ (FL)	-	-	+	+	+	+	-	-	+	+	+	+	-	-	+	+	+	+	-	-	+	+	+	+
Myc-Akirin2 (FL)	-	+	-	-	-	+	-	+	-	-	-	+	-	+	-	-	-	+	-	+	-	-	-	+
Myc-Akirin2 (Δ 1-30)	-	-	-	+	-	-	-	-	-	+	-	-	-	-	-	+	-	-	-	-	-	+	-	-
Myc-Akirin2 (Δ 151-203)	-	-	-	-	+	-	-	-	-	-	+	-	-	-	-	-	+	-	-	-	-	-	+	-

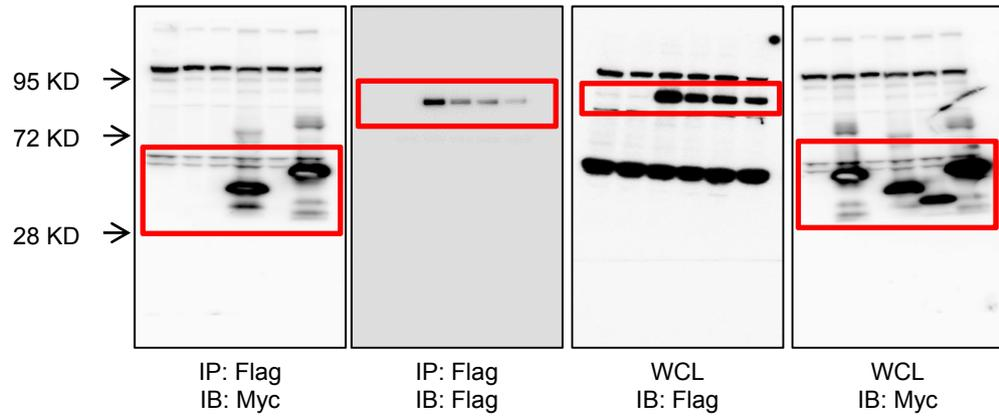


Figure 6H

Myc-Akirin2 (FL)	-	+	-	+	+	+	-	+	-	+	+	+	-	+	-	+	+	+
Flag-I κ B ζ (FL)	-	-	+	-	-	+	-	-	+	-	-	+	-	-	+	-	-	+
Flag-I κ B ζ (Δ 1-179)	-	-	-	-	+	-	-	-	-	-	+	-	-	-	-	-	+	-
Flag-I κ B ζ (Δ 439-718)	-	-	-	-	-	+	-	-	-	-	-	+	-	-	-	-	-	+

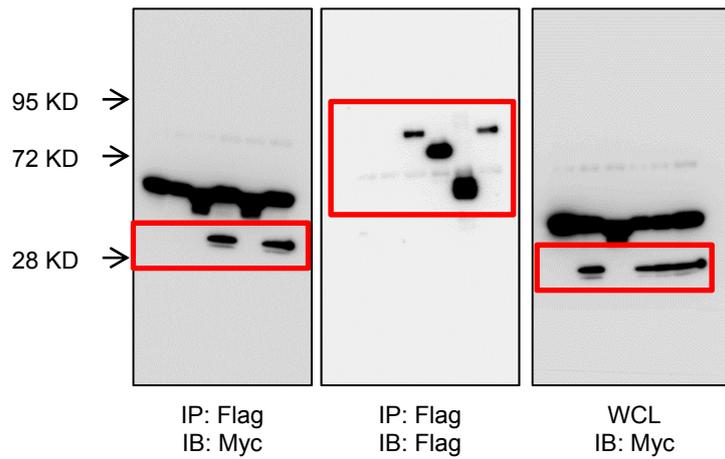


Figure 6I

Myc-Baf60a	-	-	-	+	+	+	-	-	-	+	+	+	-	-	-	+	+	+	-	-	-	+	+	+
Flag-Akirin2 (FL)	-	+	-	-	+	-	-	+	-	-	+	-	-	+	-	-	+	-	-	+	-	-	+	-
Flag-Akirin2 (Δ 151-203)	-	-	+	-	-	+	-	-	+	-	-	+	-	-	+	-	-	+	-	-	+	-	-	+

