Figure S1A


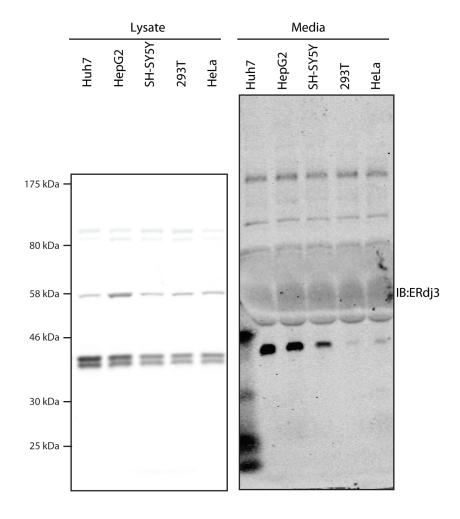


Figure S1C



Media Lysate Huh7 Huh7 [Tg] (μM) 0 1 10 [Tg] (μM<u>) 0 1</u> 10 Figure S1D 175 kDa **–** 175 kDa **–** 80 kDa **-**80 kDa **-**58 kDa = 58 kDa -46 kDa 46 kDa 30 kDa **-**30 kDa -25 kDa **—** 25 kDa — IB:ERdj3 IB:ERdj3 175 kDa **-**80 kDa -58 kDa -46 kDa 30 kDa -25 kDa **-**IB:KDEL 175 kDa **-**80 kDa -58 kDa -46 kDa 30 kDa – 25 kDa **-**IB:β-actin

Figure S1E

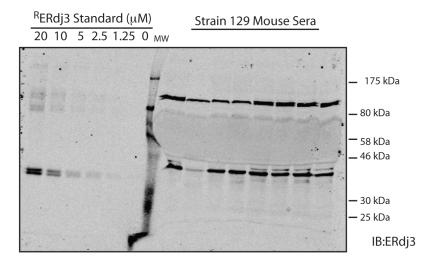


Figure S1F

