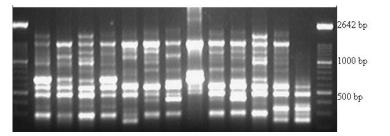
1 2 3 4 5 6 7 8 9 10 11 12 13 14 15

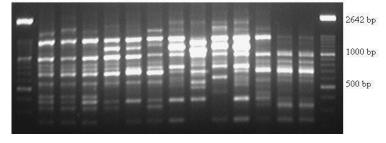


А

В

С





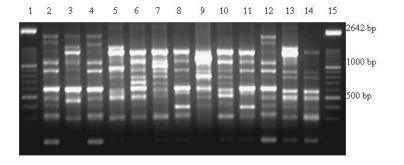


Figure S2. RAPD fingerprinting of the 13 S. aureus strains studied.