## Murine Glomerular Leukotriene B<sub>4</sub> Synthesis

Manipulation by (n-6) Fatty Acid Deprivation and Cellular Origin

James B. Lefkowith,\* Aubrey R. Morrison,\* and George F. Schreiner<sup>†</sup> Departments of Medicine, Pharmacology,\* and Pathology,<sup>‡</sup> Washington University School of Medicine, St. Louis, Missouri 63110

## Abstract

Leukotriene (LT) B<sub>4</sub> is an important pro-inflammatory autocoid. In order to investigate the potential role of this eicosanoid in renal inflammation, in this study we determined the capability of glomeruli to synthesize this mediator. Glomeruli were able to synthesize LTB<sub>4</sub> when provided with exogenous substrate in a dose-dependent fashion in the presence of ionophore A23187. Ionophore, although by itself a weak agonist for LTB<sub>4</sub> formation, was required for LTB<sub>4</sub> production from exogenous arachidonate. The identity of LTB<sub>4</sub> was confirmed by specific radioimmunoassay, high pressure liquid chromatography, and gas chromatography/mass spectrometry. The synthesis of LTB<sub>4</sub> was inhibited by BW755C (a lipoxygenase/cyclooxygenase inhibitor) but not indomethacin. Essential fatty acid (EFA) deficiency, obtained by the deprivation of (n-6) fatty acids, is known to exert a protective effect in renal inflammatory states. This dietary manipulation markedly attenuated the ability of glomeruli to synthesize LTB<sub>4</sub>. In contrast, the synthesis of cyclooxygenase products from exogenous arachidonate was increased by EFA deficiency. Because EFA deficiency has been shown to deplete glomeruli of resident mesangial macrophages, it was hypothesized that this effect accounted for the diminished LTB<sub>4</sub> synthesis. To test this hypothesis, glomeruli were depleted of macrophages using x-irradiation. Glomeruli from these animals exhibited a marked decrease in LTB<sub>4</sub> synthesis. Glomerular synthesis of cyclooxygenase products was unaffected by irradiation. In sum, glomeruli have the capability to synthesize LTB<sub>4</sub>, and this capacity is correlated with the presence of glomerular macrophages. EFA deficiency attenuates the ability of glomeruli to synthesize LTB<sub>4</sub> by depleting them of macrophages.

#### Introduction

Leukotriene (LT)  $B_4$  is an important pro-inflammatory mediator. This autocoid has been shown to induce leukocyte chemotaxis (1), to cause leukocyte adherence to endothelial cells (2), to activate and aggregate leukocytes (3), and to cause vascular changes in synergy with prostaglandin  $E_2$  (4). The potential role of LTB<sub>4</sub> in inflammation is underscored by studies which show that dietary polyunsaturated fatty acid modulation exerts an anti-inflammatory effect (5–7). Both essential fatty acid (EFA)<sup>1</sup> deficiency and (n-3) fatty acid enrichment

J. Clin. Invest. © The American Society for Clinical Investigation, Inc. 0021-9738/88/11/1655/06 \$2.00 Volume 82, November 1988, 1655–1660 have been shown to inhibit LTB generation by leukocytes. In the former case, 20:3(n-9), the fatty acid that uniquely accumulates in the deficiency state (8), is metabolized to  $LTA_3$  (9). This reactive intermediate binds to LTA hydrolase and prevents the synthesis of LTB of either the 3 or 4 series, that is, from either 20:3(n-9) or arachidonate (10). A similar mechanism is operative in the latter case. 20:5(n-3), the fatty acid that prominently accumulates with dietary (n-3) fatty acid enrichment, is metabolized to  $LTA_5$ , which is a relatively poor substrate and an inhibitor of LTA hydrolase (11).

Renal eicosanoid metabolism is enhanced in a number of renal pathologic states such as glomerulonephritis (12), adriamycin-induced nephrosis (13), acute renal failure (14), and hydronephrosis (15). Additionally, this metabolic alteration appears to have pathophysiologic significance in these conditions (12–15). In order to assess the potential role of LTB<sub>4</sub> in renal inflammation, the capability of glomeruli to synthesize this eicosanoid was assessed. This study establishes that glomeruli are indeed able to synthesize LTB<sub>4</sub>, and that EFA deficiency inhibits the generation of this eicosanoid. The mechanism by which EFA deficiency exerts its inhibitory effect, however, appears to be different than the aforementioned mechanism operative in isolated leukocytes in vitro, and suggests a unique cellular source for this mediator.

#### Methods

Reagents and materials. Weanling Lewis rats were obtained from Charles River Breeding Laboratories, Inc. (Wilmington, MA) and fed either a standard lab diet or a fat-free diet purchased from Purina Test Diets (Richmond, IN) for at least 8 wk. The fatty acid analysis of these diets has been previously published (16). Arachidonic acid, ionophore A23187, and DNAase type I were obtained from Sigma Chemical Co. (St. Louis, MO). Prostaglandin (PG) E2 and thromboxane (Tx) B2, <sup>125</sup>I-PGE<sub>2</sub>, <sup>125</sup>I-TxB<sub>2</sub>, and specific antisera were a gift from Dr. Philip Needleman (Dept. of Pharmacology, Washington University). LTB<sub>4</sub>, LTB<sub>3</sub>, 20-hydroxy LTB<sub>4</sub>, and 20-carboxy LTB<sub>4</sub> were obtained from Merck-Frosst Canada, Inc. (Pointe Claire-Dorval, Quebec, Canada; gifts of Dr. J. Rokach). [3H]LTB4 (32 Ci/mmol) was obtained from Du Pont-New England Nuclear (Boston, MA). Octadecylsilyl columns were obtained from J. T. Baker Chemical Co. (Phillipsburg, NY). BW755C was obtained from Burroughs-Welcome (Research Triangle Park, NC). Polyclonal rabbit anti-rat macrophage antiserum was obtained from Accurate Chemical and Scientific Corp. (Westbury, NY). FITC-labeled goat anti-rabbit antisera were purchased from Cappel Laboratories (Cochranville, PA). Collagenase type II was purchased from Cooper Biochemical, Inc. (Malvern, PA). Tissue culture plates were purchased from Costar (Cambridge, MA). Tissue culture media were prepared in the Washington University Cancer Research Center. Organic chemicals were high performance liquid chromatography grade.

*EFA deficiency and x-irradiation.* Animals were made EFA deficient by feeding them a fat-free diet for at least 8 wk. Animals exhibited the characteristics of the deficiency state both clinically and biochemically. A detailed analysis of liver and glomerular phospholipid fatty acid composition from these animals has been published (17). Hepatic lipid fatty acid analysis was performed to periodically monitor for the

Address reprint requests to Dr. Lefkowith, Box 8045, Clinical Sciences Building, Washington University School of Medicine, St. Louis, MO 63110.

Received for publication 7 December 1987 and in revised form 23 June 1988.

<sup>1.</sup> Abbreviations used in this paper: EFA, essential fatty acid.

degree of deficiency. 20:3(n-9)/arachidonate ratios ranged from 2 to 4, exceeding by far the minimum criterion of EFA deficiency (i.e., ratio > 0.4 [8]).

Animals were x-irradiated to deplete glomeruli of macrophages as described (18). Briefly, anesthetized animals were exposed to 1,315 rad of x-irradiation spread over 10 min. After 4 d the animals were leukopenic (< 90% depletion of peripheral leukocyte count) and were subsequently used in the experiments below.

Glomerular isolation, incubations, and labeling. Glomeruli were isolated from saline-perfused kidneys using a sieving protocol detailed previously (17). Preparations were typically > 90% pure. No difference in purity was observed between preparations from normal or EFA-deficient animals. Because of previous findings that collagenase/DNAase treatment of glomeruli was necessary to preserve glomerular viability and response to agonists (17), glomeruli were treated with 20 U/ml of collagenase type II and 0.01 mg/ml DNAase for 20 min at room temperature before use. They were then washed several times with cold oxygenated Kreb's-Henseleit buffer.

Glomerular incubations were then carried out as previously described (17) except that the agent used to stimulate glomeruli was solely arachidonate (with or without ionophore A23187). Incubations were terminated by pelleting the glomeruli and solubilizing them in 0.62 N NaOH for protein determinations. The protein content per  $10^3$  glomeruli was equal in control and EFA-deficient animals (23±3 and  $21\pm 2 \mu g/10^3$  glomeruli, respectively). Glomerular eicosanoid production (PGE<sub>2</sub>, TxB<sub>2</sub>, and LTB<sub>4</sub>) was determined by previously described radioimmunoassays (19) and normalized for the number of glomeruli in the incubation.

In several experiments, glomerular incubations were pooled, adjusted to pH 6.2, and applied to an octadecylsilyl column prepared as described (19). The column was eluted with methanol and the eluate later analyzed by high performance liquid chromatography as described below.

Glomeruli were labeled for the presence of macrophages as detailed before (17). The labeled cell content of isolated glomeruli was evaluated by microscopic examination with a Universal microscope (Carl Zeiss, Inc., Thornwood, NY). Cells were quantified by focusing through the glomerulus and counting cells as they appeared in the plane of focus. In each experiment, 50-100 glomeruli were counted, and the results are expressed as mean number of macrophages per glomerulus±SEM.

Glomeruli were also dissociated into a single-cell suspension in order to perform differential leukocyte counts. Glomeruli were dissociated into single cells by means of a previously described enzymatic protocol (17). Leukocytes were then stained with an immunoperoxidase method which used an anti-leukocyte common antigen primary antibody (OX14LK, Accurate Chemical and Scientific Corp.) and a Zymed Histostain-SP kit (Zymed Laboratories, San Francisco, CA). Positively-labeled cells were visualized by light microscopy and categorized by nuclear morphology.

High performance liquid chromatography and gas chromatography/mass spectrometry. Glomerular incubations, extracted as above, were analyzed for the presence of leukotrienes of the B series using a high performance liquid chromatography system (Beckman Instruments, Inc., Palo Alto, CA) with an Ultrasphere C<sub>18</sub> column. The mobile phase was methanol/water/acetic acid 50:50:0.05, pH 6.2, with a step gradient to 65% methanol at 10 min. 1-min fractions were collected and subsequently analyzed for LTB<sub>4</sub> content by radioimmunoassay. Fractions containing LTB<sub>4</sub> by radioimmunoassay were then pooled for gas chromatography/mass spectrometry.

Gas chromatography was carried out on a 25-m Ultra 1 (crosslinked OV-1) column in a gas chromatograph (model 5830A, Hewlett Packard Co., Palo Alto, CA), which was temperature programmed to operate from 85 to 250°C at 30°C/min. Mass spectrometry was carried out on a Hewlett-Packard 5985B equipped for negative ion chemical ionization. Reagent gas was methane and ionization pressure was kept at 0.6 torr. Compounds of interest were converted to the pentafluorobenzyl ester by addition of 10  $\mu$ l of 35% pentafluorobenzyl bromide in acetonitrile (Pierce Chemical Co., Rockford, IL) and 10  $\mu$ l of diisopropylethylamine followed by heating in a reactivial to 45°C for 30 min. Excess reagent was removed in a stream of N<sub>2</sub> and the trimethylsilyl ether prepared by addition of 10  $\mu$ l of *bis*-(trimethyl-silyl)trifluoroacetamide with 1% trimethylchlorosilane (Pierce Chemical Co.) and 10  $\mu$ l of pyridine, heated to 45°C for 15 min. Excess reagent was removed under a stream of N<sub>2</sub> and the derivative dissolved in 10  $\mu$ l of heptane. The mass spectrometer was operated in the selected ion mode monitoring m/z 479 [M-181]<sup>-</sup> due to the loss of the pentafluorobenzyl radical from LTB<sub>4</sub> pentafluorobenzyl ester trimethylsilyl ether.

#### Results

Glomerular LTB<sub>4</sub> synthesis. Glomeruli, when provided with exogenous arachidonate and ionophore A23187, were able to synthesize detectable LTB<sub>4</sub> by radioimmunoassay. The identity of this eicosanoid was initially verified by pooling several incubations, extracting the pool using an octadecylsilyl column, and then analyzing the methanol eluate by high performance liquid chromatography (Fig. 1). LTB<sub>4</sub> immunoreactivity from the incubations comigrated with authentic standard. The fractions containing immunoreactivity were subsequently pooled, derivatized, and analyzed by gas chromatography/negative ion chemical ionization mass spectrometry. The material from these fractions generated a peak with a retention time and base peak at m/z 479 consistent with LTB<sub>4</sub> (Fig. 1, *inset*). An additional peak with a slightly later retention time was also detected by gas chromatography/mass spectrometry which was

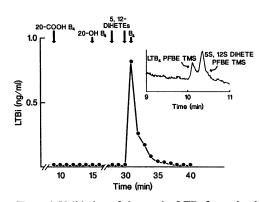


Figure 1. Validation of glomerular LTB<sub>4</sub> formation by high pressure liquid chromatography and gas chromatography/mass spectrometry. Glomeruli were isolated from three animals as detailed in Methods, aliquoted into three tubes, and incubated with arachidonate 10  $\mu$ M in the presence of ionophore. The supernatants from the incubations were then pooled, extracted using an octadecylsilyl column, and subjected to high pressure liquid chromatography as detailed in Methods. Aliquots from 1-min fractions of mobile phase were subsequently assayed for LTB4 immunoreactivity using a specific radioimmunoassay. The migration of immunoreactivity was compared to the migration of authentic standards as shown. The immunoreactivity from the peak comigrating with LTB<sub>4</sub> was pooled, derivatized, and analyzed by gas chromatography/mass spectrometry using the negative ion chemical ionization mode as described in Methods. A peak at m/z 479 with a retention time consistent with authentic LTB<sub>4</sub> was obtained (*inset*). A later eluting peak consistent with the pentafluorobenzylester trimethylsilyl ether derivative of the doublelipoxygenation product 5S,12S-dihydroxyeicosatetraenoic acid was also observed. Abbreviations: 20-COOH B<sub>4</sub>, 20-carboxy LTB<sub>4</sub>; 20-OH B<sub>4</sub>, 20-hydroxy LTB<sub>4</sub>; 5,12-DiHETEs, nonenzymatic 5,12-dihydroxyeicosatetraenoic acids; B<sub>4</sub>, LTB<sub>4</sub>; PFBE TMS, pentafluorobenzyl trimethylsilyl derivative.

consistent with the double-lipoxygenation product, 5S, 12Sdihydroxyeicosatetraenoic acid. This isomer incompletely separates from LTB<sub>4</sub> by high pressure liquid chromatography (9) but has negligible cross-reactivity in the radioimmunoassay (0.25%). Additional verification of the presence of LTB<sub>4</sub> was obtained via the use of inhibitors of arachidonate metabolism. BW755C (a mixed lipoxygenase/cyclooxygenase inhibitor), but not indomethacin, inhibited the generation of LTB<sub>4</sub> by glomeruli (Table I). Both drugs inhibited the simultaneous production of TxB<sub>2</sub> (Table I).

The synthesis of LTB<sub>4</sub> from arachidonate was dose dependent but required higher concentrations of substrate to obtain maximal production relative to cyclooxygenase metabolites (Table II). The synthesis of LTB<sub>4</sub> also required the presence of ionophore A23187 (Figure 2). Exogenous arachidonate alone was not efficiently converted to LTB<sub>4</sub>. Ionophore alone was a weak agonist for LTB<sub>4</sub> production. Only with the combination of ionophore and exogenous arachidonate was substantial LTB<sub>4</sub> generated. In contrast, arachidonate was converted to PGE<sub>2</sub> efficiently in the presence or absence of ionophore.

Production of LTB<sub>4</sub> was apparently from an endogenous cell in the glomerulus rather than a blood element in that glomeruli were perfused free of blood before use. As has been shown before, perfused glomeruli are virtually devoid of blood cell contamination: < 1% of dissociated glomerular cells are red blood cells (20). The potential contribution of blood-borne cells to glomerular LTB<sub>4</sub> synthesis, however, was more directly tested by comparing the LTB<sub>4</sub> production by perfused glomeruli synthesized identical quantities of LTB<sub>4</sub> to perfused glomeruli: 33 and 25 fmol/10<sup>3</sup> glomeruli at 10  $\mu$ M arachidonate, respectively, and 170 and 168 fmol/10<sup>3</sup> glomeruli at 30  $\mu$ M arachidonate, the observed LTB<sub>4</sub> production.

The issue of whether perfused glomeruli contained any contaminating leukocytes (e.g., polymorphonuclear neutrophils or lymphocytes) was also addressed by labeling dissociated glomerular cells for the leukocyte common antigen. In cell preparations from normal glomeruli 4.4% of the cells stained positively for the leukocyte common antigen. Of the

Table I. Effects of Indomethacin and BW755C on GlomerularEicosanoid Synthesis

	Product formation		
	Control	+Indomethacin	+ <b>BW</b> 755C
	fmol/10 <sup>3</sup> glomeruli		
LTB₄	32	26,31	3,3
TxB <sub>2</sub>	49	2,1	1,1

Glomeruli were isolated from four animals using the protocol detailed in Methods and pooled. Glomeruli were then aliquoted into five tubes and incubated in the presence of arachidonate  $10 \ \mu$ M and ionophore A23187 10  $\mu$ M also as detailed in Methods. In two tubes indomethacin 10  $\mu$ M was added for 10 min before the addition of arachidonate and during the incubation with arachidonate. In two tubes BW755C 30  $\mu$ M was used in place of indomethacin. The production of TxB<sub>2</sub> and LTB<sub>4</sub> in the glomerular supernatants was then determined by specific radioimmunoassays and normalized for the number of glomeruli in the incubation.

Table II. Dose-Response Curve for the Production of $LTB_4$ and
PGE <sub>2</sub> from Exogenous Arachidonate by Glomeruli

	Product formation	
	LTB <sub>4</sub>	PGE
	fmol/10 <sup>3</sup>	glomeruli
Arachidonate (µM)		
0	<1	49
1	<1	526
5	19	803
10	48	696
20	71	744

Glomeruli from four rats were isolated as detailed in Methods, pooled, and then aliquoted into four tubes. Glomeruli were then incubated with various concentrations of arachidonate in the presence of ionophore A23187 10  $\mu$ M. Glomerular supernatants were subsequently assessed for the production of PGE<sub>2</sub> and LTB<sub>4</sub> by specific radioimmunoassays and normalized for the number of glomeruli present in the incubations.

positive cells, 100% were macrophages by morphology. These macrophages are the resident mesangial macrophages described previously (17, 20). No polymorphonuclear neutrophils, lymphocytes, or other leukocytes were seen.

Effects of (n-6) fatty acid deprivation on glomerular LTB<sub>4</sub> synthesis. Since EFA deficiency exerts an anti-inflammatory effect in renal inflammation (5), the effects of the deficiency state on glomerular LTB<sub>4</sub> synthesis were examined. EFA deficiency inhibited the production of LTB<sub>4</sub> by 50-80% (Table III). This effect contrasted with the effects of EFA deficiency on cyclooxygenase metabolites. EFA-deficient glomeruli synthesized greater amounts of TxB<sub>2</sub> and PGE<sub>2</sub> (Table III) than control glomeruli when provided with exogenous arachidon-

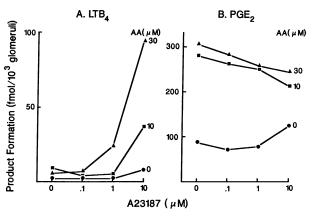


Figure 2. Effect of ionophore A23187 on glomerular LTB<sub>4</sub> formation. Glomeruli from four animals were isolated as detailed in Methods, pooled, and aliquoted into four tubes. Glomeruli were then sequentially incubated with ionophore alone  $(0.1-10 \ \mu M)$ , arachidonate  $10 \ \mu M$  with ionophore  $(0.1-10 \ \mu M)$ , and arachidonate  $30 \ \mu M$ with ionophore  $(0.1-10 \ \mu M)$ . Supernatants were then analyzed for LTB<sub>4</sub> and PGE<sub>2</sub> content by specific radioimmunoassay. Results were normalized for the number of glomeruli in the incubation. The entire experiment was repeated with similar results.

# Table III. Effect of EFA Deficiency on GlomerularEicosanoid Production

	Product formation	
	EFAD	Control
	fmol/10 <sup>3</sup> glomeruli	
Experiment 1 (arachidonate 10 µM)		
LTB₄	15±3	38±2
TxB <sub>2</sub>	163±20	77±16
PGE <sub>2</sub>	Not done	Not done
Experiment 2 (arachidonate 10 µM)		
LTB₄	13±2	60±3
TxB <sub>2</sub>	40±3	23±3
PGE <sub>2</sub>	563±24	199±7
Experiment 3 (arachidonate 20 $\mu$ M)		
LTB₄	39, 43	84, 87
TxB <sub>2</sub>	67, 78	24, 32
PGE <sub>2</sub>	2,609, 2,010	700, 827

Glomeruli from both EFA-deficient (EFAD) and control rats were isolated as detailed in Methods and pooled. Glomeruli were then aliquoted into tubes and incubated with arachidonate in the presence of ionophore A23187 10  $\mu$ M. Supernatants were then assayed for the production of TxB<sub>2</sub>, PGE<sub>2</sub>, and LTB<sub>4</sub> by specific radioimmunoassays. Results were normalized for the number of glomeruli in the incubation. Several experiments were performed at different concentrations of arachidonate and the decrease in LTB<sub>4</sub> seen with EFA deficiency varied from 50 to 80%. Representative experiments at arachidonate 10 and 20  $\mu$ M are shown. The former two experiments used three rats in each group and means±SEM are shown. The latter experiment used two rats and both replicates are shown.

ate as has been observed previously (17). Incubations from EFA-deficient glomeruli were also pooled and analyzed by high pressure liquid chromatography.  $LTB_4$  immunoreactivity from these incubations comigrated solely with authentic  $LTB_4$  (data not shown). No immunoreactivity comigrated with authentic  $LTB_3$ . As for control glomeruli,  $LTB_4$  synthesis was unaffected by the addition of indomethacin at a dose that inhibited cyclooxygenase product production by > 90% (data not shown).

Cellular source of glomerular LTB<sub>4</sub>. Since ionophore alone was a weak stimulus for arachidonate metabolism, and since exogenous arachidonate was used to obtain LTB<sub>4</sub> production, it was unlikely that the inhibitory effects of EFA deficiency were due to the release and metabolism of 20:3(n-9) to LTA<sub>3</sub>. It was subsequently hypothesized that EFA deficiency might have impaired the generation of glomerular LTB<sub>4</sub> due to a depletion of its cellular source rather than by the inhibition of LTA hydrolase. Prior studies have demonstrated that EFA deficiency markedly diminishes the population of resident mesangial macrophages in the glomerulus (17), and macrophages are known to have the capability to synthesize this eicosanoid (19). In order to test this assumption, glomeruli were depleted of macrophages using whole-body irradiation. This procedure leads to a profound depletion of macrophages from the glomerulus (Fig. 3). Glomeruli from irradiated animals exhibited a 50-80% decrease in LTB<sub>4</sub> synthesis from exogenous arachidonate (Table IV). In contrast, the synthesis of  $PGE_2$  and  $TxB_2$  from arachidonate was relatively unaffected

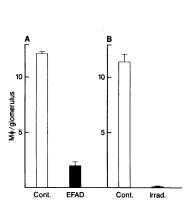


Figure 3. Depletion of glomerular macrophages by irradiation and EFA deficiency. Glomeruli from control, EFA-deficient, and irradiated rats were isolated and stained for the presence of macrophages as detailed in Methods. (A) Control vs. EFA-deficient rats. (B) Control vs. irradiated rats. Each bar represents the mean±SEM from a pool of glomeruli from three rats.

by irradiation. These data served to support the hypothesis that the mesangial macrophage is the major source of glomerular LTB<sub>4</sub>, and that EFA deficiency inhibited glomerular LTB<sub>4</sub> synthesis by depleting the glomerulus of this cell.

## Discussion

Glomeruli have long been known to synthesize a host of eicosanoids, including the prostaglandins and hydroxyeicosatetraenoic acids (21, 22). The various component cells of the glomerulus (e.g., mesangial cells and epithelial cells) also have

 Table IV. Effect of Irradiation on Glomerular

 Eicosanoid Production

	Product formation	
	Irradiated	Control
	fmol/10 <sup>3</sup> glomeruli	
Experiment 1 (arachidonate 10 $\mu$ M)		
LTB₄	23±2	65±8
TxB <sub>2</sub>	28±3	32±3
PGE <sub>2</sub>	468±19	448±41
Experiment 2 (arachidonate $10 \ \mu M$ )		
LTB₄	7±1	35±2
TxB <sub>2</sub>	55±9	51±2
PGE <sub>2</sub>	261±40	397±47
Experiment 3 (arachidonate 20 $\mu$ M)		
LTB₄	20, 18	84, 87
TxB <sub>2</sub>	30, 50	24, 32
PGE <sub>2</sub>	1,447, 1,268	700, 827

Glomeruli from irradiated and control animals were isolated as in Methods, pooled, and aliquoted for incubation. Glomeruli were then incubated with arachidonate in the presence of ionophore A23187 10  $\mu$ M. The supernatants from the incubations were analyzed for the presence of LTB<sub>4</sub>, TxB<sub>2</sub>, and PGE<sub>2</sub> by specific radioimmunoassays. Results were normalized for the number of glomeruli in the incubation. Several experiments at different concentrations of arachidonate were performed. The decrease in LTB<sub>4</sub> production seen with irradiation varied from 50 to 80%. Representative experiments at arachidonate 10 and 20  $\mu$ M are shown. The former two experiments were performed with three animals and means±SEM are shown. The latter experiment was performed with two animals and both replicates are shown. been cultured in vitro and were found to synthesize these metabolites to greater or lesser degrees (23). Only recently, however, has it been appreciated that the glomerulus contains a resident mesangial macrophage (20). These cells have been shown to express Ia determinants, to be phagocytic, and to react with lymphocytes in a genetically restricted fashion (20). Their number and Ia expression are also altered in a variety of renal inflammatory states (24). The present study underscores the importance of this cell type to glomerular pathophysiology. This study establishes not only that glomeruli are capable of LTB<sub>4</sub> synthesis, but that the mesangial macrophage appears to be the major glomerular source of this eicosanoid. Glomerular cyclooxygenase activity in comparison appears to reside for the most part in the other glomerular cells.

The issue of whether the LTB<sub>4</sub> synthesized by glomeruli in this study could be from blood-borne cells, such as polymorphonuclear neutrophils or lymphocytes, was addressed in two ways. First, unperfused glomeruli were shown to synthesize an identical amount of LTB<sub>4</sub> to perfused glomeruli showing that endovascular cells contributed little to the observed LTB<sub>4</sub> production. Secondly, the leukocytes within perfused glomeruli were categorized by morphology, and found to consist solely of resident macrophages. Thus, glomerular LTB<sub>4</sub> production could not be attributed to contaminating leukocytes.

The requirement for ionophore in glomerular  $LTB_4$  synthesis from exogenous substrate is similar to a previously described phenomenon observed in macrophages. Macrophages synthesize only cyclooxygenase products in response to soluble stimuli, such as phorbol myristate acetate, and inefficiently convert exogenous arachidonate to leukotrienes (25). However, in the presence of ionophore, soluble stimuli lead to the substantial production of leukotrienes (25). Additionally, the conversion of exogenous arachidonate to leukotrienes is markedly facilitated (25). These phenomena parallel the findings in the current study and support the contention that the mesangial macrophage is the major source of glomerular LTB<sub>4</sub>. The basis of these observations may be the calcium requirement of 5-lipoxygenase (26), the initial enzyme in the leukotriene synthetic pathway.

The mechanism by which EFA deficiency diminishes glomerular LTB<sub>4</sub> synthesis appears to differ from the mechanism by which EFA deficiency diminishes the synthesis of LTB<sub>4</sub> from isolated leukocytes. Isolated EFA-deficient leukocytes, when stimulated with an agonist that releases endogenous fatty acids (e.g., zymosan), synthesize markedly less LTB<sub>4</sub> than control cells (19, 27). By using exogenous fatty acids, it can be demonstrated that this inhibition requires the prior metabolism of 20:3(n-9) (19, 27). Using chemically synthesized LTA<sub>3</sub>, it has been shown that this particular metabolite of 20:3(n-9) binds to and inactivates LTA hydrolase, thus preventing the metabolism of arachidonate to LTB<sub>4</sub> (10). Therefore, the decrease in LTB<sub>4</sub> formation by EFA-deficient leukocytes requires the prior release of endogenous 20:3(n-9) and presumably its metabolism to LTA<sub>3</sub>.

In the current study, however, EFA-deficient glomeruli were impaired in their ability to produce  $LTB_4$  even when provided with exogenous substrate. In contrast, EFA-deficient macrophages are able to synthesize  $LTB_4$  from exogenous arachidonate comparably to control macrophages (Lefkowith, J., unpublished observations). These findings led to the alternative hypothesis that EFA deficiency inhibited the generation of glomerular LTB<sub>4</sub> by depleting the glomerulus of macrophages. This hypothesis was supported by the studies using irradiation to deplete glomeruli of macrophages. Glomeruli from irradiated animals were deficient in their ability to produce  $LTB_4$  from exogenous substrate but were able to produce amounts of cyclooxygenase products comparably to control.

The residual capacity of glomeruli from irradiated animals to synthesize  $LTB_4$  suggests that another cell type within the glomerulus (other than the macrophage) may be a source of this eicosanoid, since irradiation eliminates virtually all of the mesangial macrophages. A potential candidate is the smooth muscle-like mesangial cell. The mesangial cell has been shown to have the capacity to synthesize lipoxygenase products (28), although  $LTB_4$  synthesis by these cells has not been established.

The mechanism by which EFA deficiency leads to a depletion of glomerular macrophages is unknown. However, the presence of these cells in the mesangium is clearly a specific function of (n-6) fatty acids (17). Supplementing EFA-deficient animals with linoleate restores glomerular arachidonate, decreases glomerular 20:3(n-9), and leads to a restocking of the glomerulus with macrophages. In comparison, linolenate supplementation, which increases levels of glomerular (n-3) fatty acids but also suppresses glomerular 20:3(n-9), does not lead to a normalization in the numbers of glomerular macrophages.

The depletion of glomerular resident macrophages and consequent decrease in the ability of glomeruli to synthesize  $LTB_4$  may be central to the anti-inflammatory effect of the deficiency state. In a recent study on acute inflammation, EFA deficiency was shown to decrease numbers of resident macrophages, to diminish the generation of  $LTB_4$ , and to mitigate the influx of leukocytes during the inflammatory response (29). A causal connection between the effects of EFA deficiency on  $LTB_4$  generation and leukocyte influx was supported by experiments using the cyclooxygenase/lipoxygenase inhibitor, BW755C. This inhibitor prevented  $LTB_4$  synthesis and also decreased the influx of leukocytes during acute inflammation (29).

In summary, the current study establishes that glomeruli have the potential to synthesize  $LTB_4$  and that the mesangial macrophage appears to be the predominant cell source of this eicosanoid. EFA deficiency impairs the generation of  $LTB_4$  by glomeruli, apparently not by inhibiting the cellular synthetic pathway, but by depleting glomeruli of the major cellular source of this eicosanoid. The effects of EFA deficiency on glomerular  $LTB_4$  synthesis may be the basis of the salutary effect of the deficiency state on renal inflammatory states.

#### Acknowledgments

The authors appreciate the technical assistance of Margery Halstead and Kathleen Grapperhaus.

This work was supported by grants HL-01313 (Dr. Lefkowith), DK-37879 (Dr. Lefkowith), AM-36277 (Dr. Schreiner), AM-09976 (Dr. Morrison), and DK-38111 (Dr. Morrison) from the National Institutes of Health and a grant from the Communities Foundation of Texas (Dr. Schreiner).

#### References

1. Smith, M. J. H., A. W. Ford-Hutchinson, and M. A. Bray. 1980. Leukotriene B: a potential mediator of inflammation. J. Pharm. Pharmacol. 32:517-518.

2. Gimbrone, M. A., A. F. Brock, and A. I. Schafer. 1984. Leuko-

triene B<sub>4</sub> stimulates polymorphonuclear leukocyte adhesion to cultured vascular endothelial cells. J. Clin. Invest. 74:1552-1555.

3. Ford-Hutchinson, A. W., M. A. Bray, M. V. Douig, M. E. Shipley, and M. J. H. Smith. 1980. Leukotriene B: a potent chemokinetic and aggregatory substance released from polymorphonuclear neutrophils. *Nature (Lond.).* 286:264–265.

4. Wedmore, C. V., and T. J. Williams. 1981. Control of vascular permeability by polymorphonuclear leukocytes in inflammation. *Nature (Lond.).* 289:646–650.

5. Hurd, E. R., J. M. Johnston, J. R. Okita, P. C. MacDonald, M. Ziff, and J. N. Gilliam. 1981. Prevention of glomerulonephritis and prolonged survival in New Zealand Black/New Zealand White  $F_1$  hybrid mice fed an essential fatty acid-deficient diet. J. Clin. Invest. 67:476–485.

6. Prickett, J. D., D. R. Robinson, and A. D. Steinberg. 1981. Dietary enrichment with the polyunsaturated fatty acid eicosapentaenoic acid prevents proteinuria and prolongs survival in NZB  $\times$  NZW/F<sub>1</sub> mice. J. Clin. Invest. 68:556-559.

7. Leslie, C. A., W. A. Gonnerman, M. D. Ullman, K. C. Hayes, C. Franzblau, and E. S. Cathcart. 1985. Dietary fish oil modulates macrophage fatty acids and decreases arthritis susceptibility in mice. J. Exp. Med. 162:1336-1349.

8. Holman, R. 1968. Essential fatty acid deficiency: a long scaly tail. *Prog. Chem. Fats Other Lipids*. 9:279-348.

9. Jakschik, B. A., A. R. Morrison, and H. Sprecher. 1983. Products derived from 5,8,11-eicosatrienoic acid by the 5-lipoxygenase-leuko-triene pathway. J. Biol. Chem. 258:12797-12800.

10. Evans, J. F., D. J. Nathaniel, R. J. Zamboni, and A. W. Ford-Hutchinson. 1985. Leukotriene  $A_3$ : a poor substrate but a potent inhibitor of rat and human neutrophil leukotriene  $A_4$  hydrolase. J. Biol. Chem. 260:10966-10970.

11. Nathaniel, D. J., J. F. Evans, Y. Leblanc, C. Leveille, B. J. Fitzsimmons, and A. W. Ford-Hutchinson. 1985. Leukotriene  $A_5$  is a substrate and an inhibitor of rat and human neutrophil LTA<sub>4</sub> hydrolase. *Biochem. Biophys. Res. Commun.* 131:827–835.

12. Lianos, E. A., G. A. Andres, and M. J. Dunn. 1983. Glomerular prostaglandin and thromboxane synthesis in rat nephrotoxic serum nephritis. J. Clin. Invest. 72:1439-1448.

13. Remuzzi, G., L. Imberti, M. Rossini, C. Morelli, C. Carminati, G. M. Cattaneo, and T. Bertani. 1985. Increased glomerular thromboxane synthesis as a possible cause of proteinuria in experimental nephrosis. J. Clin. Invest. 75:94–101.

14. Badr, K. F., V. E. Kelley, H. G. Rennke, and B. M. Brenner. 1986. Roles for thromboxane  $A_2$  and leukotrienes in endotoxininduced acute renal failure. *Kidney Int.* 30:474–480.

15. Albrightson, C. R., A. S. Evers, A. C. Griffin, and P. Needleman. 1987. Effect of endogenously produced leukotrienes and thromboxane on renal vascular resistance in rabbit hydronephrosis. *Circ. Res.* 61:514–522. 16. Lefkowith, J. B., V. Flippo, H. Sprecher, and P. Needleman. 1985. Paradoxical conservation of cardiac and renal arachidonate content in essential fatty acid deficiency. *J. Biol. Chem.* 260:15736– 15744.

17. Lefkowith, J. B., and G. Schreiner. 1987. Essential fatty acid deficiency depletes rat glomeruli of resident macrophages and inhibits angiotensin II-induced eicosanoid synthesis. J. Clin. Invest. 80:947–956.

18. Schreiner, G., and E. R. Unanue. 1984. Origin of the rat mesangial phagocyte and its expression of the leukocyte common antigen. *Lab Invest.* 51:515-523.

19. Lefkowith, J. B., B. A. Jakschik, P. Stahl, and P. Needleman. 1987. Metabolic and functional alterations in macrophages induced by essential fatty acid deficiency. J. Biol. Chem. 262:6668-6675.

20. Schreiner, G. F., J.-M. Kiely, R. S. Cotran, and E. R. Unanue. 1981. Characterization of resident glomerular cells in the rat expressing Ia determinants and manifesting genetically restricted interactions with lymphocytes. J. Clin. Invest. 68:920-931.

21. Schlondorff, D., S. Roczniak, J. A. Satriano, and V. W. Folkert. 1980. Prostaglandin synthesis by isolated rat glomeruli: effect of angiotensin II. *Am. J. Physiol.* 238:F486-495.

22. Sraer, J., M. Rigaud, M. Bens, H. Rabinovitch, and R. Ardaillou. 1983. Metabolism of arachidonate via lipoxygenase pathway in human and murine glomeruli. J. Biol. Chem. 258:4325-4330.

23. Kreisberg, J. I., M. J. Karnovsky, and L. Levine. 1982. Prostaglandin production by homogeneous cultures of rat glomerular epithelial and mesangial cells. *Kidney Int.* 22:355-359.

24. Schreiner, G. F., R. S. Cotran, and E. R. Unanue. 1984. Modulation of Ia and leukocyte common antigen expression in rat glomeruli during the course of glomerulonephritis and aminonucleoside nephrosis. *Lab. Invest.* 51:524–533.

25. Tripp, C. S., M. Mahoney, and P. Needleman. 1985. Calcium ionophore enables soluble agonists to stimulate macrophage 5-lipoxy-genase. J. Biol. Chem. 260:5895-5898.

26. Rouzer, C. A. and B. Samuelsson. 1985. On the nature of the 5-lipoxygenase reaction in human leukocytes: enzyme purification and requirement for multiple stimulatory factors. *Proc. Natl. Acad. Sci. USA*. 82:6040–6044.

27. Stenson, W. F., S. M. Prescott, and H. Sprecher. 1984. Leukotriene B formation by neutrophils from essential fatty acid-deficient rats. J. Biol. Chem. 259:11784-11789.

28. Baud, L., J. Hagege, J. Sraer, E. Rondeau, J. Perez, and R. Ardaillou. 1983. Reactive oxygen production by cultured rat glomerular mesangial cells during phagocytosis is associated with stimulation of lipoxygenase activity. J. Exp. Med. 158:1836–1852.

29. Lefkowith, J. 1988. Essential fatty acid deficiency inhibits the in vivo generation of leukotriene  $B_4$  and suppresses levels of resident and elicited leukocytes in acute inflammation. J. Immunol. 140:228-233.