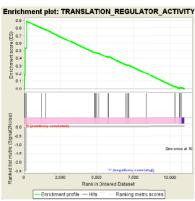
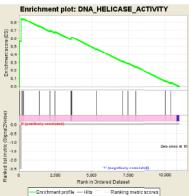
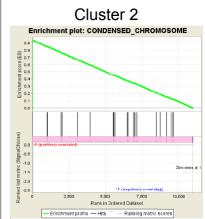


Cluster 3

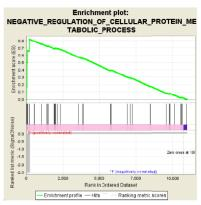








Cluster 4



Enrichment plot: NEGATIVE REGULATION OF CELL CYCLE 0.8 Enrichment score (ES) 5.0 Enrichment score (ES) 5.0 Enrichment score (ES) 5.0 Enrichment score (ES) 0.0 Ranked list metric (Signal2No se) 0.0 -0.5 -1.0 -1.0 7 m cross at 10 -2.0 -2.5 7,500 2 600 6 000 10.000 Rank in Ordered Dataset Ranking metric scores - Enrichment profile -- Hits

