Supporting Information

Size Dependent Plasmonic Effect on BiVO₄ Photoanodes for Solar Water Splitting

Liwu Zhang,*a,b Lars O. Herrmannb and Jeremy J. Baumberg*b

^aShanghai Key Laboratory of Atmospheric Particle Pollution and Prevention, Department of Environmental Science and Engineering, Fudan University

Shanghai, 200433 (China)

E-mail: zhanglw@fudan.edu.cn

^bCavendish Laboratory, Department of Physics, University of Cambridge

Cambridge, CB3 0HE (UK) E-mail: jjb12@cam.ac.uk




Figure S1. SEM image of BiVO₄ film under higher magnification.

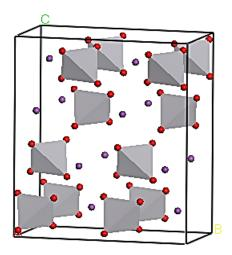


Figure S2. Crystal structure of BiVO₄, purple ball represents Bi and red ball is O.

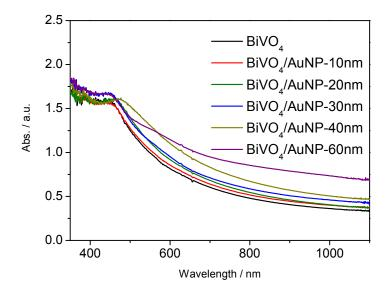


Figure S3. Extinction spectra of BiVO₄/AuNPs photoanodes.

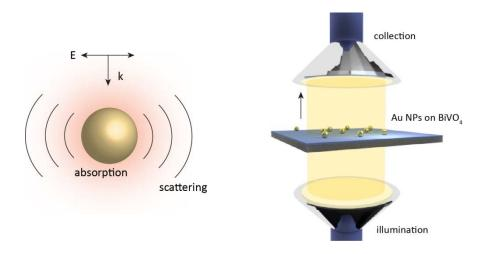


Figure S4. A schematic drawing of the difference between the absorption and scattering efficiency of the AuNP (in Figure 5a and 7b) as well as the extinction measurement of BiVO₄/AuNP(in Figure S3).




Figure S5. SEM image of BiVO₄/AuNP film under higher magnification.