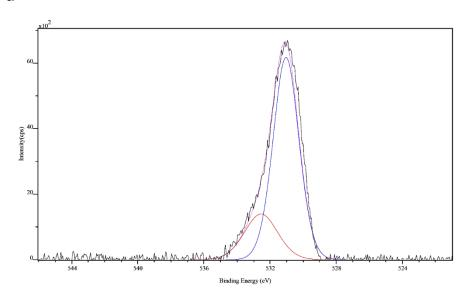
$Self-assembled\ monolayers\ of\ alendronate\ on\ Ti6Al4V\ alloy\ surfaces\ enhance\ osteogenesis\ in\ mesenchymal\ stem\ cells$

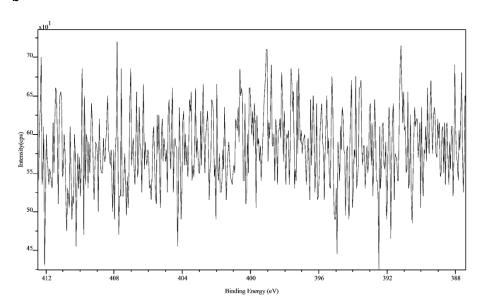
Luis Rojo Borzo Gharibi, Robert McLister, Brian J Meenan and Sanjukta Deb

Supplementary info

а



b



С

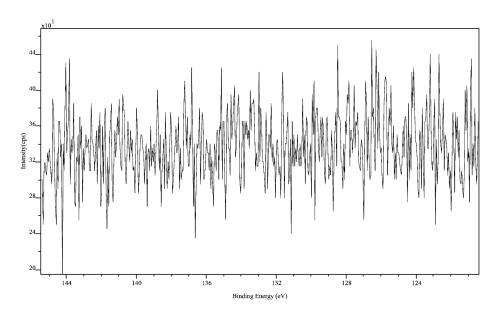
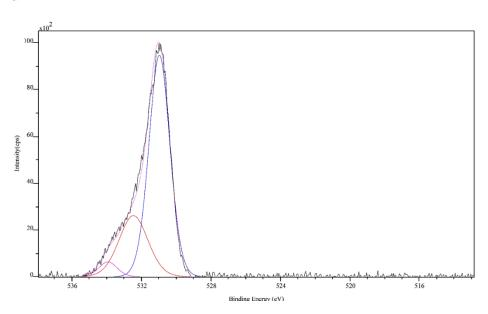
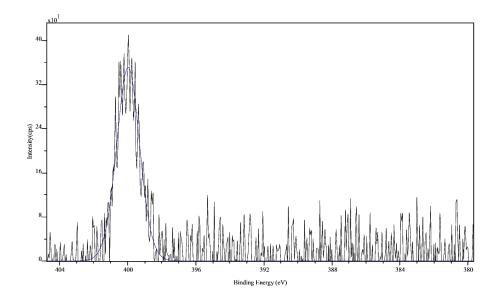


Figure S1. High-resolution XPS spectra of a: O 1s, b: N 1s, c: P 2p of P-Etch samples.

а



b






Figure S2. High-resolution XPS spectra of a: O 1s, b: N 1s, c: P 2p of P-ALE samples.