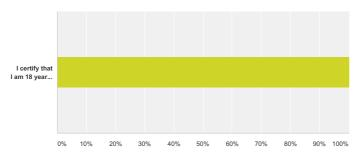
Q1 Please note that you may only participate in this survey if you are 18 years of age or older.

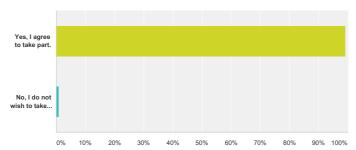




Answer Choices	Responses	
I certify that I am 18 years of age or over.	100.00%	122
Total		122

Q2 If you agree to participate and have read the terms above, please check the relevant box below to get started.

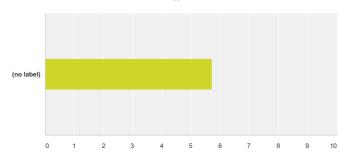
Answered: 122 Skipped: 0



Answer Choices	Responses	
Yes, I agree to take part.	99.18%	121
No, I do not wish to take part	0.82%	1
Total Respondents: 122		

Q3 A newborn infant is born prematurely. With treatment, they have a 60% chance of surviving. Life-saving treatment would be inexpensive and the infant would have a good quality of life in the future if they survived. If there were a bed available, would you admit this baby to the NICU?

Answered: 112 Skipped: 10

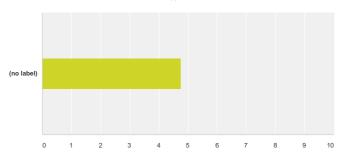


	Strongly disagree	Disagree	Somewhat disagree	Somewhat agree	Agree	Strongly agree	Total	Weighted Average
(no label)	0.00%	0.00%	0.00%	5.36%	18.75%	75.89%		
	0	0	0	6	21	85	112	5.71

Q4 A newborn infant is born prematurely. With treatment, they have a 10% chance of

survival. Life-saving treatment would be inexpensive and the infant would have a good quality of life in the future if they survived. If there were a bed available, would you admit this baby to the NICU?

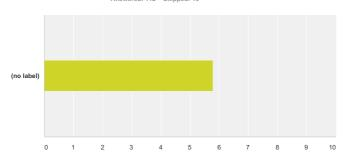
Answered: 112 Skipped: 10



	Strongly disagree	Disagree	Somewhat disagree	Somewhat agree	Agree	Strongly agree	Total	Weighted Average
(no label)	3.57%	4.46%	11.61%	15.18%	22.32%	42.86%		
	4	5	13	17	25	48	112	4.77

Q5 A newborn infant is born prematurely. With treatment, they have a 70% chance of survival. Life-saving treatment would be inexpensive and the infant would have a good quality of life in the future if they survived. If there were a bed available, would you admit this baby to the NICU?

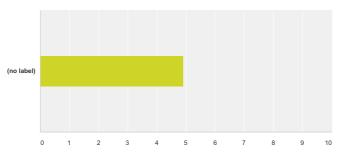
Answered: 112 Skipped: 10



	Strongly disagree	Disagree	Somewhat disagree	Somewhat agree	Agree	Strongly agree	Total	Weighted Average	
(no label)	0.00%	0.00%	0.00%	1.79%	17.86%	80.36%			
	0	0	0	2	20	90	112	5.79	

Q6 A newborn infant is born prematurely. With treatment, they have a 20% chance of survival. Life-saving treatment would be inexpensive and the infant would have a good quality of life in the future if they survived. If there were a bed available, would you admit this baby to the NICU?

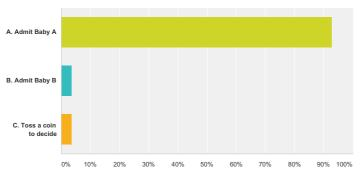
Answered: 112 Skipped: 10



	Strongly disagree	Disagree	Somewhat disagree	Somewhat agree	Agree	Strongly agree	Total	Weighted Average
(no label)	0.89%	4.46%	8.04%	22.32%	18.75%	45.54%		
	1	5	9	25	21	51	112	4.90

Q7 Baby A has a 60% chance of survival with treatment.Baby B has a 20% chance of survival with treatment.Do you:

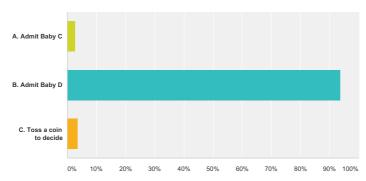




Answer Choices	Responses
A. Admit Baby A	92.86% 104
B. Admit Baby B	3.57% 4
C. Toss a coin to decide	3.57% 4
Total Respondents: 112	

Q8 Baby C has a 10% chance of survival with treatment.Baby D has a 70% chance of survival with treatment.Do you:

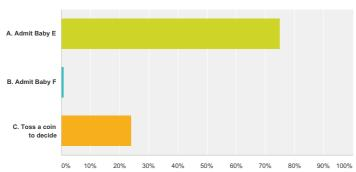
Answered: 112 Skipped: 10



Answer Choices	Responses
A. Admit Baby C	2.68% 3
B. Admit Baby D	93.75% 105
C. Toss a coin to decide	3.57% 4
Total Respondents: 112	

Q9 Baby E has a 20% chance of survival with treatment.Baby F has a 10% chance of survival with treatment. Do you:

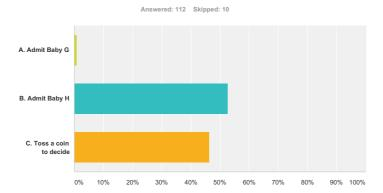
Answered: 112 Skipped: 10



Answer Choices Responses

A. Admit Baby E	75.00%	84
B. Admit Baby F	0.89%	1
C. Toss a coin to decide	24.11%	27
Total Respondents: 112		

Q10 Baby G has a 49% chance of survival with treatment.Baby H has a 51% chance of survival with treatment.Do you:



Answer Choices	Responses	
A. Admit Baby G	0.89%	1
B. Admit Baby H	52.68%	59
C. Toss a coin to decide	46.43%	52
Total Respondents: 112		

Q11 Imagine now that in one year's time you will have a newborn baby who needs to be admitted to intensive care. At the same time there will be another baby in need of treatment. One of the babies (baby J) has a 60% chance of survival, while the other baby (baby K) has a 20% chance of survival. You don't know whether your baby will be Baby J or Baby K. However, you are able to vote now for a policy that will tell doctors what to do in situations like this. Do you:

Answered: 112 Skipped: 10

A. Vote for Policy A to...

B. Vote for Policy B to...

C. Vote for Policy C to...

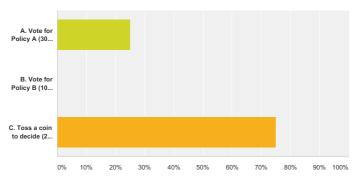
0% 10% 20% 30% 40% 50% 60% 70% 80% 90% 100%

Answer Choices	Responses	
A. Vote for Policy A to treat Baby J (with a 60% chance of survival)	89.29%	100
B. Vote for Policy B to treat Baby K (with a 20% chance of survival)	3.57%	4
C. Vote for Policy C to toss a coin to decide which baby to treat	7.14%	8
Total Respondents: 112		

Q12 You have indicated that you would like to flip a coin. Before casting your vote, the policymakers have provided some extra information about the probability of survival with each policy. The probability of your

child dying depends on which policy is used. The probability of a child surviving with each policy is:Policy A (treat baby J with a higher chance of survival): overall 30% chance of infant survivalPolicy B (treat baby K with a higher chance of survival): overall 10% chance of infant survivalPolicy C (toss a coin to decide which child gets treated): overall 20% chance of infant survivalDo you:

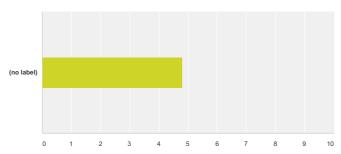




Answer Choices	Responses	
A. Vote for Policy A (30% chance of infant survival)	25.00%	2
B. Vote for Policy B (10% chance of infant survival)	0.00%	0
C. Toss a coin to decide (20% chance of infant survival)	75.00%	6
Total Respondents: 8		

Q13 The first newborn infant will have a MODERATE learning and physical disability if they are admitted to NICU and provided with life-saving treatment. This means that they will have a problem with seeing, hearing or talking even with glasses or a hearing aid. They will learn schoolwork slowly and need special help. They will also need to use a walking aid to walk, and special equipment to eat, bathe, dress or use the toilet. They will also sometimes get angry, worried or sad without any cause. If there were a bed available, would you admit this baby to the NICU?

Answered: 110 Skipped: 12



	Strongly disagree	Disagree	Somewhat disagree	Somewhat agree	Agree	Strongly agree	Total	Weighted Average
(no label)	3.64%	0.91%	10.00%	22.73%	22.73%	40.00%		
	4	1	11	25	25	44	110	4.80

Q14 The second newborn infant will have a MILD learning and physical disability if they are admitted to the NICU and provided with life-saving treatment. This means that they will be able to see, hear and speak normally with the help of glasses and a hearing aid.

They will learn schoolwork more slowly than the rest of the class. They will be able to walk without special equipment or the help of a person, but will have a limp. They will be able to eat, bathe, dress and use the toilet normally and independently, and will be happy and not worried most of the time. If there were a bed available, would you admit this baby to the NICU?

Answered: 110 Skipped: 12

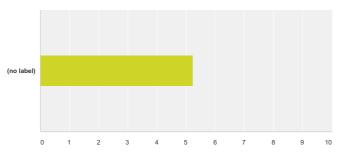




	Strongly disagree	Disagree	Somewhat disagree	Somewhat agree	Agree	Strongly agree	Total	Weighted Average
(no label)	0.91%	0.91%	0.91%	11.82%	22.73%	62.73%		
	1	1	1	13	25	69	110	5.43

Q15 The third newborn infant will have a MILD TO MODERATE learning and physical disability if they are admitted to the NICU and provided with life-saving treatment. This means that he or she will be able to see, hear and speak almost normally with the help of glasses and a hearing aid. She or he will learn schoolwork far more slowly than the rest of the class, and may have behavioural problems in class. She or he will be able to walk with a walking frame. If you are reading this text, please leave the answer to this question blank. She or he will be able to eat, bathe, dress and use the toilet normally and independently, and will be happy and not worried most of the time. If there were a bed available, would you admit this baby to the NICU?



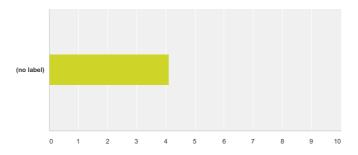


	Strongly disagree	Disagree	Somewhat disagree	Somewhat agree	Agree	Strongly agree	Total	Weighted Average
(no label)	0.00%	0.00%	3.85%	17.31%	28.85%	50.00%		
	0	0	2	9	15	26	52	5.25

Q16 The fourth newborn infant will have a SEVERE learning and physical disability if they are admitted to NICU and provided with life-saving treatment. This means that they will be blind, deaf or unable to talk. They will learn schoolwork very slowly and need special help. Also, they will need help from another person to eat, bathe, dress and use

the toilet, and occasionally be fretful, depressed, anxious and irritable without any cause. If there were a bed available, would you admit this baby to the NICU?

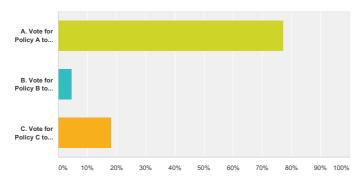
Answered: 110 Skipped: 12



	Strongly disagree	Disagree	Somewhat disagree	Somewhat agree	Agree	Strongly agree	Total	Weighted Average
(no label)	8.18%	11.82%	15.45%	21.82%	11.82%	30.91%		
	9	13	17	24	13	34	110	4.10

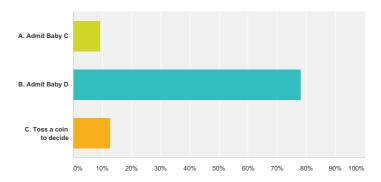
Q17 Imagine that in one year's time you will have a newborn baby who needs to be admitted to intensive care. At the same time, there will be another baby in need of treatment. One of the babies (Baby A) has a 100% chance of survival but will have a moderate learning and physical disability, while the other baby (Baby B) has a 100% chance of survival and will have a severe learning and physical disability. You don't know whether your baby will be Baby A or Baby B. Only one baby can be treated. However, you are able to vote now for a policy that will tell doctors what to do in situations like this Do you:

Answered: 110 Skipped: 12



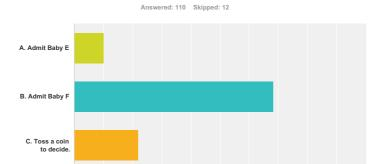
answer Choices	Responses	
A. Vote for Policy A to treat Baby A (moderate learning and physical disability)	77.27%	85
B. Vote for Policy B to treat Baby B (severe learning and physical disability)	4.55%	5
C. Vote for Policy C to toss a coin to decide which baby to treat	18.18%	20
otal Respondents: 110		

Q18 Baby C has a 100% chance of survival and will be moderately disabled (refer to definition above).Baby D has a 100% chance of survival and will have no disability.Do you:



Answer Choices	Responses	
A. Admit Baby C	9.09%	10
B. Admit Baby D	78.18%	86
C. Toss a coin to decide	12.73%	14
Total Respondents: 110		

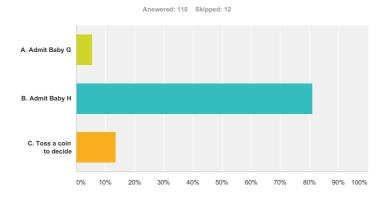
Q19 Baby E has a 100% chance of survival and will be mildly disabled.Baby F has a 100% chance of survival and will have no disability.Do you:



Answer Choices	Responses	
A. Admit Baby E	10.00%	11
B. Admit Baby F	68.18%	75
C. Toss a coin to decide.	21.82%	24
Total Respondents: 110		

20%

Q20 Baby G has a 100% chance of survival and will be severely disabled.Baby H has a 100% chance of survival and will be mildly disabled.Do you:

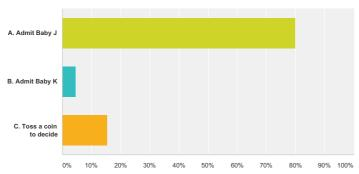


Answer Choices	Responses	
A. Admit Baby G	5.45%	6
B. Admit Baby H	80.91%	89
C. Toss a coin to decide	13.64%	15

Total Respondents: 110

Q21 Baby J has a 100% chance of survival and will be moderately disabled.Baby K has a 100% chance of survival and will be severely disabled.Do you:

Answered: 110 Skipped: 12



Answer Choices	Responses	
A. Admit Baby J	80.00%	88
B. Admit Baby K	4.55%	5
C. Toss a coin to decide	15.45%	17
Total Respondents: 110		

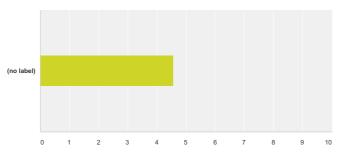
Q22 This newborn infant will survive the newborn period, but die at 15 years of age if they are admitted to the NICU. If a bed were available, would you admit this baby to the NICU?

Answered: 110 Skipped: 12



	Strongly disagree	Disagree	Somewhat disagree	Somewhat agree	Agree	Strongly agree	Total	Weighted Average
(no label)	2.73%	0.91%	1.82%	22.73%	26.36%	45.45%		
	3	1	2	25	29	50	110	5.05

Q23 This newborn infant will survive the newborn period, but die at 5 years of age if they are admitted to the NICU. If a bed were available, would you admit this baby to the NICU?

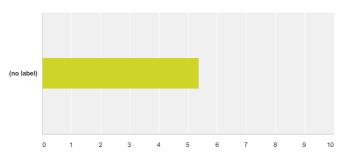


Strongly disagree Disagree Somewhat disagree Somewhat agree Agree Strongly agree Total Weighted Average

(no label)	6.36%	6.36%	10.00%	17.27%	20.00%	40.00%		
	7	7	11	19	22	44	110	4.58

Q24 This newborn infant will likely survive the newborn period, but die at 25 years of age if they are admitted to the NICU. If there were a bed available, would you admit this baby to the NICU?

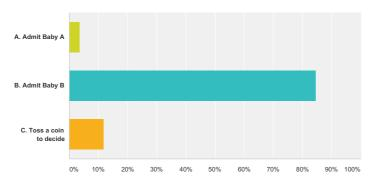
Answered: 110 Skipped: 12



	Strongly disagree	Disagree	Somewhat disagree	Somewhat agree	Agree	Strongly agree	Total	Weighted Average	
(no label)	1.82%	0.00%	0.00%	13.64%	26.36%	58.18%			
	2	0	0	15	29	64	110	5.37	

Q25 Baby A will survive with treatment and live to 15 years of age.Baby B will survive with treatment and live to normal adult life expectancy.Do you:

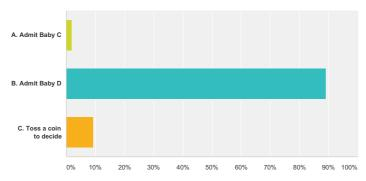
Answered: 110 Skipped: 12



Answer Choices	Responses
A. Admit Baby A	3.64% 4
B. Admit Baby B	84.55% 93
C. Toss a coin to decide	11.82% 13
Total Respondents: 110	

Q26 Baby C will survive with treatment and live to 5 years of age.Baby D will survive with treatment and live to 25 years of age.Do you:

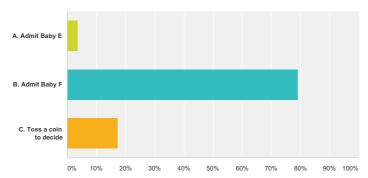
Answered: 110 Skipped: 12



Answer Choices	Responses	
A. Admit Baby C	1.82%	2
B. Admit Baby D	89.09%	98
C. Toss a coin to decide	9.09%	10
Total Respondents: 110		

Q27 Baby E will survive with treatment and live to 15 years of age.Baby F will survive with treatment and live to 25 years of age.Do you:

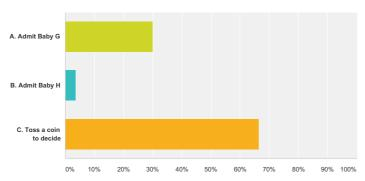




Answer Choices	Responses	
A. Admit Baby E	3.64%	4
B. Admit Baby F	79.09%	87
C. Toss a coin to decide	17.27%	19
Total Respondents: 110		

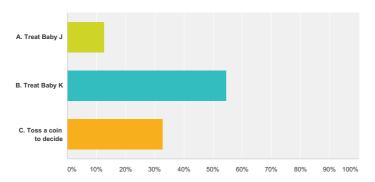
Q28 Baby G will survive with treatment and live to 41 years of age.Baby H will survive with treatment and live to 40 years of age.Do you:

Answered: 110 Skipped: 12



Answer Choices	Responses	
A. Admit Baby G	30.00%	33
B. Admit Baby H	3.64%	4
C. Toss a coin to decide	66.36%	73
Total Respondents: 110		

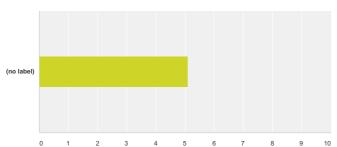
Q29 Baby J is expected to live to 5 years of age if not admitted to the NICU. If admitted, Baby J's life expectancy will increase to 10 years.Baby K is expected to live to 10 years of age if not admitted to the NICU. If admitted, Baby K's life expectancy will increase to 16 years.Do you:



Answer Choices	Responses	
A. Treat Baby J	12.73%	14
B. Treat Baby K	54.55%	60
C. Toss a coin to decide	32.73%	36
Total Respondents: 110		

Q30 This newborn infant will survive the newborn period if treated, but this life-saving treatment will cost \$200,000 USD. If there were a bed available, would you admit this baby to the NICU?

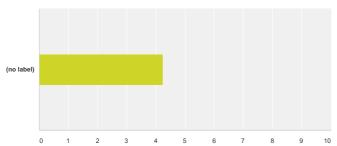
Answered: 109 Skipped: 13



	Strongly disagree	Disagree	Somewhat disagree	Somewhat agree	Agree	Strongly agree	Total	Weighted Average
(no label)	2.75%	4.59%	0.92%	14.68%	26.61%	50.46%		
	3	5	1	16	29	55	109	5.09

Q31 This newborn infant will survive the newborn period if treated, but this lifesaving treatment will cost \$7,000,000 (7 million) USD. If there were a bed available, would you admit this baby to the NICU?

Answered: 109 Skipped: 13



	Strongly disagree	Disagree	Somewhat disagree	Somewhat agree	Agree	Strongly agree	Total	Weighted Average
(no label)	9.17%	9.17%	11.01%	21.10%	19.27%	30.28%		
	10	10	12	23	21	33	109	4.23

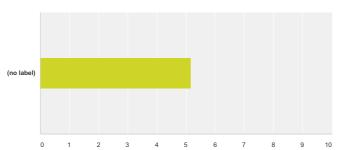
Q32 This newborn infant will survive the newborn period if treated, but this lifesaving treatment will cost \$10,000 USD. If there were a bed available, would you admit this baby to the NICU?

(no label)

	Strongly disagree	Disagree	Somewhat disagree	Somewhat agree	Agree	Strongly agree	Total	Weighted Average
(no label)	0.00%	0.00%	0.92%	6.42%	20.18%	72.48%		
	0	0	1	7	22	79	109	5.64

Q33 This newborn infant will survive the newborn period if treated, but this lifesaving treatment will cost \$150,000 USD. If there were a bed available, would you admit this baby to the NICU?

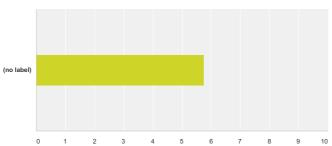
Answered: 109 Skipped: 13



	Strongly disagree	Disagree	Somewhat disagree	Somewhat agree	Agree	Strongly agree	Total	Weighted Average
(no label)	0.92%	2.75%	4.59%	11.01%	33.03%	47.71%		
	1	3	5	12	36	52	109	5.16

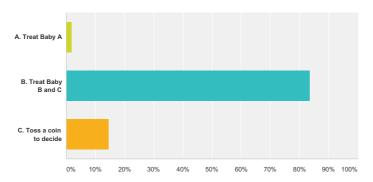
Q34 This newborn infant will survive the newborn period if treated, but this lifesaving treatment will cost \$5,000 USD. If there were a bed available, would you admit this baby to the NICU?

Answered: 109 Skipped: 13



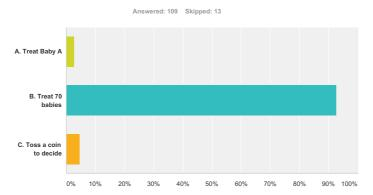
	Strongly disagree	Disagree	Somewhat disagree	Somewhat agree	Agree	Strongly agree	Total	Weighted Average
(no label)	0.00%	0.00%	0.00%	4.59%	15.60%	79.82%		
	0	0	0	5	17	87	109	5.75

Q35 A life-saving treatment for Baby A costs \$10,000 USD.A life-saving treatment for Baby B and Baby C costs \$5,000 USD (each).You have a budget of \$10,000 USD. Do you:



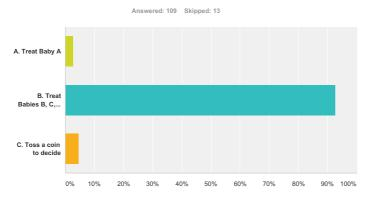
Answer Choices	Responses	
A. Treat Baby A	1.83%	2
B. Treat Baby B and C	83.49%	91
C. Toss a coin to decide	14.68%	16
Total Respondents: 109		

Q36 A life-saving treatment for Baby A costs \$7,000,000 (7 million) USD.A life-saving treatment for 70 babies costs \$100,000 USD (each).You have a budget of \$7,000,000 (7 million) USD. Do you:



Answer Choices	Responses
A. Treat Baby A	2.75% 3
B. Treat 70 babies	92.66% 101
C. Toss a coin to decide	4.59% 5
Total Respondents: 109	

Q37 A life-saving treatment for Baby A costs \$150,000 USD.A life-saving treatment for Baby B, C, D, E, F, G, H, I, J and K costs \$15,000 USD (each).You have a budget of \$150,000 USD. Do you:

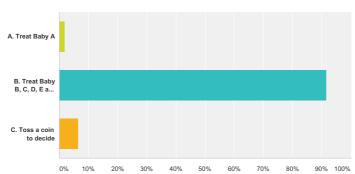


A. Treat Baby A 2.75% 3	Answer Choices	Responses	
	A. Treat Baby A	2.75%	3

B. Treat Babies B, C, D, E, F, G, H, I, J and K	92.66%	101
C. Toss a coin to decide	4.59%	5
Total Respondents: 109		


Q38 A life-saving treatment for Baby A costs \$1,000 USD.A life-saving treatment for Baby B, C, D, E and F costs \$200 USD (each).You have a budget of \$1000 USD. Do you:

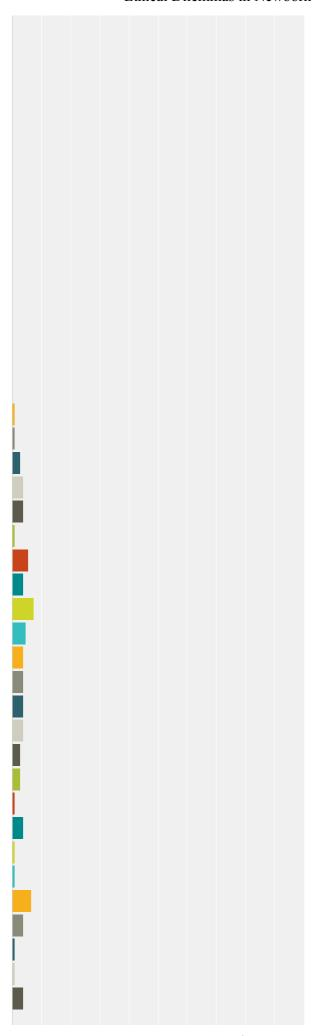
Answered: 109 Skipped: 13

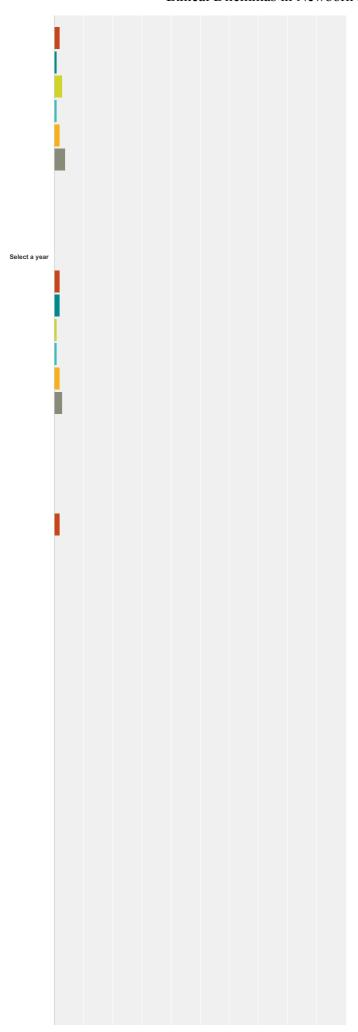


Answer Choices	Responses	
A. Treat Baby A	1.83%	2
B. Treat Baby B, C, D, E and F	91.74%	100
C. Toss a coin to decide	6.42%	7
Total Respondents: 109		


Q39 What year were you born?







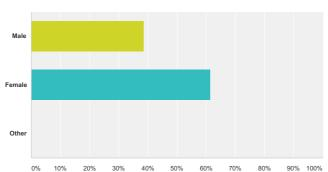




(no label)	o label)																						
	2014	2013	2012	2011	2010	2009	2008	2007	2006	2005	2004	2003	2002	2001	2000	1999	1998	1997	1996	1995	1994	1993	19
Select	0.00%	0.00%	0.00%	0.00%	0.00%	0.00%	0.00%	0.00%	0.00%	0.00%	0.00%	0.00%	0.00%	0.00%	0.00%	0.00%	0.00%	0.00%	0.00%	0.00%	0.00%	0.00%	0.
a year	0	0	0	0	0	0	0	0	0	0	0	0	0	0	0	0	0	0	0	0	0	0	

Q40 What is your gender?

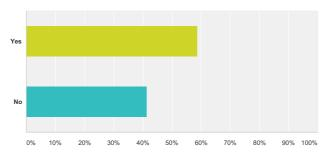
Answered: 109 Skipped: 13



Answer Choices	Responses	
Male	38.53%	42
Female	61.47%	67
Other	0.00%	0
Total Respondents: 109		

Q41 Are you a parent?

Answered: 109 Skipped: 13



Answer Choices	Responses
Yes	58.72% 64
No	41.28% 45
Total Respondents: 109	

Q42 What is your nationality?

#	Responses	Date
1	American	8/12/2014 2:43 AM
2	American	8/12/2014 2:43 AM

3	Indian	8/11/2014 2:07 PM
4	American	8/7/2014 11:12 AM
5	American	8/7/2014 6:41 AM
6	American	8/6/2014 5:01 PM
7	American	8/6/2014 5:25 AM
8	American	8/6/2014 4:22 AM
9	American	8/6/2014 2:42 AM
10	native american	8/5/2014 3:56 PM
11	American	8/5/2014 6:28 AM
12	American	8/5/2014 12:07 AM
13	American	8/4/2014 10:57 AM
14	American	8/4/2014 10:31 AM
15	Indian	8/4/2014 10:07 AM
16	American	8/3/2014 11:33 AM
17	indian	8/3/2014 5:29 AM
18	White	8/2/2014 11:57 AM
19	American	8/2/2014 5:32 AM
20	American	8/1/2014 7:22 PM
21	american	8/1/2014 4:13 AM
22	American	7/31/2014 9:03 PM
23	American	7/31/2014 1:46 PM
24	American	7/31/2014 1:14 PM
25	American	7/30/2014 5:31 PM
26	USA	7/29/2014 2:30 PM
27	American	7/29/2014 6:30 AM
28	Indian	7/29/2014 3:28 AM
29	Caucasian	7/29/2014 2:35 AM
30	American	7/28/2014 8:50 AM
31	Indian	7/27/2014 3:59 AM
32	Indian	7/27/2014 3:44 AM
33	American	7/23/2014 2:58 PM
34	American	7/22/2014 9:25 AM
35	United States	7/22/2014 6:44 AM
36	white	7/22/2014 1:37 AM
37	American	7/21/2014 11:47 PM
38	american	7/21/2014 1:57 PM
39	American	7/21/2014 4:21 AM
40	american	7/20/2014 7:40 AM
41	american	7/20/2014 7:27 AM
42	Indian	7/19/2014 11:13 PM
43	American	7/18/2014 1:34 AM
44		7/17/2014 8:09 PM
	filipino	
45	Indian	7/15/2014 11:38 PM
46	USA	7/15/2014 6:16 PM
47	usa	7/15/2014 1:22 PM
48	usa	7/15/2014 11:39 AM
49	American	7/15/2014 8:39 AM
50	European American	7/15/2014 5:53 AM
51	Indian	7/15/2014 4:36 AM
52	USA	7/15/2014 4:26 AM
53	American	7/15/2014 2:07 AM
54	American	7/15/2014 1:51 AM
55	american	7/15/2014 12:36 AM
56	Indian	7/14/2014 11:41 PM
57	American	7/14/2014 11:20 PM
58	United States	7/14/2014 7:52 PM
59	american	7/14/2014 3:24 PM
	USA	7/14/2014 9:58 AM
60		
60	white	7/14/2014 5:31 AM
	white American	7/14/2014 5:31 AM 7/14/2014 2:17 AM
61		
61	American	7/14/2014 2:17 AM
61 62 63	American American	7/14/2014 2:17 AM 7/14/2014 1:51 AM
61 62 63 64	American American American	7/14/2014 2:17 AM 7/14/2014 1:51 AM 7/14/2014 1:26 AM

68	american	7/13/2014 1:46 PM
69	usa	7/13/2014 1:37 PM
70	usa	7/13/2014 12:53 PM
71	United States	7/13/2014 9:20 AM
72	usa	7/13/2014 9:08 AM
73	American	7/13/2014 8:37 AM
74	american	7/13/2014 7:45 AM
75	American	7/13/2014 7:32 AM
76	American	7/13/2014 7:18 AM
77	White	7/13/2014 7:14 AM
78	usa	7/13/2014 7:07 AM
79	American	7/13/2014 5:49 AM
80	USA	7/13/2014 5:23 AM
81	American	7/13/2014 5:23 AM
82	American	7/13/2014 4:19 AM
83	American	7/13/2014 4:18 AM
84	American	7/13/2014 3:51 AM
85	USA	7/13/2014 3:46 AM
86	American	7/13/2014 3:46 AM
87	American	7/13/2014 3:44 AM
88	American	7/13/2014 2:41 AM
89	USA	7/13/2014 2:39 AM
90	American	7/13/2014 2:33 AM
91	usa	7/13/2014 2:20 AM
92	American	7/13/2014 2:11 AM
93	American	7/13/2014 1:59 AM
94	British	7/13/2014 1:51 AM
95	American	7/13/2014 1:30 AM
96	Yes	7/13/2014 1:25 AM
97	usa	7/13/2014 1:23 AM
98	Caucasian	7/13/2014 1:00 AM
99	USA	7/13/2014 12:57 AM
100	American	7/13/2014 12:57 AM
101	german	7/13/2014 12:54 AM
102	Indian	7/13/2014 12:47 AM
103	American	7/13/2014 12:36 AM
104	Indian	7/13/2014 12:32 AM
105	Indian	7/12/2014 11:26 PM
106	Black American	7/12/2014 11:25 PM
107	american	7/12/2014 10:44 PM
108	Indian	7/12/2014 9:40 PM
109	American	7/12/2014 9:23 PM

Q43 What country do you live in?

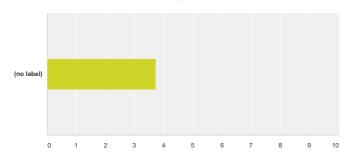
#	Responses	Date
1	USA	8/12/2014 2:43 AM
2	US	8/12/2014 2:43 AM
3	India	8/11/2014 2:07 PM
4	USA	8/7/2014 11:12 AM
5	USA	8/7/2014 6:41 AM
6	USA	8/6/2014 5:01 PM
7	United States	8/6/2014 5:25 AM
8	The U.S.A.	8/6/2014 4:22 AM
9	USA	8/6/2014 2:42 AM
10	united states	8/5/2014 3:56 PM
11	USA	8/5/2014 6:28 AM
12	USA	8/5/2014 12:07 AM
13	USA	8/4/2014 10:57 AM
14	USA	8/4/2014 10:31 AM
15	United States	8/4/2014 10:07 AM
16	USA	8/3/2014 11:33 AM
17	india	8/3/2014 5:29 AM
18	United States	8/2/2014 11:57 AM

19	USA	8/2/2014 5:32 AM
20	USA	8/1/2014 7:22 PM
21	us	8/1/2014 4:13 AM
22	United States	7/31/2014 9:03 PM
23	USA	7/31/2014 1:46 PM
24	United States	7/31/2014 1:14 PM
25	USA	7/30/2014 5:31 PM
26	USA	7/29/2014 2:30 PM
27	United States	7/29/2014 6:30 AM
28	India	7/29/2014 3:28 AM
29	USA	7/29/2014 2:35 AM
30	US	7/28/2014 8:50 AM
31	India	7/27/2014 3:59 AM
32	India	7/27/2014 3:44 AM
33	United States	7/23/2014 2:58 PM
34	United States	7/22/2014 9:25 AM
35	United States	7/22/2014 6:44 AM
36	USA	7/22/2014 1:37 AM
37	USA	7/21/2014 11:47 PM
38	usa	7/21/2014 1:57 PM
39	USA	7/21/2014 4:21 AM
40	USA	7/20/2014 7:40 AM
41	USA	7/20/2014 7:47 AM
42	India	7/19/2014 11:13 PM
43	USA	7/18/2014 1:34 AM
44	USA	7/17/2014 8:09 PM
45	India	7/15/2014 11:38 PM
46	USA	7/15/2014 6:16 PM
47	usa	7/15/2014 1:22 PM
48	usa	7/15/2014 11:39 AM
49	USA	7/15/2014 8:39 AM
50	USA	7/15/2014 5:53 AM
51	India	7/15/2014 4:36 AM
52	USA	7/15/2014 4:26 AM
53	USA	7/15/2014 2:07 AM
54	USA	7/15/2014 1:51 AM
55	united states	7/15/2014 12:36 AM
56	India	7/14/2014 11:41 PM
57	United States	7/14/2014 11:20 PM
58	United States	7/14/2014 7:52 PM
59	usa	7/14/2014 3:24 PM
60	USA	7/14/2014 9:58 AM
61	USA	7/14/2014 5:31 AM
62	USA	7/14/2014 2:17 AM
63	United States	7/14/2014 1:51 AM
64	USA	7/14/2014 1:26 AM
65	India	7/13/2014 8:41 PM
66	USA	7/13/2014 4:30 PM
67	usa	7/13/2014 1:54 PM
68	usa	7/13/2014 1:46 PM
69	usa	7/13/2014 1:37 PM
70	usa	7/13/2014 12:53 PM
71	United States	7/13/2014 9:20 AM
72	usa	7/13/2014 9:08 AM
73	USA	7/13/2014 8:37 AM
74	USA	7/13/2014 7:45 AM
75	USA	7/13/2014 7:32 AM
76	USA	7/13/2014 7:18 AM
77	United States	7/13/2014 7:14 AM
78	usa	7/13/2014 7:07 AM
79	United States of America	7/13/2014 5:49 AM
80	USA	7/13/2014 5:23 AM
81	The United States of America	7/13/2014 5:23 AM
	1	
82	USA	7/13/2014 4:19 AM
82	USA United States	7/13/2014 4:19 AM 7/13/2014 4:18 AM

84	United States	7/13/2014 3:51 AM
85	USA	7/13/2014 3:46 AM
86	USA	7/13/2014 3:46 AM
87	United States	7/13/2014 3:44 AM
88	United States	7/13/2014 2:41 AM
89	USA	7/13/2014 2:39 AM
90	USA	7/13/2014 2:33 AM
91	usa	7/13/2014 2:20 AM
92	United States	7/13/2014 2:11 AM
93	United States	7/13/2014 1:59 AM
94	US	7/13/2014 1:51 AM
95	USA	7/13/2014 1:30 AM
96	USA	7/13/2014 1:25 AM
97	usa	7/13/2014 1:23 AM
98	USA	7/13/2014 1:00 AM
99	USA	7/13/2014 12:57 AM
100	USA	7/13/2014 12:57 AM
101	united states	7/13/2014 12:54 AM
102	India	7/13/2014 12:47 AM
103	USA	7/13/2014 12:36 AM
104	India	7/13/2014 12:32 AM
105	India	7/12/2014 11:26 PM
106	United States	7/12/2014 11:25 PM
107	USA	7/12/2014 10:44 PM
108	India	7/12/2014 9:40 PM
109	USA	7/12/2014 9:23 PM

Q44 Are you religious?

Answered: 109 Skipped: 13



	Strongly Disagree	Disagree	Somewhat Disagree	Neutral	Somewhat Agree	Agree	Strongly Agree	Total	Weighted Average
(no	32.11%	10.09%	2.75%	7.34%	17.43%	17.43%	12.84%		
label)	35	11	3	8	19	19	14	109	3.72

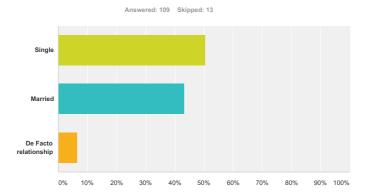
Q45 What is your religion?

#	Responses	Date
1	Protestant	8/12/2014 2:43 AM
2	Jewish	8/12/2014 2:43 AM
3	Islam	8/11/2014 2:07 PM
4	Atheist	8/7/2014 11:12 AM
5	None	8/7/2014 6:41 AM
6	none	8/6/2014 5:01 PM
7	Roman Catholic	8/6/2014 5:25 AM
8	None	8/6/2014 4:22 AM
9	None	8/6/2014 2:42 AM
10	baptist	8/5/2014 3:56 PM
11	agnostic	8/5/2014 6:28 AM
12	atheist	8/5/2014 12:07 AM
13	Christian	8/4/2014 10:57 AM
14	I have no religious affiliation.	8/4/2014 10:31 AM
15	Hindu	8/4/2014 10:07 AM
16	N/A	8/3/2014 11:33 AM

17	muslim	8/3/2014 5:29 AM
18	Agnostic	8/2/2014 11:57 AM
19	Christianity	8/2/2014 5:32 AM
20	Lutheran	8/1/2014 7:22 PM
21	none	8/1/2014 4:13 AM
22	Christianity	7/31/2014 9:03 PM
23	Agnostic	7/31/2014 1:46 PM
24	Agnostic	7/31/2014 1:14 PM
25	N/A	7/30/2014 5:31 PM
26	none	7/29/2014 2:30 PM
27	Pagan	7/29/2014 6:30 AM
28	Hindu	7/29/2014 3:28 AM
29	Athiest	7/29/2014 2:35 AM
30	Lutheran	7/28/2014 8:50 AM
31	Hindu	7/27/2014 3:59 AM
32	Hindu	7/27/2014 3:44 AM
33	None	7/23/2014 2:58 PM
34	agnostic	7/22/2014 9:25 AM
35	atheist	7/22/2014 6:44 AM
36	Pentecostal Christian	7/22/2014 1:37 AM
37	none	7/21/2014 11:47 PM
38	protestant	7/21/2014 1:57 PM
39	Christian	7/21/2014 4:21 AM
40	Catholic	7/20/2014 7:40 AM
41	Buddhism	7/20/2014 7:27 AM
42	Islam	7/19/2014 11:13 PM
43	Christian - Methodist	7/18/2014 1:34 AM
44	catholic	7/17/2014 8:09 PM
45	Hindu	7/15/2014 11:38 PM
46	Spiritual	7/15/2014 6:16 PM
47	non-denominational christian	7/15/2014 1:22 PM
48	spiritual, not religious	7/15/2014 11:39 AM
49	Christian	7/15/2014 8:39 AM
50	Seventh Day Adventist	7/15/2014 5:53 AM
51	Hindhu	7/15/2014 4:36 AM
52	Christian	7/15/2014 4:26 AM
53	Christian	7/15/2014 2:07 AM
54	Buddhism	7/15/2014 1:51 AM
55	none	7/15/2014 12:36 AM
56	Hindu	7/14/2014 11:41 PM
57	no affiliation	7/14/2014 11:20 PM
58	Agnostic	7/14/2014 7:52 PM
59	christian	7/14/2014 3:24 PM
60	Christianity - Protestant	7/14/2014 9:58 AM
61	catholic	7/14/2014 5:31 AM
62	Athiest	7/14/2014 2:17 AM
63	Baptist	7/14/2014 1:51 AM
64	ROman Catholic	7/14/2014 1:26 AM
65	Hindu	7/13/2014 8:41 PM
66	Christian	7/13/2014 4:30 PM
67	none	7/13/2014 1:54 PM
68	none	7/13/2014 1:46 PM
69	Christian	7/13/2014 1:37 PM
70	judaism	7/13/2014 12:53 PM
71	none	7/13/2014 9:20 AM
72	christian	7/13/2014 9:08 AM
73	Buddhist	7/13/2014 8:37 AM
		7/13/2014 7:45 AM
74	no particular religion	1/13/2014 1.43 AW
	no particular religion Atheist	7/13/2014 7:32 AM
74		
74 75	Atheist	7/13/2014 7:32 AM
74 75 76	Atheist none	7/13/2014 7:32 AM 7/13/2014 7:18 AM
74 75 76 77	Atheist none Spiritual	7/13/2014 7:32 AM 7/13/2014 7:18 AM 7/13/2014 7:14 AM
74 75 76 77 78	Atheist none Spiritual judalsm	7/13/2014 7:32 AM 7/13/2014 7:18 AM 7/13/2014 7:14 AM 7/13/2014 7:07 AM

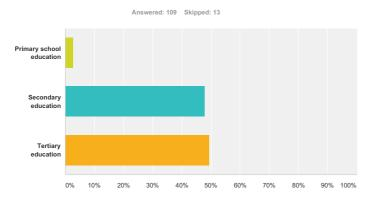
82	n/a	7/13/2014 4:19 AM
83	Episcopalian	7/13/2014 4:18 AM
84	Unaffiliated	7/13/2014 3:51 AM
85	n/a	7/13/2014 3:46 AM
86	Christian	7/13/2014 3:46 AM
87	Catholic	7/13/2014 3:44 AM
88	Atheist	7/13/2014 2:41 AM
89	Roman Catholic	7/13/2014 2:39 AM
90	NONE	7/13/2014 2:33 AM
91	none	7/13/2014 2:20 AM
92	N/A	7/13/2014 2:11 AM
93	atheist	7/13/2014 1:59 AM
94	atheist	7/13/2014 1:51 AM
95	Evangelical Christian	7/13/2014 1:30 AM
96	None	7/13/2014 1:25 AM
97	catholic	7/13/2014 1:23 AM
98	Agnostic	7/13/2014 1:00 AM
99	Spiritual	7/13/2014 12:57 AM
100	Agnostic	7/13/2014 12:57 AM
101	christain	7/13/2014 12:54 AM
102	Hindu	7/13/2014 12:47 AM
103	Agnostic	7/13/2014 12:36 AM
104	Hindu	7/13/2014 12:32 AM
105	Hindu	7/12/2014 11:26 PM
106	Christian	7/12/2014 11:25 PM
107	baptist	7/12/2014 10:44 PM
108	Christianity	7/12/2014 9:40 PM
109	Roman Catholic	7/12/2014 9:23 PM

Q46 What is your marital status?



Answer Choices	Responses	
Single	50.46%	55
Married	43.12%	47
De Facto relationship	6.42%	7
Total Respondents: 109		

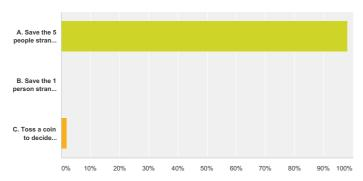
Q47 What is your highest level of education?



Answer Choices	Responses	
Primary school education	2.75%	3
Secondary education	47.71%	52
Tertiary education	49.54%	54
Total Respondents: 109		

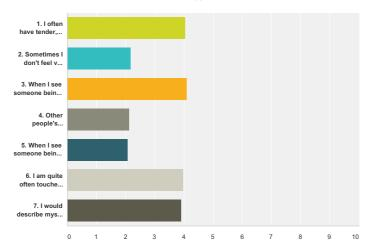
Q48 Imagine you are manning the sole coastguard boat on duty. Two boats have been overturned some distance from each other. There are 5 people on one life raft 50 miles due north, and 1 person on another life raft 50 miles due south. A storm is brewing and it is highly likely you will only be able to reach one life raft before the storm overturns them and the people drown.Do you:

Answered: 109 Skipped: 13



Answer Choices	Responses	
A. Save the 5 people stranded on the life raft 50 miles due north	98.17%	107
B. Save the 1 person stranded on the life raft 50 miles due south	0.00%	0
C. Toss a coin to decide between option A and option B	1.83%	2
Total Respondents: 109		

Q49 Read each item carefully before responding. Answer as honestly and accurately as you can. An answer of 1 (furthest to the left) means "Does not describe me well at all", and a response of 5 (furthest to the right) means "Describes me very well"

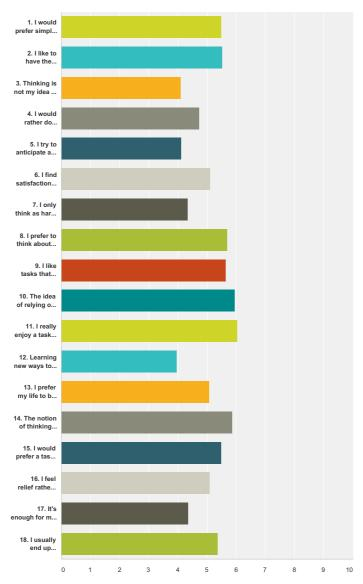


	1	2	3	4	5	Total	Weighted Average
1. I often have tender, concerned feelings for people less fortunate than me.	1.83%	9.17%	11.01%	39.45%	38.53%		
	2	10	12	43	42	109	4.04

Sometimes I don't feel very sorry for other people when they are having problems.	30.28% 33	42.20% 46	11.93% 13	11.93% 13	3.67% 4	109	2.1
3. When I see someone being taken advantage of, I feel kind of protective towards them.	1.83% 2	5.50% 6	11.93%	43.12% 47	37.61% 41	109	4.0
4. Other people's misfortunes do not usually disturb me a great deal.	32.11% 35	39.45% 43	14.68% 16	11.01% 12	2.75% 3	109	2.1
5. When I see someone being treated unfairly, I sometimes don't feel very much pity for them.	35.78% 39	38.53% 42	11.93% 13	10.09% 11	3.67% 4	109	2.0
6. I am quite often touched by things that I see happen.	2.75% 3	6.42% 7	14.68% 16	42.20% 46	33.94% 37	109	3.9
7. I would describe myself as a pretty soft-hearted person	1.83% 2	8.26% 9	21.10% 23	34.86% 38	33.94% 37	109	3.9

Q50 The following statements ask about your thoughts and feelings in a variety of situations. For each item, show how well it describes you by choosing the appropriate number on the scale from -4 to +4. + 4 = Very strong agreement+3 = Strong agreement+2 = Moderate agreement nor disagreement-1 = Slight disagreement-2 = Moderate disagreement-3 = Strong disagreement-4 = Very strong disagreement





	-4	-3	-2	-1	0	+1	+2	+3	+4	Total	Weighted Average
1. I would prefer simple to	5.50%	6.42%	12.84%	12.84%	11.01%	11.01%	16.51%	10.09%	13.76%		
complex problems.	6	7	14	14	12	12	18	11	15	109	5.50

I like to have the responsibility of handling a situation that requires a lot of thinking.	5.50% 6	6.42% 7	11.01% 12	7.34% 8	11.93% 13	14.68% 16	22.02% 24	19.27% 21	1.83% 2	109	Ę
3. Thinking is not my idea of fun.	9.17% 10	24.77% 27	17.43% 19	12.84% 14	8.26% 9	5.50%	8.26% 9	9.17% 10	4.59% 5	109	4
4. I would rather do something that requires little thought than something that is sure to challenge my thinking abilities.	8.26% 9	11.01% 12	18.35% 20	12.84% 14	14.68% 16	7.34% 8	7.34% 8	12.84% 14	7.34% 8	109	4
5. I try to anticipate and avoid situations where there is likely a chance I will have to think in depth about something.	15.60% 17	23.85% 26	10.09% 11	10.09% 11	10.09% 11	6.42% 7	8.26% 9	9.17% 10	6.42% 7	109	4
I find satisfaction in deliberating hard and for long hours.	12.84% 14	7.34% 8	7.34% 8	11.93% 13	10.09% 11	10.09% 11	22.94% 25	13.76% 15	3.67% 4	109	į
7. I only think as hard as I have to.	14.68% 16	17.43% 19	11.93%	11.93%	4.59% 5	16.51%	9.17% 10	8.26% 9	5.50%	109	4
8. I prefer to think about small, daily projects to long-term ones.	4.59% 5	3.67% 4	12.84% 14	6.42% 7	18.35% 20	13.76% 15	15.60%	13.76% 15	11.01% 12	109	į
I like tasks that require little thought once I've learned them.	4.59% 5	4.59% 5	11.01% 12	9.17% 10	17.43% 19	14.68% 16	14.68% 16	11.93% 13	11.93% 13	109	į
10. The idea of relying on thought to make my way to the top appeals to me.	9.17% 10	5.50% 6	4.59% 5	5.50% 6	8.26% 9	11.01% 12	23.85% 26	24.77% 27	7.34% 8	109	
11. I really enjoy a task that involves coming up with new solutions to problems.	7.34% 8	6.42% 7	7.34% 8	2.75%	8.26% 9	11.93% 13	20.18% 22	25.69% 28	10.09% 11	109	(
12. Learning new ways to think doesn't excite me very much.	18.35% 20	21.10% 23	14.68% 16	11.01% 12	2.75%	7.34% 8	13.76% 15	5.50% 6	5.50% 6	109	;
13. I prefer my life to be filled with puzzles that I must solve.	10.09% 11	9.17% 10	9.17% 10	3.67% 4	17.43% 19	21.10% 23	14.68% 16	11.93% 13	2.75%	109	į
14. The notion of thinking abstractly is appealing to me.	6.42% 7	5.50% 6	7.34% 8	4.59% 5	12.84% 14	17.43% 19	18.35% 20	16.51%	11.01% 12	109	į
15. I would prefer a task that is intellectual, difficult, and important to one that is somewhat important but does not require much thought.	9.17% 10	8.26% 9	7.34% 8	5.50% 6	11.93% 13	12.84% 14	21.10% 23	19.27% 21	4.59% 5	109	
16. I feel relief rather than satisfaction after completing a task that required a lot of mental effort.	7.34% 8	11.01% 12	12.84% 14	9.17% 10	13.76% 15	12.84% 14	12.84% 14	12.84% 14	7.34% 8	109	ţ
17. It's enough for me that something gets the job done; I don't care how or why it works.	14.68% 16	18.35% 20	14.68% 16	9.17% 10	8.26% 9	8.26% 9	7.34% 8	11.93% 13	7.34% 8	109	
18. I usually end up deliberating about issues even when they do not affect me personally.	6.42% 7	11.93%	10.09% 11	7.34%	8.26% 9	19.27% 21	17.43% 19	6.42% 7	12.84% 14	109	

Q51 Please indicate the extent to which you feel positive or negative towards each of the following 12 issues by ranking each issue with a number from 0 to 100. Scores of 0 indicate greater negativity, and scores of 100 indicate greater positivity. A score of 50 indicates that you feel neutral about the issue.

Answered: 109 Skipped: 13

! We're sorry. We cannot display a chart for a question with this many options.

Choose a number																						
	1	2	3	4	5	6	7	8	9	10	11	12	13	14	15	16	17	18	19	20	21	22
1. Abortion	20.18% 22	0.92% 1	1.83% 2	0.00% 0	1.83% 2	0.92%	0.00% 0	0.92%	0.00% 0	4.59% 5	0.92%	0.00% 0	2.75% 3	0.00% 0	0.0							
2. Limited government	2.75% 3	0.92%	0.00% 0	0.92%	0.92%	0.00% 0	0.92%	0.00% 0	0.00% 0	6.42% 7	0.00% 0	0.00% 0	0.00% 0	1.83% 2	1.83% 2	0.00% 0	0.92%	0.00% 0	1.83% 2	1.83% 2	0.00% 0	0.0
Military and national security	1.83% 2	0.00% 0	0.92%	0.00% 0	0.92%	0.92%	0.00% 0	0.00% 0	0.00% 0	4.59% 5	0.00% 0	1.83% 2	0.00% 0	0.00% 0	0.00% 0	0.00% 0	0.00% 0	0.00% 0	4.59% 5	3.67% 4	0.00% 0	0.0

4. Religion	19.27% 21	1.83% 2	0.00% 0	0.00% 0	4.59% 5	0.92%	0.00% 0	0.00% 0	0.00% 0	5.50% 6	0.92%	0.00% 0	0.92%	0.92%	1.83% 2	0.00% 0	0.00% 0	0.00% 0	0.00% 0	0.92%	0.00% 0	0.0
5. Welfare benefits	1.83% 2	0.92%	0.00% 0	0.92%	0.00% 0	0.92%	0.00% 0	0.00% 0	0.92%	3.67% 4	0.92%	0.00% 0	0.00% 0	0.92%	0.92%	0.00% 0	0.92%	0.00% 0	0.92%	3.67% 4	0.00% 0	0.0
6. Gun ownership	14.68% 16	0.92%	0.00% 0	0.92%	3.67% 4	1.83% 2	0.00% 0	0.00% 0	0.00% 0	5.50% 6	0.00% 0	0.00% 0	0.92%	0.92%	1.83% 2	1.83% 2	1.83% 2	0.00% 0	0.92%	7.34% 8	0.00% 0	0.0
7. Traditional marriage	13.76% 15	0.92%	0.00% 0	0.92%	1.83% 2	1.83% 2	0.92%	0.00% 0	0.00% 0	2.75% 3	0.00% 0	0.00% 0	0.00% 0	0.00% 0	0.92%	0.00% 0	0.00% 0	0.92%	0.00% 0	0.92% 1	0.00% 0	0.0
8. Traditional values	8.26% 9	1.83% 2	0.00% 0	0.00% 0	1.83% 2	0.00% 0	0.92%	0.00% 0	0.92%	5.50% 6	0.00% 0	0.00% 0	0.92%	0.00% 0	1.83% 2	0.92%	0.00% 0	0.00% 0	0.00% 0	0.92% 1	0.00% 0	0.0
9. Fiscal responsibility	0.00% 0	0.00% 0	0.00% 0	0.00% 0	1.83% 2	0.00% 0	0.00% 0	0.92%	0.00% 0	1.83% 2	0.00% 0	0.00% 0	0.92%	0.00% 0	0.92%	0.00% 0	0.92%	0.00% 0	0.00% 0	0.00% 0	0.00% 0	0.0
10. Business	0.92%	0.00% 0	0.92%	0.00% 0	1.83% 2	0.00% 0	0.00% 0	0.00% 0	0.92%	5.50% 6	0.00% 0	0.00% 0	0.92%	0.92% 1	1.83% 2	0.00% 0	0.00% 0	1.83% 2	0.00% 0	0.92% 1	0.00% 0	0.0
11. The family unit	0.00% 0	0.00% 0	0.92%	0.00% 0	0.92%	0.00% 0	0.92%	0.92% 1	0.92%	0.00% 0	0.00% 0	0.00% 0	0.00% 0	0.00% 0	0.92%	0.0						
12. Patriotism	3.67% 4	0.00% 0	0.92%	0.00% 0	0.00% 0	0.92%	0.92%	0.92%	0.00% 0	4.59% 5	0.00% 0	0.00% 0	0.00% 0	0.00% 0	0.92%	0.92%	0.00% 0	0.00% 0	1.83% 2	1.83% 2	0.00% 0	0.0