Supplemental Material

TABLES

Table S1. Cost (£) of health care for ulcerative colitis in the prior 3 months

		All patients	
	(N=173)		
-	Mean (SD)	Contribution to total cost (%)	Median
Hospitalizations ^A			
1 day	142 (223)	11.7	0.00
>1 day	257 (1,049)	21.2	0.00
Current prescription medications	336 (822)	27.7	140.52
Gastroenterologist consultations	166 (109)	13.7	137.00
Nursing care	29 (54)	2.4	0.00
Other specialist consultations	17 (63)	1.4	0.00
Other tests	264 (355)	21.8	148.00
ED visits (without admission)	0 (4) ^B	0.0 ^c	0.00
Total UC costs	1,211 (1,588)	-	782.61

SD, standard deviation; IBD, inflammatory bowel disease; UC, ulcerative colitis; ED, emergency department

^A Values were estimated by dividing 12-month costs by 4.

^B Value was 0.46 before rounding.

^c Value was greater than zero before rounding.

LIST OF FIGURES

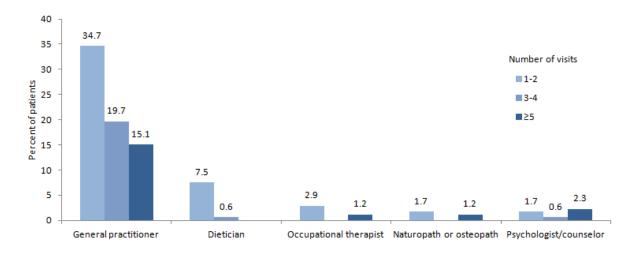
Figure S1. Health care provider visits for ulcerative colitis in the prior 12 months. Data from patient questionnaires.

Figure S2. Specialist consultations, nursing care, and other tests for ulcerative colitis in the prior 3 months. Data are from medical chart review.

Figure S3. Hospitalizations and emergency department visits for ulcerative colitis in the prior 12 months.

FIGURES





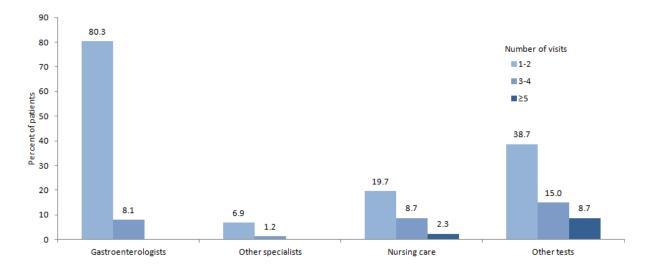


Figure S2. Specialist consultations, nursing care, and other tests for ulcerative colitis in the prior 3 months. Data are from medical chart review.

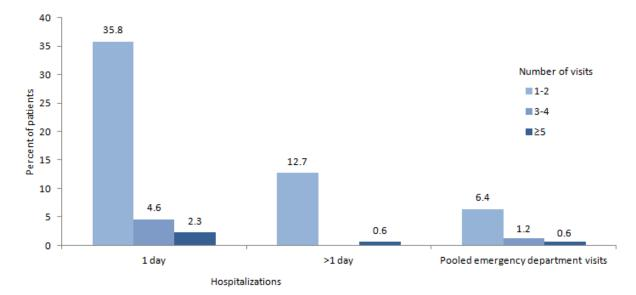


Figure S3. Hospitalizations and emergency department visits for ulcerative colitis in the prior 12 months.