miR-665 inhibits VSMCs proliferation

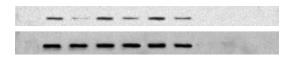


Figure S1. Gel blot for FGF9 (row 1) and β -actin (row 2) proteins.

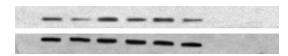


Figure S2. Gel blot for MEF2D (row 1) and β -actin (row 2) proteins.




Figure S3. Gel blot for β -catenin (row 1), c-myc (row 2), cylcin D1 (row 3) and β -actin (row 4) proteins.