Supplementary Online Content

Wang Z, Whiteside SPH, Sim L, et al. Comparative effectiveness and safety of cognitive behavioral therapy and pharmacotherapy for childhood anxiety disorders: a systematic review and meta-analysis. *JAMA Pediatr*. Published online August 31, 2017. doi:10.1001/jamapediatrics.2017.3036

- eAppendix. Search strategy
- **eFigure 1.** Flow chart
- eFigure 2. Risk of bias assessment for randomized control trials
- eFigure 3. Risk of bias assessment for nonrandomized comparative studies
- eTable 1. Characteristics of the included studies comparing medications vs pill placebo
- eTable 2. Characteristics of the included studies comparing medications vs medications
- eTable 3. Characteristics of the included studies comparing CBT vs medications
- eTable 4. Characteristics of the included studies comparing CBT vs wait-listing/no treatment
- eTable 5. Characteristics of the included studies comparing CBT vs pill placebo
- **eTable 6.** Characteristics of the included studies comparing CBT vs attention control/treatment as usual
- eTable 7. Characteristics of studies evaluating combination of CBT with medications vs CBT
- eTable 8. Characteristics of single-cohort observational studies with adverse events
- **eTable 9.** Pooled effect size and quality of evidence for primary anxiety symptoms (measured by clinician, child, and parent)
- **eTable 10.** Pairwise comparison for primary anxiety symptoms (clinician report) by medication class
- eTable 11. Pairwise comparison for primary anxiety symptoms (clinician report) by medication
- **eTable 12.** Pairwise comparison for primary anxiety symptoms (child report) by medication class
- eTable 13. Pairwise comparison for primary anxiety symptoms (child report) by medication
- eTable 14. Pairwise comparison for primary anxiety symptoms (parent report) by medication class
- eTable 15. Pairwise comparison for primary anxiety symptoms (parent report) by medication
- eTable 16. Pairwise comparison for remission by medication class
- eTable 17. Pairwise comparison for remission by medication
- eTable 18. Pairwise comparison for response by medication class
- eTable 19. Pairwise comparison for response by medication
- **eTable 20.** Network consistency test for network of primary anxiety symptoms (clinician report) by medication class
- **eTable 21.** Network consistency test for network of primary anxiety symptoms (clinician report) by medication
- **eTable 22.** Network consistency test for network of primary anxiety symptoms (child report) by medication class
- **eTable 23.** Network consistency test for network of primary anxiety symptoms (child report) by medication
- **eTable 24.** Network consistency test for network of primary anxiety symptoms (parent report) by medication class
- eTable 25. Network consistency test for network of primary anxiety symptoms (parent report) by medication
- eTable 26. Network consistency test for network of remission by medication class
- eTable 27. Network consistency test for network of remission by medication
- eTable 28. Network consistency test for network of response by medication class

eTable 29. Network consistency test for network of response by medication

eTable 30. Pooled effect size and quality of evidence for adverse events (including dropouts, dropouts due to any adverse events, and adverse events)

eTable 31. Subgroup analysis: age

eTable 32. Subgroup analysis: comorbidity

eTable 33. Subgroup analysis: ADHD

eTable 34. Subgroup analysis: autism

eTable 35. Subgroup analysis: school refusal

eTable 36. Subgroup analysis: diagnosis

eTable 37. Subgroup analysis: treatment settings

eTable 38. Subgroup analysis: follow-up less than 6 months

eTable 39. Subgroup analysis: follow-up longer than 6 months

eReferences.

This supplementary material has been provided by the authors to give readers additional information about their work.

eAppendix. Search strategy

Ovid

Database(s): Embase 1988 to 2017 Week 05, Ovid MEDLINE(R) In-Process & Other Non-Indexed Citations and Ovid MEDLINE(R) 1946 to Present, PsycINFO 1806 to January Week 4 2017, EBM Reviews - Cochrane Central Register of Controlled Trials November 2016, EBM Reviews - Cochrane Database of Systematic Reviews 2005 to January 25, 2017

Search Strategy:

#	Searches	Results
1	Anxiety Disorders/dh, dt, su, th	9492
2	anxiety disorder/dm, dt, rt, su, th [Disease Management, Drug Therapy, Radiotherapy, Surgery, Therapy]	13722
3	exp Panic Disorder/dt, su, th [Drug Therapy, Surgery, Therapy]	7765
4	exp panic/dm, dt, su, th [Disease Management, Drug Therapy, Surgery, Therapy]	5422
5	exp Phobic Disorders/dh, dt, su, th [Diet Therapy, Drug Therapy, Surgery, Therapy]	3954
6	exp phobia/dm, dt, su, th [Disease Management, Drug Therapy, Surgery, Therapy]	5441
7	exp Anxiety, Separation/dt, th [Drug Therapy, Therapy]	724
8	exp separation anxiety/dm, dt, th [Disease Management, Drug Therapy, Therapy]	425
9	exp generalized anxiety disorder/dm, dt, su, th [Disease Management, Drug Therapy, Surgery, Therapy]	2415
10	((("social anxiet*" or "generalized anxiet*" or overanxious) adj3 (disorder* or neuroses or neurosis or neurotic or phobia* or phobic)) or ((anxiety or anxieties) adj3 (disorder* or neuroses or neurosis or neurotic)) or (panic adj3 (disorder* or attack*)) or Acrophobia* or agoraphobia* or claustrophobia* or homophobia* or neophobia* or Ophidiophobia* or phobia or "separation anxiet*" or xenophobia*).mp.	244817
11	exp Psychotherapy/	569654
12	exp Electroconvulsive Shock Therapy/	20518
13	exp Electroconvulsive Therapy/	27336
14	exp brain depth stimulation/	30937
15	exp Deep Brain Stimulation/	39654
16	exp transcranial magnetic stimulation/	34619
17	exp Vagus Nerve/	40508
18	exp Vagus Nerve Stimulation/	9498
19	exp electrostimulation therapy/	181773
20	exp Electric Stimulation Therapy/	254786
21	exp electrical brain stimulation/	38192
22	exp alternative medicine/	268544
23	exp phototherapy/	102362
24	exp kinesiotherapy/	58263
25	exp Exercise Therapy/	105637
26	exp Exercise/	459889
27	exp yoga/	9351
28	exp complementary therapies/	261302
29	exp alternative medicine/	268544
30	exp Combined Modality Therapy/	300497
31	((brain adj2 excitation) or (brain adj2 stimulat*) or "12 step program*" or abreaction or	29404851
	acupressure* or acupuncture or "age regression" or agent* or "alternative medicine" or	
	aromatherap* or Aromatherapy or auriculotherap* or "Balint group*" or "behavior contracting"	
	or "behavior modification" or bibliotherapy or biofeedback or "breathing exercise*" or catharsis	
	or chemotherap* or Chronotherapy or "cognitive rehabilitation" or "cognitive restructuring" or	
	"combined modalit*" or "complementary medicine*" or "consciousness raising" or "contingency	
	management" or cotherap* or counseling or countercondition* or Countertransference or "crisis	
	intervention*" or Desensitization or drug* or "electric stimulat*" or "electrical stimulat*" or	
	Electroacupuncture or electrosleep or electrostimulat* or electrotherap* or "empty chair" or	

	exercise or fading or "fatty acid*" or "flower remed*" or "free association*" or gestalt or "group	
	development" or "group dynamics" or "group intervention*" or heliotherap* or holistic or	
	homeopathy or "human potential*" or humanis* or hypnosis or Hypnotherapy or imagery or	
	intervention* or kinesiotherap* or kinesitherap* or Logotherapy or manag* or massage or	
	medication* or "mental healing" or microbicid* or "mind-body" or neurofeedback or	
	neurosurger* or operat* or overcorrection or "paradoxical technique*" or pharmacotherap* or	
	phototherap* or phytotherap* or prevent* or Psychoanaly* or psychodrama or psychodrama* or	
	psychotherap* or Psychotherapeutic* or radiotherap* or reflexotherap* or relaxation or resect* or	
	"response cost" or "role play*" or "role playing" or "sensory feedback" or sociotherapy or	
	spiritual* or "stress management" or suggestion* or "support group*" or surg* or "tai ji" or	
	therap* or "therapeutic communit*" or "therapeutic touch*" or therapies or therapy or timeout* or training or "Transactional Analysis" or "transcranial magnetic stimulat*" or transference or	
	treat* or treatment* or "twelve step program*" or "vagal nerve" or "vagal stimulat*" or "vagus	
	nerve" or "vagus stimulat*" or yoga).mp.	
32	or/11-31	29519244
33	10 and 32	168615
34	or/1-9	37562
35	33 or 34	170412
36	limit 35 to "all child (0 to 18 years)" [Limit not valid in Embase, PsycINFO, CCTR, CDSR;	140150
30	records were retained]	140130
37	limit 36 to (childhood or adolescence <13 to 17 years>) [Limit not valid in Embase,Ovid	104599
31	MEDLINE(R), Ovid MEDLINE(R) In-Process, CCTR, CDSR; records were retained	104377
38	limit 37 to (preschool child <1 to 6 years> or school child <7 to 12 years> or adolescent <13 to	34306
30	17 years>) [Limit not valid in Ovid MEDLINE(R),Ovid MEDLINE(R) In-	34300
	Process, PsycINFO, CCTR, CDSR; records were retained]	
39	(toddler* or child* or adolescent* or paediatric* or pediatric* or girl or girls or boy or boys or	6640078
	teen or teens or teenager* or preschooler* or "pre-schooler*" or preteen or preteens or "pre-teen"	00.0070
	or "pre-teens" or youth or youths).mp.	
40	35 and 39	41617
41	from 38 keep 1-26193	26193
42	40 or 41	42800
43	exp meta analysis/	234764
44	exp Meta-Analysis as Topic/	53463
45	exp "systematic review"/	153050
46	((meta adj analys*) or (systematic* adj3 review*)).mp,pt.	550689
47	43 or 44 or 45 or 46	550689
48	exp controlled study/	5658493
49	exp Randomized Controlled Trial/	905465
50	exp triple blind procedure/	204
51	exp Double-Blind Method/	390501
52	exp Single-Blind Method/	68129
53	exp latin square design/	570
54	((control* adj3 study) or (control* adj3 trial) or (randomized adj3 study) or (randomized adj3	7148487
	trial) or (randomised adj3 study) or (randomised adj3 trial) or "pragmatic clinical trial" or (doubl*	
	adj blind*) or (doubl* adj mask*) or (singl* adj blind*) or (singl* adj mask*) or (tripl* adj	
	blind*) or (tripl* adj mask*) or (trebl* adj blind*) or (trebl* adj mask*) or "latin square").mp,pt.	
55	or/48-54	7148556
56	controlled study/	5390344
57	exp comparative study/	2718783
58	exp Cross-Sectional Studies/	447921
59	exp Cohort Studies/	2043883
60	exp longitudinal study/	327400
61	exp retrospective study/	1141189
61	exp prospective study/	905077

62	avn nonulation recearch/	90005
63 64	exp population research/ exp observational study/	158991
	clinical study/	223234
65	•	259715
66	exp Evaluation Studies/	
67	exp quantitative study/	59289
68	exp validation studies/	146273
69	exp quasi experimental study/	4492
70	exp field study/	10921
71	in vivo study/	265314
72	exp panel study/	1232
73	exp prevention study/	6709
74	exp replication study/	2630
75	exp Feasibility Studies/	137033
76	exp trend study/	19095
77	exp correlational study/	24732
78	exp case-control studies/	978796
79	exp confidence interval/	320632
80	exp regression analysis/	902411
81	exp proportional hazards model/	170815
82	((control* adj3 study) or "comparative study" or "comparative survey" or "comparative analysis" or "cross-sectional study" or "cross-sectional analysis" or "cross-sectional study" or "prevalence study" or "prevalence analysis" or "prevalence survey" or "disease frequency study" or "disease frequency analysis" or "disease frequency survey" or cohort* or longitudinal* or retrospectiv* or prospectiv* or (population adj3 (stud* or survey* or analys* or research)) or (("follow-up" or followup) adj (stud* or survey or analysis)) or ((observation or observational) adj (study or survey or analysis)) or "clinical study" or "evaluation study" or "evaluation study" or "evaluation study" or "quantitative study" or "quantitative analys*" or "numerical study" or "validation study" or "validation survey" or "validation analysis" or "quasi experimental study" or "quasi experimental analysis" or "field survey" or "field analysis" or "in vivo study" or "in vivo analysis" or "field study" or "field survey" or "panel analysis" or ((prevention or preventive) adj3 (trial or study or analysis or survey)) or "replication study" or "replication analysis" or "replication study" or "case comparison study" or "case referent study" or "case control study" or "case base study" or "case referrent study" or "case referent study" or "case referent study" or "case referent study" or "case referent study" or "case comper study" or "case comparison study" or "matched case control" or "confidence interval" or "regression analysis" or "least square" or "least squares" or (hazard* adj (model or analys* or regression or ratio or ratios)) or "Cox model" or "Cox multivariate analyses" or "Cox survival model" or "Cox regression" or "Cox survival analyses" or "Cox survival model" or "Cox survival analyses" or "Cox survival model" or ((study or trial or random* or control*) and compar*)).mp,pt.	17278574
83	or/56-82	17643418
84	47 or 55 or 83	18237284
85	42 and 84	22522
86	from 42 keep 16973-28898	11926
87	limit 86 to (clinical study or clinical trial, all or clinical trial, phase i or clinical trial, phase ii or clinical trial, phase iii or clinical trial, phase iii or clinical trial, phase iii or clinical trial or controlled clinical trial or multicenter study or observational study or randomized controlled trial or pragmatic clinical trial or comparative study or controlled clinical trial or evaluation studies or meta analysis or multicenter study or observational study or randomized controlled trial or pragmatic clinical trial or systematic reviews or validation studies) [Limit not valid in Embase,PsycINFO,CCTR,CDSR; records were retained]	3206
88	85 or 87	22732
89	limit 88 to (editorial or erratum or letter or note or addresses or autobiography or biography or biography or blogs or comment or dictionary or directory or interactive tutorial or interview or	548

	lectures or legal cases or legislation or news or newspaper article or overall or patient education	
	handout or periodical index or portraits or published erratum or video-audio media or webcasts)	
	[Limit not valid in Embase,Ovid MEDLINE(R),Ovid MEDLINE(R) In-	
	Process, PsycINFO, CCTR, CDSR; records were retained]	
90	from 89 keep 1-234	234
91	88 not 90	22498
92	limit 91 to yr="2015 -Current"	4188
93	remove duplicates from 92	2858
94	limit 91 to yr="2012-2014"	5471
95	remove duplicates from 94	3662
96	limit 91 to yr="2008-2011"	4733
97	remove duplicates from 96	3267
98	limit 91 to yr="2001 -2007"	4836
99	remove duplicates from 98	3351
100	limit 91 to yr="1806 -2000"	3250
101	remove duplicates from 100	2276
102	93 or 95 or 97 or 99 or 101	15414

Scopus

TITLE-ABS-KEY((("social anxiet*" or "generalized anxiet*" or overanxious) W/3 (disorder* or neuroses or neurosis or neurotic or phobia* or phobic)) OR ((anxiety or anxieties) W/3 (disorder* or neuroses or neurosis or neurotic)) OR (panic W/3 (disorder* or attack*)) OR Acrophobia* OR agoraphobia* OR claustrophobia* OR homophobia* OR neophobia* OR Ophidiophobia* OR phobic OR "separation anxiet*" OR xenophobia*)

TITLE-ABS-KEY((brain W/2 excitation) or (brain W/2 stimulat*) or "12 step program*" or abreaction or acupressure* or acupuncture or "age regression" or agent* or "alternative medicine" or aromatherap* or Aromatherapy or auriculotherap* or "Balint group*" or "behavior contracting" or "behavior modification" or bibliotherapy or biofeedback or "breathing exercise*" or catharsis or chemotherap* or Chronotherapy or "cognitive rehabilitation" or "cognitive restructuring" or "combined modalit*" or "complementary medicine*" or "consciousness raising" or "contingency management" or cotherap* or counseling or countercondition* or Countertransference or "crisis intervention*" or Desensitization or drug* or "electric stimulat*" or "electrical stimulat*" or Electroacupuncture or electrosleep or electrostimulat* or electrotherap* or "empty chair" or exercise or fading or "fatty acid*" or "flower remed*" or "free association*" or gestalt or "group development" or "group dynamics" or "group intervention*" or heliotherap* or holistic or homeopathy or "human potential*" or humanis* or hypnosis or Hypnotherapy or imagery or intervention* or kinesiotherap* or kinesitherap* or Logotherapy or manag* or massage or medication* or "mental healing" or microbicid* or "mind-body" or neurofeedback or neurosurger* or operat* or overcorrection or "paradoxical technique*" or pharmacotherap* or phototherap* or phytotherap* or prevent* or Psychoanaly* or psychodrama or psychodrama* or psychotherap* or Psychotherapeutic* or radiotherap* or reflexotherap* or relaxation or resect* or "response cost" or "role play*" or "role playing" or "sensory feedback" or sociotherapy or spiritual* or "stress management" or suggestion* or "support group*" or surg* or "tai ji" or therap* or "therapeutic communit*" or "therapeutic touch*" or therapies or therapy or timeout* or training or "Transactional Analysis" or "transcranial magnetic stimulat*" or transference or treat* or treatment* or "twelve step program*" or "vagal nerve" or "vagal stimulat*" or "vagus nerve" or "vagus stimulat*" or yoga) TITLE-ABS-KEY(newborn* or neonat* or infant* or toddler* or child* or adolescent* or paediatric* or pediatric* or girl or girls or boy or boys or teen or teens or teenager* or preschooler* or "pre-schooler*" or preteen or preteens or "pre-teen" or "pre-teens" or youth or youths)

TITLE-ABS-KEY((meta W/1 analys*) OR (systematic* W/3 review*) OR guideline* OR (control* W/3 study) OR (control* W/3 trial) OR (randomized W/3 study) OR (randomized W/3 trial) OR (randomised W/3 study) OR (randomised W/3 trial) OR "pragmatic clinical trial" OR (doubl* W/1 blind*) OR (doubl* W/1 mask*) OR (singl* W/1 blind*) OR (singl* W/1 mask*) OR (tripl* W/1 blind*) OR (tripl* W/1 mask*) OR (trebl* W/1 blind*) OR (trebl* W/1 mask*) OR "latin square" OR placebo* OR nocebo*)

TITLE-ABS-KEY((control* W/3 study) OR "comparative study" OR "comparative survey" OR "comparative analysis" OR "cross-sectional study" OR "cross-sectional analysis" OR "cross-sectional survey" OR "cross-sectional design" OR "prevalence study" OR "prevalence analysis" OR "prevalence survey" OR "disease frequency study" OR "disease frequency analysis" OR "disease frequency survey" OR cohort* OR longitudinal* OR retrospectiv* OR prospectiv* OR (population W/3 (stud* or survey* or analys* or research)) OR (("follow-up" or followup) W/1 (stud* or survey or analysis)) OR ((observation or observational) W/1 (study or survey or analysis)) OR "clinical study" OR "evaluation study" OR "evaluation survey" OR "evaluation analysis" OR "quantitative study" OR "quantitative analys*" OR "numerical study" OR "validation study" OR "validation survey" OR "validation analysis" OR "quasi experimental study" OR "quasi experimental analysis" OR "quasiexperimental study" OR "quasiexperimental analysis" OR "field study" OR "field survey" OR "field analysis" OR "in vivo study" OR "in vivo analysis" OR "panel study" OR "panel survey" OR "panel analysis" OR ((prevention or preventive) W/3 (trial or study or analysis or survey)) OR "replication study" OR "replication analysis" OR "replication trial" OR "feasibility study" OR "feasibility analysis" OR "trend study" OR "trend survey" OR "trend analysis" OR ((correlation* W/2 study) OR (correlation* W/2 analys*)) OR "case control study" OR "case base study" OR "case referrent study" OR "case referent study" OR "case referent study" OR "case compeer study" OR "case comparison study" OR "matched case control" OR "confidence interval" OR "regression analysis" OR "least square" OR "least

squares" OR (hazard* W/1 (model OR analys* OR regression or ratio or ratios)) OR "Cox model" OR "Cox multivariate analyses" OR "Cox multivariate analysis" OR "Cox regression" OR "Cox survival analyses" OR "Cox survival model" OR ((study OR trial OR random* OR control*) AND compar*)) 1 and 2 and 3 and (4 or 5)

 $DOCTYPE(le)\ OR\ DOCTYPE(ed)\ OR\ DOCTYPE(bk)\ OR\ DOCTYPE(er)\ OR\ DOCTYPE(no)\ OR\ DOCTYPE(sh)$ $6\ and\ not\ 7$

 $PMID(0^*) \ OR \ PMID(1^*) \ OR \ PMID(2^*) \ OR \ PMID(3^*) \ OR \ PMID(4^*) \ OR \ PMID(5^*) \ OR \ PMID(6^*) \ OR \ PMID(6^*)$ $OR \ PMID(8^*) \ OR \ PMID(9^*)$

8 and not 9

ClinicalTrials.Gov

Open Studies | anxiety OR overanxious OR phobia OR acrophobia OR agoraphobia OR claustrophobia OR homophobia OR neophobia OR ophidiophobia OR xenophobia | Child

Active, not recruiting | anxiety OR overanxious OR phobia OR acrophobia OR agoraphobia OR claustrophobia OR homophobia OR neophobia OR ophidiophobia OR xenophobia | Child

Enrolling by invitation | anxiety OR overanxious OR phobia OR acrophobia OR agoraphobia OR claustrophobia OR homophobia OR neophobia OR ophidiophobia OR xenophobia | Child

Health Canada

Any of these words: anxiety overanxious phobia acrophobia agoraphobia claustrophobia homophobia neophobia ophidiophobia xenophobia

All of these words: child

Any of these words: anxiety overanxious phobia acrophobia agoraphobia claustrophobia homophobia neophobia ophidiophobia xenophobia

All of these words: children

Any of these words: anxiety overanxious phobia acrophobia agoraphobia claustrophobia homophobia neophobia ophidiophobia xenophobia

All of these words: adolescent

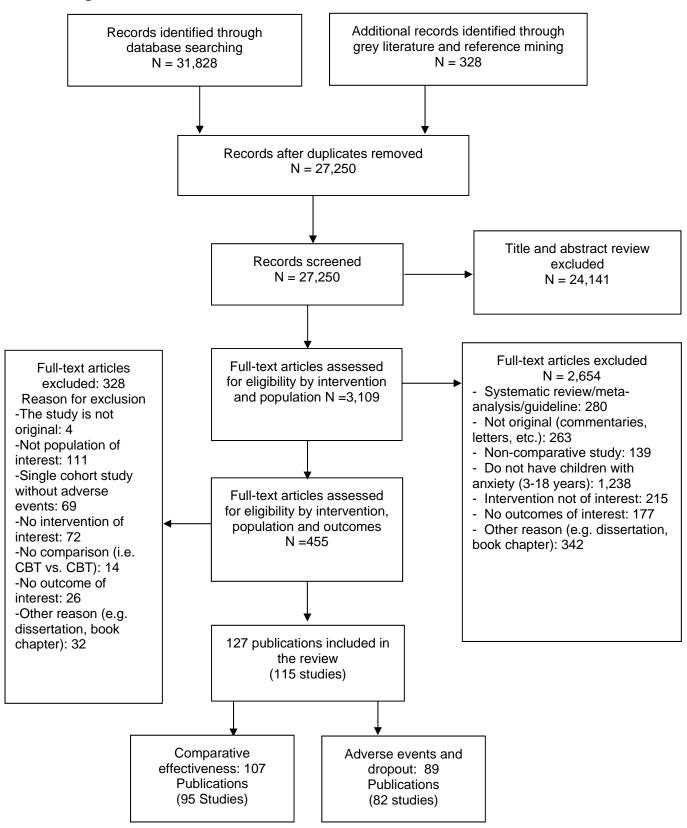
Any of these words: anxiety overanxious phobia acrophobia agoraphobia claustrophobia homophobia neophobia ophidiophobia xenophobia

All of these words: teen

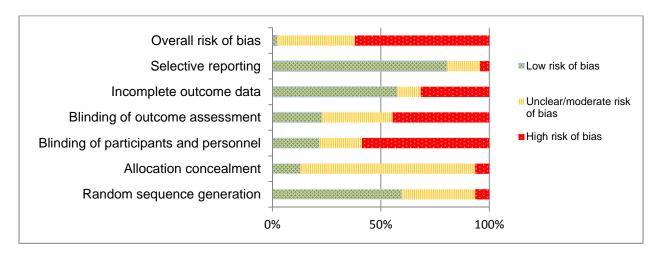
Medicines and Healthcare Products Regulatory Agency Any of these words: anxiety overanxious phobia acrophobia agoraphobia claustrophobia homophobia neophobia ophidiophobia xenophobia

AHRQ's Horizon Scanning System Anxiety OR overanxious OR phobia OR acrophobia OR agoraphobia OR claustrophobia OR homophobia OR neophobia OR ophidiophobia OR xenophobia

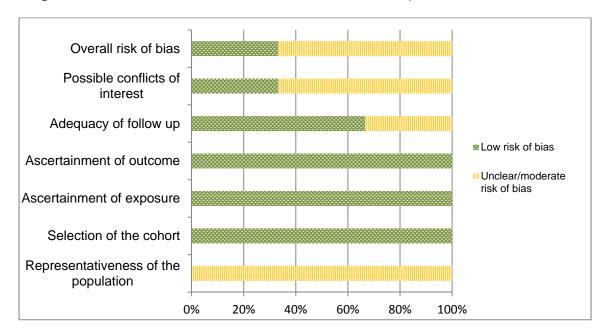
eFigure 1. Flow chart



eFigure 2. Risk of bias assessment for randomized control trials



eFigure 3. Risk of bias assessment for nonrandomized comparative studies



eTable 1. Characteristics of the included studies comparing medications vs pill placebo

Author, Year	Study country, study design, type of study, study settings	Type of anxiety/Severi ty (CGI)	Intervention and comparison s (n of patients)	Characteristics of interventions (psychotherapy: components, delivery model)/pharm: drug) intensity, duration (weeks))	Patient characteristics mean age (range), male (%), race/ethnicity, comorbidity, household income, parent education, family dysfunction/stressor, treatment sequence, insurance, history of maltreatment)	Follow up after the end of interve ntion (weeks)
Abikoff, 2005 ¹	United States RCT Mental Health Clinic	Anxiety disorder	SSRI: Fluvoxamine (N=15)	Maximum of 300 mg in adolescents and 250 mg in children younger than 13 years of age.	Mean age: 10 (Range 6 – 17)	NR
			Control (N=10)	Pill Placebo		
Black, 1994	United States RCT Mental Health	GAD, SAD, SoP CGI>=6: NR	SSRI: Fluoxetine (N=6)	0.2 mg/kg for 1 week, then 0.4 mg/kg for 1 week, then 0.6 mg/kg for 10 weeks.	Mean age: 9.1 Male: 50%	0
	Clinic		Control: (N=9)	Placebo syrup, 0.08 mL/kg/day for 2 weeks	Mean age: 8.1 Male: 33.3%	
Birmaher, 2003 ³	United States RCT Mental Health Clinic	GAD, SAD, SoP, SP	SSRI: Fluoxetine (N=37)	Up to 200 mg per day for 12 weeks	Mean age: 11.6 Male: 46% Caucasian: 97.2%, Asian: 2.8% Low income: 27.6% ADHD: 5%, Depression: 5%, dysthymia: 8%, enuresis: 5%	52
			Control (N=37)	Pill Placebo	Mean age: 11.9 Male: 46% Caucasian: 95%, Asian: 5% ODD: 8%, enuresis:8, tics: 5%	
da Costa, 2013 ⁴	Brazil RCT	Mean CGI= 4.9	TCA: Clomipramine	Clomipramine 118.75 mg/ day average dose, 12	Mean age: 11.2 (range: 7-17) Males: 33%	0

Author, Year	Study country, study design, type of study, study settings	Type of anxiety/Severi ty (CGI)	Intervention and comparison s (n of patients)	Characteristics of interventions (psychotherapy: components, delivery model)/pharm: drug) intensity, duration (weeks))	Patient characteristics mean age (range), male (%), race/ethnicity, comorbidity, household income, parent education, family dysfunction/stressor, treatment sequence, insurance, history of maltreatment)	Follow up after the end of interve ntion (weeks
	Mental Health Clinic		(N=9)	weeks	Lower class: 58.7% Upper/Middle class: 14.3%	
			SSRI: Fluoxetine (N=10)	SRI, SSRI, fluoxetine 35 mg/ day average dose for 12 weeks.	Mean age: 11.6 (range: 7-17) Males: 50% Lower class: 50% Upper/Middle class: 50%	
			Control (N=11)	Pill Placebo	Mean age: 11.4 (range: 7-17) Males: 54% Lower class: 45.4% Upper/Middle class: 45.4%	
Geller, 2007 ⁵	United States RCT Outpatient	Anxiety disorder	SNRI: Atomoxetine (N=87)		Mean age: 12.2 (Range 8 – 17) Male: 62% Caucasian: 77% ADHD: 100%	0
			Control (N=89)	Pill Placebo Patients completing 9 th visit could participate in an open-label atomoxetine extension period.	Mean age: 11.8 (8 -17) Male: 67.4% Caucasian: 82% ADHD: 100%	
Gittelman- Klein, 1973 ⁶	United States RCT Outpatient	SP	TCA: Imipramine (N=19)	Up to 200mg/day for 6 weeks	Mean age: 10.8 (range: 6-14)	0
			Control (N=15)	Pill Placebo		
Graae, 1994 ⁷	United States RCT Mental Health Clinic	GAD,SAD, SoP, SP CGI>=6: NR	BZD: Clonazepam (N=8) Control	One tablet of up to 2 mg/ day for 4 weeks. Pill Placebo	Mean age: 9.8(range:7-13) Male: 53.3% Caucasian: 100% ADHD: 20%, ODD: 20%,	0
			(N=7)	One tablet a day for 4 weeks	Conduct problems: 7%	

Author, Year	Study country, study design, type of study, study settings	Type of anxiety/Severi ty (CGI)	Intervention and comparison s (n of patients)	Characteristics of interventions (psychotherapy: components, delivery model)/pharm: drug) intensity, duration (weeks))	Patient characteristics mean age (range), male (%), race/ethnicity, comorbidity, household income, parent education, family dysfunction/stressor, treatment sequence, insurance, history of maltreatment)	Follow up after the end of interve ntion (weeks
March, 2007 ⁸	United States RCT Outpatient	SoP	SNRI: Venlafaxine (N=140)	37.5 mg/day to a maximum dose of 225mg/day over 16 weeks.	Mean age: 13.6 (Range 8 – 18) Male: 42.1% Caucasian: 74.28, African: 14.28% Hispanic: 5%, Asian: 1.4%, Other: 2.85% GCI <6 n = 155 GCI >6 n = 22	0
			Control (N=150)	Pill Placebo	Mean age: 13.6 (Range 8 -16) Male: 43.3% Caucasian: 78.5%, African: 10%, Hispanic: 11.3%, Asian: 1.3%, Other: 2.6% GCI <6 n = 119 GCI >6 n = 29	
Pine, 2001	United States RCT Outpatient	GAD,SAD, SoP	SSRI: Fluoxetine (N=63)	Up to 250 mg per day for 8weeks	Male: 51% Caucasian: 63%, African: 10%, Hispanic: 20%, other: 7% Low income (less than 25k): 16%, Medium income (25k-60K): 30% High income (> 60K): 46% ADHD: 17.4%, Depression: 4%, OCD: 4%, ODD: 6%	0
			Control (N=65)	Pill Placebo	Male:52% Caucasian: 62%, African: 5%, Hispanic :18%, other: 15%	

Author, Year	Study country, study design, type of study, study settings	Type of anxiety/Severi ty (CGI)	Intervention and comparison s (n of patients)	Characteristics of interventions (psychotherapy: components, delivery model)/pharm: drug) intensity, duration (weeks))	Patient characteristics mean age (range), male (%), race/ethnicity, comorbidity, household income, parent education, family dysfunction/stressor, treatment sequence, insurance, history of maltreatment)	Follow up after the end of interve ntion (weeks)
					Low income (less than 25k): 15%, Medium income (25k-60K): 29% High income (> 60K): 42% ADHD: 13%, Depression: 5%, OCD: 5%, ODD: 5%, conduct disorder: 3%	
Reinblatt, 2009 ¹¹	United States RCT Mental Health Clinic	GAD,SAD, SoP	SSRI: Fluvoxamine (N=22) Control (N=23)	One tablet of up to 300mg/ day for 8 weeks Pill Placebo for 8 weeks	Mean age: 10 (range: 6-17) Male: 54.5% Caucasian: 95.4% Mean age: 9.7(range: 6-17) Male: 52.2% Caucasian: 95.6%	0
Rynn, 2001 ¹²	United States RCT Mental Health Clinic	GAD	SSRI: Sertraline (N=11) Control (N=11)	25 mg/day for the first week, 50mg for weeks 2-9. Pill Placebo	Mean age: 11.7 (Range 5 -17) Male: 77.2% Caucasian: 81.8%	0
Rynn, 2007 ¹³	United States RCT Mental Health Clinic	Anxiety disorder	SNRI: Venlafaxine (N=157) Control (N=163)	37.5 mg/day during the first week. Doses thereafter ranged from 112.5mg – 225mg. Pill Placebo	Age: 6 – 17 Male: 57.5%	0
Strawn, 2015 ¹⁴	United States, Mexico, South Africa RCT Outpatient	SAD, SoP Mean CGI: 4.5	SNRI: Duloxetine (N=135)		Mean age: 12.6 (range: 7-17) Male: 65% Caucasian: 83% African American: 6.7% Asian: 0.7% Other:9.6%	10

Author, Year	Study country, study design, type of study, study settings	Type of anxiety/Severi ty (CGI)	Intervention and comparison s (n of patients)	Characteristics of interventions (psychotherapy: components, delivery model)/pharm: drug) intensity, duration (weeks))	Patient characteristics mean age (range), male (%), race/ethnicity, comorbidity, household income, parent education, family dysfunction/stressor, treatment sequence, insurance, history of maltreatment)	Follow up after the end of interve ntion (weeks)
			Control (N=137)	Pill Placebo	Mean age: 12.2 (range: 7-17) Male: 62% Caucasian: 81% African American: 7.3% Asian: 0.7% Other:11%	
Wagner, 2004 ¹⁵	United States, South Africa, Canada and	SoP	SSRI: Paroxetine (N=165)	10-50 mg/day for 16 weeks.	Mean age: 13 Male: 43% Caucasian: 79.4%, other: 21%	16
	Belgium RCT Mental Health Clinic	RCT Mental Health	Control (N=157)	Pill Placebo Matching placebo pill, once per day.	Mean age: 13.3 Male: 56.6% Caucasian: 83.4%, other: 16.6%	
Walkup, 2002 ¹⁶	United States RCT Outpatient	GAD, SAD, SoP	SSRI: Fluvoxamine (N=35)	Up to 250 mg/day for children and 300 mg/day for 32 weeks	Mean age: 10.2 Male: 43% Caucasian: 66%, African American:8%, Hispanic: 20%, other: 6% ADHD: 14%, ODD:6	0
			SSRI: Fluvoxamine + Fluoxetine (N=14)	Fluvoxamine was tapered off during the first 2 weeks with Fluoxetine 10-40 mg/day. for 32 weeks	Mean age: 14.1 Male: 57% Caucasian: 64%, African American:22%, Hispanic: 7%, other: 7% ADHD: 7%, ODD:0% Fluvoxamine non-responder patients	
			Placebo + SSRI: Pill Placebo + Fluvoxamine	Fluvoxamine was increased by 50 mg/week up to 300 mg/day in adolescents and 250 mg/day for children	Mean age: 10.3 Male: 48% Caucasian: 65%, African American:6%, Hispanic: 12%,	

Author, Year	Study country, study design, type of study, study settings	Type of anxiety/Severi ty (CGI)	Intervention and comparison s (n of patients)	Characteristics of interventions (psychotherapy: components, delivery model)/pharm: drug) intensity, duration (weeks))	Patient characteristics mean age (range), male (%), race/ethnicity, comorbidity, household income, parent education, family dysfunction/stressor, treatment sequence, insurance, history of maltreatment)	Follow up after the end of interve ntion (weeks)
			(N=48)		other: 8% ADHD: 8%, ODD:2% Placebo non-responder patients	
Walkup, 2008 ¹⁷⁻²³	United States RCT Outpatient	GAD,SAD, SoP	Child CBT (N=139) SSRI: Sertraline (N=133)	Coping cat Child CBT (parents included <20%) Individual-based., Exposure, relaxation, cognitive problem solving. 60-minute session once a week for 12 weeks. Beginning with 25mg/day Up to 200 mg/day by 8 th week, for 12 weeks.	Mean age: 10.5 Male: 49.2% Caucasian: 76.3%, African American:10.1%, Hispanic: 9.2%, other: 4.5% Low income: 23.7% ADHD: 11.5%, ODD:13.8%, Tic disorder and other internalizing disorders: 41.7% Mean age: 10.8 Male: 51.1% Caucasian: 77.4%, African American: 9%, Hispanic: 11.3%, other: 2.3%	0
			Combination	Coping cat,	Low income: 26.3% ADHD: 12.7%, ODD:8.2%, Tic disorder and other internalizing disorders: 55.6% Mean age: 10.7 Male: 49.6%	
			therapy: CBT+ SSRI: Child CBT+ Sertraline (N=140)	Child CBT (parents included <20%) Individual-based, Exposure, relaxation and cognitive problem solving plus Sertraline. 60-minute session once a week for 12 weeks plus up to 200 mg/day day for 12 weeks.	Caucasian: 82.9%, African American: 7.9%, Hispanic: 5.6%, other: 3.6% Low income: 25.0% ADHD: 11.4%, ODD:10%, Tic disorder and other internalizing disorders: 42.8%	

Author, Year	Study country, study design, type of study, study settings	Type of anxiety/Severi ty (CGI)	Intervention and comparison s (n of patients)	Characteristics of interventions (psychotherapy: components, delivery model)/pharm: drug) intensity, duration (weeks))	Patient characteristics mean age (range), male (%), race/ethnicity, comorbidity, household income, parent education, family dysfunction/stressor, treatment sequence, insurance, history of maltreatment)	Follow up after the end of interve ntion (weeks)
			Control (N=76)	Pill Placebo	Mean age: 10.6 Male: 51.3% Caucasian: 79%, African American: 9%, Hispanic: 9%, other: 3% Low income: 27.6% ADHD: 118%, ODD:9.2%, Tic disorder and other internalizing disorders: 44.7%	

ADHD: attention deficit hyperactivity disorder, CBT: cognitive behavioral therapy, CGI: clinical global impression scale. GAD: generalized anxiety disorder, NR: not reported, OCD: obsessive compulsive disorder, ODD: oppositional defiant disorder, RCT: randomized control trial, SAD: separation anxiety disorder, SoP: social anxiety, SP: specific phobia, SRI: serotonin reuptake inhibitor, SSRI: selective serotonin reuptake inhibitor

eTable 2. Characteristics of the included studies comparing medications vs medications

Author, Year	Study country, study design, type of study, study settings	Type of anxiety/Severi ty (CGI)	Intervention and comparison s (n of patients)	Characteristics of interventions (psychotherapy: components, delivery model)/pharm: drug) intensity, duration (weeks))	Patient characteristics mean age (range), male (%), race/ethnicity, comorbidity, household income, parent education, family dysfunction/stressor, treatment sequence, insurance, history of maltreatment)	Follow up after the end of interve ntion (weeks)
da Costa, 2013 ⁴	Brazil RCT Mental Health Clinic	GAD, SAD, SP Mean CGI= 4.9	TCA: Clomipramine (N=9)	Clomipramine 118.75 mg/ day average dose, 12 weeks	Mean age: 11.2 (range: 7-17) Males: 33% Lower class: 58.7% Upper/Middle class: 14.3%	0
			SSRI: Fluoxetine (N=10)	SRI, SSRI, fluoxetine 35 mg/ day average dose for 12 weeks.	Mean age: 11.6 (range: 7-17) Males: 50% Lower class: 50% Upper/Middle class: 50%	
			Control (N=11)	Pill Placebo	Mean age: 11.4 (range: 7-17) Males: 54% Lower class: 45.4% Upper/Middle class: 45.4%	
Rynn, 2007 ¹³	United States RCT Mental Health Clinic	Anxiety disorder	SNRI: Venlafaxine (N=157) Control (N=163)	37.5 mg/day during the first week. Doses thereafter ranged from 112.5mg – 225mg. Pill Placebo	Age: 6 – 17 Male: 57.5%	0

CGI: clinical global impression scale, GAD: generalized anxiety disorder, NR: not reported, OCD: obsessive compulsive disorder, RCT: randomized controlled trial, SAD: separation anxiety disorder, SNRI: serotonin–norepinephrine reuptake inhibitor, SoP: social anxiety, SP: specific phobia, SRI: serotonin reuptake inhibitor, SSRI: selective serotonin reuptake inhibitor.

eTable 3. Characteristics of the included studies comparing CBT vs medications

Author, Year	Study country, study design, type of study, study settings	Type of anxiety/Severi ty (CGI)	Interventio n and comparison s (n of patients)	Characteristics of interventions (psychotherapy: components, delivery model)/pharm: drug) intensity, duration (weeks))	Patient characteristics mean age (range), male (%), race/ethnicity, comorbidity, household income, parent education, family dysfunction/stressor, treatment sequence, insurance, history of maltreatment)	Follow up after the end of interve ntion (weeks
Beidel, 2007	United States RCT Mental Health Clinic	GAD, SAD, SP, SoP	SSRI: Fluoxetine (N=43) Child CBT (N=59)	10mg per day during week 1 and 2. Increasing dose up to 40mg/day for up to 12 weeks. Social Effectiveness Therapy (SET-C) Child CBT (Parents included <20%) Group and Individual based, Exposure, Relaxation, and Cognitive Problem Solving. 60 min individual session and one 150 min group session twice a week for 12 weeks. Pill Placebo	Mean age:11.56 (Range 7 – 17) Male: 53.23% Caucasian: 74.1% African American: 15.1% Hispanic: 2.1% Asian: 2.8% Other: 3.5%	52
Walkup, 2008 ¹⁷⁻²³	Walkup, 2008 ¹⁷⁻²³ United States RCT Outpatient	GAD,SAD, SoP	Child CBT (N=139)	Coping cat Child CBT (parents included <20%) Individual-based., Exposure, relaxation, cognitive problem solving. 60-minute session once a week for 12 weeks. Beginning with 25mg/day Up to 200	Mean age: 10.5 Male: 49.2% Caucasian: 76.3%, African American:10.1%, Hispanic: 9.2%, other: 4.5% Low income: 23.7% ADHD: 11.5%, ODD:13.8%, Tic disorder and other internalizing disorders: 41.7% Mean age: 10.8	0
			Sertraline (N=133)	mg/day by 8 th week, for 12 weeks.	Male: 51.1% Caucasian: 77.4%, African American: 9%, Hispanic:	

Author, Year	Study country, study design, type of study, study settings	Type of anxiety/Severi ty (CGI)	Interventio n and comparison s (n of patients)	Characteristics of interventions (psychotherapy: components, delivery model)/pharm: drug) intensity, duration (weeks))	Patient characteristics mean age (range), male (%), race/ethnicity, comorbidity, household income, parent education, family dysfunction/stressor, treatment sequence, insurance, history of maltreatment)	Follow up after the end of interve ntion (weeks)
					11.3%, other: 2.3% Low income: 26.3% ADHD: 12.7%, ODD:8.2%, Tic disorder and other internalizing disorders: 55.6%	
			Combination therapy: CBT+ SSRI: Child CBT+ Sertraline (N=140)	Coping cat, Child CBT (parents included <20%) Individual-based, Exposure, relaxation and cognitive problem solving plus Sertraline. 60-minute session once a week for 12 weeks plus up to 200 mg/day day for 12 weeks.	Mean age: 10.7 Male: 49.6% Caucasian: 82.9%, African American: 7.9%, Hispanic: 5.6%, other: 3.6% Low income: 25.0% ADHD: 11.4%, ODD:10%, Tic disorder and other internalizing disorders: 42.8%	
			Control (N=76)	Pill Placebo	Mean age: 10.6 Male: 51.3% Caucasian: 79%, African American: 9%, Hispanic: 9%, other: 3% Low income: 27.6% ADHD: 118%, ODD:9.2%, Tic disorder and other internalizing disorders: 44.7%	

ADHD: attention deficit hyperactivity disorder, CBT: cognitive behavioral therapy, CGI: clinical global impression scale, GAD: generalized anxiety disorder, ICBT: individual cognitive behavioral therapy, ODD: oppositional defiant disorder, RCT: randomized controlled trial, SAD: separation anxiety disorder, SoP: social anxiety, SP: specific phobia, SSRI: selective serotonin reuptake inhibitor.

eTable 4. Characteristics of the included studies comparing CBT vs wait-listing/no treatment

Author, Year	Study country, study design, type of study, study settings	Type of anxiety/Severi ty (CGI)	Interventio n and comparison s (n of patients)	Characteristics of interventions (psychotherapy: components, delivery model)/pharm: drug) intensity, duration (weeks))	Patient characteristics mean age (range), male (%), race/ethnicity, comorbidity, household income, parent education, family dysfunction/stressor, treatment sequence, insurance, history of maltreatment)	Follow up after the end of interve ntion (weeks)
Abbasi, 2016 ²⁵		SAD	Child CBT (N=15)	Modular CBT Child CBT- (parents included < 20%) Individual based Exposure Cognitive problem solving 4-20 sessions, 1 hour sessions, with	Age range : 6-7 years Male: 53%	13
			Other Therapy (N=15)	Other: Child parent relationship training Individual based 10 weekly, 1 hour sessions Waitlisting or no treatment	Age range : 6-7 years Male: 33.3% Age range : 6-7 years	
			(N=16)	waitiisting of no treatment	Male: 48%	
Afshari, 2014 ²⁶	Iran RCT Outpatient Mental Health Clinic	SAD	Child CBT (N=12)	Coping Cat Child CBT- (parents included < 20%) Group based Exposure Relaxation Cognitive problem solving 10, 60 min weekly sessions Delivered by student/trainee Other: Emotion-focused CBT	Mean age: 10.4 (range: 9-13)	12
			Child CBT (N=12)	Other: Emotion-focused CBT Child CBT- (parents included < 20%) Group based Cognitive problem solving 12 one hour weekly sessions	Mean age: 11 (range: 9-13)	

Author, Year	Study country, study design, type of study, study settings	Type of anxiety/Severi ty (CGI)	Interventio n and comparison s (n of patients)	Characteristics of interventions (psychotherapy: components, delivery model)/pharm: drug) intensity, duration (weeks))	Patient characteristics mean age (range), male (%), race/ethnicity, comorbidity, household income, parent education, family dysfunction/stressor, treatment sequence, insurance, history of maltreatment)	Follow up after the end of interve ntion (weeks)
				Delivered by student/trainee		
			Control (N=10)	Waitlisting or no treatment	Mean age: 10.3 (range: 9-13)	_
Arendt, 2015 ²⁷	Denmark RCT Mental Health Clinic	GAD, PD with agoraphobia, PD without agoraphobia, SAD, SoP, SP	Child and parent CBT (N=56)	Cool Kids Group-based Exposure Cognitive problem solving 10 sessions, 2 hour weekly sessions Delivered by psychologist and student	Mean age: 11.82 (SD: 2.49) Male: 45% Low income:(<\$93,109): 21.4% Medium income:(\$93,1009- \$130,353): 71.5% High income:(>\$167,597): 7.1% Less than high school or high school graduate(parent):4.5% Some college(parent): 24.45% College graduate(parent): 71.05% OCD: 7.1% Externalizing disorders: 10.7% Mood disorders: 7.1% Other comorbidities: 5.4%	52
			Control (N=53)	Waitlisting or no treatment	Mean age: 11.73 (SD: 2.47) Male: 42% Low income:(<\$93,109): 37.7% Medium income:(\$93,1009- \$130,353): 52.9%	

Author, Year	Study country, study design, type of study, study settings	Type of anxiety/Severi ty (CGI)	Interventio n and comparison s (n of patients)	Characteristics of interventions (psychotherapy: components, delivery model)/pharm: drug) intensity, duration (weeks))	Patient characteristics mean age (range), male (%), race/ethnicity, comorbidity, household income, parent education, family dysfunction/stressor, treatment sequence, insurance, history of maltreatment)	Follow up after the end of interve ntion (weeks)
					High income:(>\$167,597): 9.4% Less than high school or high school graduate(parent):12.4% Some college(parent): 29.1% College graduate(parent): 58.5% OCD: 7.6% Externalizing disorders: 13.2% Mood disorders: 11.3% Other comorbidities: 7.5%	
Baer, 2005	Canada RCT Mental Health Clinic	SoP	Child CBT (N=6)	Social Effectiveness Therapy (SET-C) Child CBT- (parents included < 20%) Group based Exposure Cognitive problem solving 12 weekly 1.5-hour child sessions plus one parent session Delivered by 2 psychiatrists	Mean age: 14.5 (Range 13 – 18) Male: 50%	NR
			Control (N=6)	Waitlisting or no treatment	Mean age: 16.5 (Range 13 - 18) Male: 66.6%	
Barrett, 1996 ²⁹	Australia RCT Mental Health	GAD, SAD, SoP	Child CBT (N = 28)	Coping Koala Child CBT- (parents included < 20%)	Age range: 7 – 14 years	52

Author, Year	Study country, study design, type of study, study settings	Type of anxiety/Severi ty (CGI)	Interventio n and comparison s (n of patients)	Characteristics of interventions (psychotherapy: components, delivery model)/pharm: drug) intensity, duration (weeks))	Patient characteristics mean age (range), male (%), race/ethnicity, comorbidity, household income, parent education, family dysfunction/stressor, treatment sequence, insurance, history of maltreatment)	Follow up after the end of interve ntion (weeks)
	Clinic		Child and parent CBT (N = 25)	Individual based Exposure, Relaxation and Cognitive problem solving 12 sessions, 60-80 minute weekly; 4 sessions on anxiety management Delivered by doctoral level psychologists. Coping Koala Individual based Exposure ,Relaxation and Cognitive problem solving 12 session, 70 minute weekly sessions (30 minutes for CBTand 40 minutess for family intervention) Delivered by doctoral level psychologists. Waitlisting or no treatment		
Barrett, 1998 ³⁰	Australia RCT Mental Health Clinic	GAD, SAD, SP, SoP.	(N=26) Child CBT (N=23) Child and	Coping Koala Child CBT- (parents included < 20%) Group based Exposure Relaxation Cognitive problem solving 12 sessions, 2 hours weekly sessions Delivered by 4 clinical psychologists. Coping koala	Age range: 7 – 14 years Male: 53.3%	52

Author, Year	Study country, study design, type of study, study settings	Type of anxiety/Severi ty (CGI)	Interventio n and comparison s (n of patients)	Characteristics of interventions (psychotherapy: components, delivery model)/pharm: drug) intensity, duration (weeks))	Patient characteristics mean age (range), male (%), race/ethnicity, comorbidity, household income, parent education, family dysfunction/stressor, treatment sequence, insurance, history of maltreatment)	Follow up after the end of interve ntion (weeks)
			parent together CBT (N=17)	Group-CBT and family management training Group based Exposure Relaxation Cognitive problem solving 12 sessions, 2 hour weekly sessions Delivered by therapists Waitlisting or no treatment		
Bodden, 2008 ^{31,32}	Netherland s RCT Mental Health Clinic	PD (agoraphobia is not specified), SAD, SP, SoP, GAD	(N=20) Child CBT (N=64) Control (N=64)	Generic CBT Individual based, exposure, cognitive strategies delivered by psychotherapists. 60 - 90 min session per week for 13 weeks Waitlisting or no treatment	Age mean (years): 12.4 (range: 8-17) Males: 40.6% Caucasian: 100% ADHD: 8% Depression: 24% OCD: 5% ODD: 1% Conduct problems: 1% PTSD: 6%	13
Chalfant, 2007 ³³	Australia RCT Mental Health Clinic	GAD ,PD (agoraphobia is not specified) SAD, SP , SoP.	Child CBT plus separate parent intervention (N=28)	Cool Kids Adaptation of the program for children with autism Group based Exposure Relaxation Cognitive problem solving 12 sessions, 9 weekly plus 3 booster monthly sessions	Age: 10.8 (Range 8 – 13)	NR

Author, Year	Study country, study design, type of study, study settings	Type of anxiety/Severi ty (CGI)	Interventio n and comparison s (n of patients)	Characteristics of interventions (psychotherapy: components, delivery model)/pharm: drug) intensity, duration (weeks))	Patient characteristics mean age (range), male (%), race/ethnicity, comorbidity, household income, parent education, family dysfunction/stressor, treatment sequence, insurance, history of maltreatment)	Follow up after the end of interve ntion (weeks)
			Control	Delivered by a doctoral level psychologist and master level clinicians. Waitlisting or no treatment		
Chiu, 2013	United States RCT School	GAD, SAD, SoP	(N=19) Child CBT (N=22)	Building confidence Child CBT- (parents included < 20%) Individual based Exposure Cognitive problem solving 10 to 16 60-minute sessions Delivered by student/trainee	Mean age: 8.51 (range: 5-12) Males: 55% Caucasian: 40% African American: 15% Hispanic: 18% Asian: 5% Other: 23% Low income (<\$40,000)=17.5% Medium income (\$40,000-\$70,000)=17.5% High income (>\$90,000): 67.5% ADHD: 15% OCD: 5% ODD: 7.5%	0
			Control (N=18)	Waitlisting or no treatment		
Cobham, 2012 ³⁵	Australia RCT Mental Health Clinic	GAD, PD, PD with agoraphobia, SAD, SoP, SP	Child CBT plus separate parent intervention	Do as I do Individual-based Exposure Cognitive problem solving 6 90-minutes sessions for parent	Mean age: 9.70 (range: 7-14) Males: 50% Caucasian 92% Asian: 8%	26

Author, Year	Study country, study design, type of study, study settings	Type of anxiety/Severi ty (CGI)	Interventio n and comparison s (n of patients)	Characteristics of interventions (psychotherapy: components, delivery model)/pharm: drug) intensity, duration (weeks))	Patient characteristics mean age (range), male (%), race/ethnicity, comorbidity, household income, parent education, family dysfunction/stressor, treatment sequence, insurance, history of maltreatment)	Follow up after the end of interve ntion (weeks)
			(N=23)	and 6 60-minutes for child, weekly Delivered by masters level clinicians	PTSD: 4% ADHD: 7% Dysthymia: 4% Enuresis: 4%	
			Distance Therapy (N=20)	Do as I do "Do as I Do" and "Facing your Fears" bibliotherapy programs Exposure Cognitive problem solving 2 hour parent group, every other week 12 min phone calls for 12 weeks Delivered by parent and therapist	Mean age: 10.20 (range: 7-14) Males: 55% Caucasian 92% Asian: 8% ADHD: 5% PTSD: 5% Dysthymia: 5% Sleep terrors: 5%	
			Control (N=12)	Waitlisting or no treatment	Mean age: 9.83 (range: 7-14) Males: 57% Caucasian 92% Asian: 8% PTSD: 4%	
Dewis, 2001 ³⁶	Australia RCT Mental Health Clinic	SP	Child CBT (N=9)	Generic CBT Live graded exposure Child CBT- (parents included < 20%) Individual based Exposure Three 45-min treatment sessions every 3–4 days Provided by clinical psychologists	Male: 35.7% Caucasian: 100% Mean age: 12.3 (Range 10- 17)	4

Author, Year	Study country, study design, type of study, study settings	Type of anxiety/Severi ty (CGI)	Interventio n and comparison s (n of patients)	Characteristics of interventions (psychotherapy: components, delivery model)/pharm: drug) intensity, duration (weeks))	Patient characteristics mean age (range), male (%), race/ethnicity, comorbidity, household income, parent education, family dysfunction/stressor, treatment sequence, insurance, history of maltreatment)	Follow up after the end of interve ntion (weeks)
			Distance Therapy (N=10)	Other: Computer-aided vicarious Exposure Individual computer based Three 45-min treatment sessions every 3–4 days Waitlisting or no treatment	Male: 35.7% Caucasian: 100% Mean age: 13.8 (Range 10-17) Male: 35.7%	
			(N=9)		Caucasian: 100% Mean age: 13.3 (Range 10 – 17)	
2015 ³⁷ RCT	Mental Health	CT SoP, SP	Child and parent together CBT (N=21)	Other: SHY Group based Exposure Relaxation Cognitive problem solving 4 3-hour sessions over 3 consecutive weekends Delivered by psychologist, student/trainee	Mean age: 9.43 (range: 7-12) Males: 37.5% Caucasian: 97.5% Asian: 2.5% Low income(<74,000): 45% High income(>74,000): 55% ADHD: 5% OCD: 5% ODD: 5%	26
			Control (N=19)	Waitlisting or no treatment	PTSD: 2.5%	
Flannery- Schroeder, 2000 ^{38,39}	United States RCT Outpatient	GAD,SAD, SoP, SP	Child CBT (N=18)	Coping Cat Child CBT- (parents included < 20%) Individual based Exposure Relaxation Cognitive problem solving 18 sessions, 50-60 minute weekly sessions	Male: 33.3% Caucasian: 94.4%, Other: 5.6% ADHD: 11%, Depression: 5.6%	13

Author, Year	Study country, study design, type of study, study settings	Type of anxiety/Severi ty (CGI)	Interventio n and comparison s (n of patients)	Characteristics of interventions (psychotherapy: components, delivery model)/pharm: drug) intensity, duration (weeks))	Patient characteristics mean age (range), male (%), race/ethnicity, comorbidity, household income, parent education, family dysfunction/stressor, treatment sequence, insurance, history of maltreatment)	Follow up after the end of interve ntion (weeks)
			Child CBT (N=13)	Delivered by master students Coping Cat Child CBT- (parents included < 20%) Individual based Exposure Relaxation Cognitive problem solving 18 sessions, 90 minute weekly sessions Delivered by master students	Male: 61.5% Caucasian: 84.6%, Other: 15.4% ADHD: 30.7%, Depression: 15.3%, ODD: 23%	
			Control (N=14)	Waitlisting or no treatment	Male: 42.8% Caucasian: 92.8%, Other: 7.2% ADHD: 21.4%	
Gallagher, 2004 ⁴⁰	United States RCT Mental Health Clinic	GAD, SP, SAD, SoP.	Child CBT (N=12)	Generic CBT Child CBT-(parents included < 20%) Group based Exposure Cognitive problem solving 3 sessions, 3-hour weekly sessions	Age (range 8 – 11)	3
Gallo, 2012 ⁴¹	United States RCT Mental Health Clinic	PD with agoraphobia, PD without agoraphobia	Control (N=11) Child CBT (N=39)	Other: Immediate 8-day intensive treatment Child CBT- (parents included < 20%) Individual based Exposure and Cognitive problem solving	Age (range 8 – 11) Mean age: 15.1 (range 12 – 17) Male: 40% Caucasian: 49% Hispanic: 4%	

Author, Year	Study country, study design, type of study, study settings	Type of anxiety/Severi ty (CGI)	Interventio n and comparison s (n of patients)	Characteristics of interventions (psychotherapy: components, delivery model)/pharm: drug) intensity, duration (weeks))	Patient characteristics mean age (range), male (%), race/ethnicity, comorbidity, household income, parent education, family dysfunction/stressor, treatment sequence, insurance, history of maltreatment)	Follow up after the end of interve ntion (weeks)
			Control	8 days of 2 to 6 hours of treatment (20 hours total) followed by 4 weeks of phone contact Waitlisting or no treatment		
Gil-Bernal, 2009 ⁴²		SoP	Child CBT (N=6) Child CBT plus separate parent intervention (N=5)	IAFS Child CBT- (parents included < 20%) Group based Exposure and Cognitive problem solving Nine 90-minutes sessions during 5 weeks Delivered by therapists IAFS Combined therapy: IAFS + Parent education Group based Exposure Relaxation	Age: Range 7 – 12 Male: 36.36%	36
			Control (N=6)	Cognitive problem solving Nine 90-minutes sessions during 5 weeks Delivered by therapists Waitlisting or no treatment		
Hancock, 2016 ⁴³	Australia RCT Mental Health Clinic	GAD, SAD	ACT (N=68)	Acceptance and commitment therapy (ACT) Group based Relaxation	Mean age: 11.15 (range: 7- 17) Male: 45.5% Caucasian: 87%, Asian: 3%,	13

Author, Year	Study country, study design, type of study, study settings	Type of anxiety/Severi ty (CGI)	Interventio n and comparison s (n of patients)	Characteristics of interventions (psychotherapy: components, delivery model)/pharm: drug) intensity, duration (weeks))	Patient characteristics mean age (range), male (%), race/ethnicity, comorbidity, household income, parent education, family dysfunction/stressor, treatment sequence, insurance, history of maltreatment)	Follow up after the end of interve ntion (weeks)
			Child and parent together CBT (N=63) Control (N=62)	10 sessions, 90-minute weekly sessions Delivered by doctoral level psychologist Cool Kids Group based Exposure Cognitive problem solving 10 sessions, 90-minute weekly sessions Delivered by doctoral level psychologist Waitlisting or no treatment	Other: 10% ADHD: 6%, Depression, 18%, OCD: 7.3% Treatment naïve: 27.9% Mean age: 10.81 (range: 7- 17) Male: 39.6% Caucasian: 94.4%, Other: 5.6% ADHD: 10%, Depression, 13%, OCD: 3% Treatment naïve: 22.2% Mean age: 11.66 (range: 7- 17) Male: 41.9% Caucasian: 84%, Other: 16% Depression: 24%, OCD: 8% Treatment naïve: 70.9	
Hayward, 2000 ⁴⁴	United States RCT Mental Health Clinic	SoP	Child CBT- (parents included < 20%) (N=12) Control (N=3)	Generic CBT Group based Exposure Cognitive problem solving 16 90-minute weekly sessions Delivered by 2 doctoral level psychologist and 2 students/trainee Waitlisting or no treatment	Mean age: 15.8 Low income: n= 29 Medium income: n= 23 High income: n= 11	52

Author, Year	Study country, study design, type of study, study settings	Type of anxiety/Severi ty (CGI)	Interventio n and comparison s (n of patients)	Characteristics of interventions (psychotherapy: components, delivery model)/pharm: drug) intensity, duration (weeks))	Patient characteristics mean age (range), male (%), race/ethnicity, comorbidity, household income, parent education, family dysfunction/stressor, treatment sequence, insurance, history of maltreatment)	Follow up after the end of interve ntion (weeks)
Holmes, 2014 ⁴⁵	Australia RCT Mental Health Clinic	GAD, SAD, SoP, SP	Child CBT plus separate parent intervention (N= 20)	No worries Group based Relaxation Cognitive problem solving 10 weekly 90-min child sessions plus two boosters, and 7 90-minute parent sessions with 2 boosters Delivered by Masters level clinician	Mean age: 9.65 (range: 7-12) Males: 25% Caucasian: 100% Low income (<\$29,875): 0% Medium income (\$30,622-\$59750): 10% High income (>\$60,497): 90% Less than high school or high school graduate (parent): 35% Some college (parent): 25% College graduate (parent): 40% ADHD: 45% Depression: 25% ODD: 30%	13
			Control (N=22)	Waitlisting or no treatment	Mean age: 9.64 (range: 7-12) Males: 40.9% Caucasian: 95.5% African American: 4.5 Low income (<\$29,875): 9.1% Medium income (\$30,622-\$59750): 13.6% High income (>\$60,497): 77.3% Less than high school or	

Author, Year	Study country, study design, type of study, study settings	Type of anxiety/Severi ty (CGI)	Interventio n and comparison s (n of patients)	Characteristics of interventions (psychotherapy: components, delivery model)/pharm: drug) intensity, duration (weeks))	Patient characteristics mean age (range), male (%), race/ethnicity, comorbidity, household income, parent education, family dysfunction/stressor, treatment sequence, insurance, history of maltreatment)	Follow up after the end of interve ntion (weeks)
					high school graduate (parent): 34% Some college (parent): 31.8% College graduate (parent): 31.8% ADHD: 45% Depression: 25% ODD: 30%	
Hirshfeld- Becker, 2010 ⁴⁶ RCT Outpatient	RCT	GAD, PD with agoraphobia, SAD, SoP, SP	Child and parent together CBT (N=34)	Being Brave Individual based Exposure Relaxation Cognitive problem solving Up to 20 weekly sessions Delivered by psychologist, student/ trainee	Mean age: 5.4 (range: 4-7) Males:50% Caucasian: 79% Hispanic:3% Asian: 8.8% Other: 8.8% Less than high school or high school graduate (parent): 6.55% Some college (parent): 15.5% College graduate (parent): 78%	12
			Control (N=30)	Waitlisting or no treatment	Mean age: 6.2 (range: 4-7) Males: 43% Caucasian: 80% Hispanic:3.3% Asian: 6.6% Other: 10% Less than high school or high school graduate	

Author, Year	Study country, study design, type of study, study settings	Type of anxiety/Severi ty (CGI)	Interventio n and comparison s (n of patients)	Characteristics of interventions (psychotherapy: components, delivery model)/pharm: drug) intensity, duration (weeks))	Patient characteristics mean age (range), male (%), race/ethnicity, comorbidity, household income, parent education, family dysfunction/stressor, treatment sequence, insurance, history of maltreatment)	Follow up after the end of interve ntion (weeks)
					(parent): 6.55% Some college (parent): 15.5% College graduate (parent): 78%	
Kendall, 1995 ⁴⁷	United States RCT Mental Health Clinic GAD,SAD, SoP, SP		Child CBT (N=27)	Coping Cat Child CBT- (parents included < 20%) Individual based Exposure Relaxation Cognitive problem solving 17 50-60-minute weekly sessions Delivered by student	Age range: 9-13 years Male: 51.8% Caucasian: 78%, African American: 22%	52
			Control (N=20)	Waitlisting or no treatment	Age range: 9-13 years Male: 60% Caucasian: 80%, African American: 20%	
Kendall, 1997 ⁴⁸	United States RCT Mental Health Clinic	GAD, SAD, SP, SoP	Child CBT (N=60)	Coping Cat Child CBT- (parents included < 20%) Individual based Exposure Relaxation Cognitive problem solving 16 60-minute weekly sessions Delivered by doctoral level psychologists Waitlisting or no treatment	Age range: 9 – 13 years Low income: 32% Medium income 31% High income: 28% Male: 58.3% Caucasian: 86.6% African American: 6.6 Hispanic: 1.6 Asian: 1.6 Age range: 9 – 13 years	52

Author, Year	Study country, study design, type of study, study settings	Type of anxiety/Severi ty (CGI)	Interventio n and comparison s (n of patients)	Characteristics of interventions (psychotherapy: components, delivery model)/pharm: drug) intensity, duration (weeks))	Patient characteristics mean age (range), male (%), race/ethnicity, comorbidity, household income, parent education, family dysfunction/stressor, treatment sequence, insurance, history of maltreatment)	Follow up after the end of interve ntion (weeks)
			(N=34)		Low income: 32% Medium income 31% High income: 28% Male: 67.6% Caucasian: 82.35% African American: 2.9% Hispanic: 2.9% Asians: 5.8 Others: 5.8%	
Lee, 2016 ⁴⁹	United States RCT Mental Health Clinic	GAD,SAD, SoP	Other Therapy (N=37)	Friends Combines CBT only and CBT plus parenting Group based Exposure Relaxation Cognitive problem solving 9 sessions, plus 2 booster sessions; half of group also received 9 concurrent parent sessions Waitlisting or no treatment	Caucasian: 97%	156
Leutgeb, 2011 ⁵⁰	Austria RCT Mental Health Clinic	SP	Child CBT (N=16)	OST Child CBT- (parents included < 20%) Individual based Exposure Relaxation Cognitive problem solving 1 session, up to 4 hours Waitlisting or no treatment	Mean age: 11.44 (range: 8-14) Mean age: 11.54 (range: 8-	0

Author, Year	Study country, study design, type of study, study settings	Type of anxiety/Severi ty (CGI)	Interventio n and comparison s (n of patients)	Characteristics of interventions (psychotherapy: components, delivery model)/pharm: drug) intensity, duration (weeks))	Patient characteristics mean age (range), male (%), race/ethnicity, comorbidity, household income, parent education, family dysfunction/stressor, treatment sequence, insurance, history of maltreatment)	Follow up after the end of interve ntion (weeks)
			(N=14)		14)	
Masia- Warner, 2005 ⁵¹	United States RCT School	GAD, PD with agoraphobia, SoP	Child CBT (N=21)	Skills for Social and Academic Success Child CBT- (parents included < 20%) Group based Exposure Cognitive problem solving School settings for about 3 months. 12 40-minutes weekly session, 2 brief individual meetings (15 minutes), 2 group boosters; 4 weekend social events (90 minutes); 2 Parents groups (45 minutes); 2 teacher groups (30 minutes) Delivered by a doctoral level psychologist and a student/trainee	Mean age: 15 (Range 13 - 17) Male: 19% Caucasian: 76.19% African Americans: 9.5%	NR
			Control (N=21)	Waitlisting or no treatment	Mean age: 14.5 (Range 13-17) Male: 23.8% Caucasian: 61.9% African Americans: 4.7% Hispanics: 4.7% Asians: 4.7% Others: 4.7%	
McConachi e, 2014 ⁵²	United Kingdom RCT Mental Health	GAD, PD with agoraphobia, SAD SoP, SP	Child CBT plus separate parent	Exploring feelings Group based 7 2-hours sessions with separate parent and child groups	Mean age: 11.7 (range: 9- 13) Males: 88% College graduate (parent):	39

Author, Year	Study country, study design, type of study, study settings	Type of anxiety/Severi ty (CGI)	Interventio n and comparison s (n of patients)	Characteristics of interventions (psychotherapy: components, delivery model)/pharm: drug) intensity, duration (weeks))	Patient characteristics mean age (range), male (%), race/ethnicity, comorbidity, household income, parent education, family dysfunction/stressor, treatment sequence, insurance, history of maltreatment)	Follow up after the end of interve ntion (weeks)
	Clinic		intervention (N=17)	Delivered by Psychologist	47% ADHD: 30% Depression: 12% Autism: 100% OCD: 18% ODD:6%	
			Control (N=15)	Waitlisting or no treatment	Mean age: 11.8 (range: 9-13) Males: 87% College graduate (parent): 80% ADHD: 33% Autism: 100% OCD: 7% ODD:7%	
McNally Keehn, 2013 ⁵³	United States RCT Mental Health Clinic	GAD, SAD, SoP, SP	Child CBT (N=12)	Coping Cat Child CBT- (parents included < 20%) Individual based Exposure Relaxation Cognitive problem solving Delivered by psychologist 16 sessions, 60 to 90-minute weekly sessions	Mean age: 11.65 (range: 8-14) Males: 100% Caucasian: 66% Hispanic: 17% Others: 17% Less than high school or high school graduate (parent): 33% College graduate (parent): 67% Depression: 8% Autism: 100% OCD:17%	8

Author, Year	Study country, study design, type of study, study settings	Type of anxiety/Severi ty (CGI)	Interventio n and comparison s (n of patients)	Characteristics of interventions (psychotherapy: components, delivery model)/pharm: drug) intensity, duration (weeks))	Patient characteristics mean age (range), male (%), race/ethnicity, comorbidity, household income, parent education, family dysfunction/stressor, treatment sequence, insurance, history of maltreatment)	Follow up after the end of interve ntion (weeks)
					ADHD: 67% ODD: 33%	
			Control (N=10)	Waitlisting or no treatment	Mean age; 11.02 (range: 8-14) Males: 90% Caucasian: 40% Hispanic: 10% Others: 17% Less than high school or high school graduate (parent): 10% College graduate (parent): 90% Autism: 90% ADHD: 80% ODD: 50%	
Melfsen, 2011 ⁵⁴ Germany RCT Mental Health Clinic	SoP	Child CBT (N=21)	Generic CBT Child CBT- (parents included < 20%) Individual based Exposure Cognitive problem solving 20 50-minute weekly sessions and 4 parent sessions Delivered by student/trainee	Mean age: 10.6 (range 8-14) Males: 62% Caucasian: 100% Sleeping disorder: 9.5% ODD: 4.7% Tic disorder: 4.7%	43	
			Control (N=23)	Waitlisting or no treatment	Mean age: 10.76 (range 8- 14) Males: 43% Caucasian: 100%	

Author, Year	Study country, study design, type of study, study settings	Type of anxiety/Severi ty (CGI)	Interventio n and comparison s (n of patients)	Characteristics of interventions (psychotherapy: components, delivery model)/pharm: drug) intensity, duration (weeks))	Patient characteristics mean age (range), male (%), race/ethnicity, comorbidity, household income, parent education, family dysfunction/stressor, treatment sequence, insurance, history of maltreatment)	Follow up after the end of interve ntion (weeks)
					Affective disorder: 4.3% Sleeping disorder: 4.3% ADHD: 4.3% ODD: 4.3% Elimination disorder: 8.6%	
Mendlowitz , 1999 ⁵⁵			Child CBT (N=23)	Coping Bear Child CBT- (parents included < 20%) Group based Relaxation, Cognitive problem solving 12 1.5-hour weekly sessions Delivered by 3 psychologists, 1 student/trainee, 1 youth worker	Mean age: 9.5 (Range 7-12) Male: 28.4%	NR
			Parent only intervention (N=21)	Generic CBT Group based 12 1.5-hour weekly sessions Delivered by doctoral level psychologist, and student/trainee		
			Child CBT plus separate parent intervention (N=18)	Coping bear Group based Relaxation Cognitive problem solving 12 1.5-hour weekly sessions (one for kids, one for parents) Delivered by doctoral level psychologist, student/trainee, youth worker		
			Control (N=40)	Waitlisting or no treatment		

Author, Year	Study country, study design, type of study, study settings	Type of anxiety/Severi ty (CGI)	Interventio n and comparison s (n of patients)	Characteristics of interventions (psychotherapy: components, delivery model)/pharm: drug) intensity, duration (weeks))	Patient characteristics mean age (range), male (%), race/ethnicity, comorbidity, household income, parent education, family dysfunction/stressor, treatment sequence, insurance, history of maltreatment)	Follow up after the end of interve ntion (weeks)
Menzies, 1993 ⁵⁶	Australia RCT Outpatient	SP	Child CBT (N=13)	In vivo exposure plus vicarious exposure Child CBT- (parents included < 20%) Individual based Delivered by student therapist 3 15-minute weekly session	Mean age: 5.5 (range:3-8) Male: 50.7% Caucasian: 96%, Hispanic:4% Depression: 10% Treatment non responder: 100%	12
			Control (N=13)	Attention Control or Treatment as Usual Only vicarious exposure 3 30-minute weekly session Delivered by student therapist		
			Child CBT (N=13)	In vivo exposure Child CBT- (parents included < 20%) Individual based Exposure 3 30-minute weekly session Delivered by student		
			Control (N=12)	Waitlisting or no treatment Only assessment		
Miller, 1972 ^{57,58}	Miller, 1972 ^{57,58} United States SP RCT Outpatient	SP	Child CBT (N=NR)	Total number of patients: 67 Reciprocal inhibition: Individual- based relaxation exposure Delivered by doctoral psychologist 60 min session 3 times per week for 8 weeks	Mean age: 10.8 (range: 6-14) Male: 55% Caucasian: 95.5%, African American: 4.5% Socioeconomic status:	104
			Other therapy (N=NR)	Individual, Play psychotherapy directed toward inner experiences 60 min session 3 times per week	Lower: 7% Middle:75% High: 8%	

Author, Year	Study country, study design, type of study, study settings	Type of anxiety/Severi ty (CGI)	Interventio n and comparison s (n of patients)	Characteristics of interventions (psychotherapy: components, delivery model)/pharm: drug) intensity, duration (weeks))	Patient characteristics mean age (range), male (%), race/ethnicity, comorbidity, household income, parent education, family dysfunction/stressor, treatment sequence, insurance, history of maltreatment)	Follow up after the end of interve ntion (weeks)
			Control (N=NR)	for 8 weeks Waitlisting or no treatment		
Nauta, 2003 ⁵⁹	Netherlands RCT Mental Health	GAD, PD without agoraphobia, SoP, SAD	Child CBT (N=37)	Coping Cat –Dutch Exposure, Cognitive Problem Solving Individual based Delivered by doctoral level psychologist student/trainee 12, 60min sessions	Age mean (years): 11 Male: 51.3%	12
			Control (N=39)	Waitlisting or no treatment		
Olivares, 2002 ⁶⁰		agoraphobia,	Child CBT (N=14)	SET-C Spanish Child CBT- (parents included < 20%) Exposure 29 treatment sessions over a period of 17 weeks, generally twice weekly	mean age: 15.57 (range: 15-17) Male: 28.5% Depression: 35.7%, OCD: 7%, Substance abuse: 7%, PTSD: 7%, avoidant personality disorder: 100%, selective mutism: 7%	52
			Child CBT (N=15)	Group based Child CBT- (parents included < 20%) Exposure Cognitive problem solving 16 90-minute sessions over 14 weeks	mean age: 16.07 (range: 15-17) Male: 35.7% Depression: 60%, OCD: 6%, Substance abuse: 6%, PTSD: 6%, avoidant personality disorder: 94%, selective mutism: 12%	
		Child CBT (N=15)	IAFS Child CBT- (parents included <	mean age: 15.87 (range: 15-17)		

Author, Year	Study country, study design, type of study, study settings	Type of anxiety/Severi ty (CGI)	Interventio n and comparison s (n of patients)	Characteristics of interventions (psychotherapy: components, delivery model)/pharm: drug) intensity, duration (weeks))	Patient characteristics mean age (range), male (%), race/ethnicity, comorbidity, household income, parent education, family dysfunction/stressor, treatment sequence, insurance, history of maltreatment)	Follow up after the end of interve ntion (weeks)
				20%) Exposure Cognitive problem solving 12 90-minute weekly group sessions, and optional individual sessions	Male: 26.6% Depression: 40%, OCD: 6%, Substance abuse: 6%, PTSD: 6%, avoidant personality disorder: 100%, selective mutism: 6%	
			Control (N=15)	Waitlisting or no treatment	mean age: 15.87 (range: 15-17) Male: 35.7% Depression: 46%, OCD: 6%, Substance abuse: 12%, PTSD: 6%, avoidant personality disorder: 100%, selective mutism: 12%	
Olivares, 2014 ⁶¹	Spain RCT Mental Health Clinic	SoP	Child CBT (N=38)	IAFS Child CBT- (parents included < 20%) Delivered by experienced psychologist Group based Exposure Cognitive problem solving 12 90-minute weekly sessions	Mean age: 15.58 (SD: 0.76) Males: 36.81%	52
			Child CBT (N=37)	IAFS Child CBT- (parents included < 20%) Delivered by inexperienced psychologist Group based Exposure	Mean age: 15.30 (SD: 0.81) Males: 29.74%	

Author, Year	Study country, study design, type of study, study settings	Type of anxiety/Severi ty (CGI)	Interventio n and comparison s (n of patients)	Characteristics of interventions (psychotherapy: components, delivery model)/pharm: drug) intensity, duration (weeks))	Patient characteristics mean age (range), male (%), race/ethnicity, comorbidity, household income, parent education, family dysfunction/stressor, treatment sequence, insurance, history of maltreatment)	Follow up after the end of interve ntion (weeks)
				Cognitive problem solving 12 90-minute weekly sessions		
			Control (N=35)	Waitlisting or no treatment	Mean age: 15.23 (SD: 1.26) Males: 37.1%	
Ollendick, 2009 ⁶²	Ollendick, 2009 ⁶² United States and Sweden RCT Outpatient Mental Health Clinic	SP, SoP, SAD, GAD	Child CBT (N=85)	OST Child CBT- (parents included < 20%) One Session Treatment Individual based Exposure 1 session of 3 hours Delivered by master level clinicians	Caucasian: 90%, African American: 2.5% Hispanic:: 2% Other: 4.5% Age range 7 -16 years Male: 45.8%	36
			Control (N=70)	Attention Control or Treatment as Usual Education Support Treatment 1 session of 3 hours Delivered by master level clinicians	Caucasian: 90%, African American: 2.5% Hispanic:: 2% Other: 4.5% Range 7 – 16 Male: 44.2%	
			Control (N= 41)	Waitlisting or no treatment	Age range 7 -16 years Male: 46.3%	
Ost, 2001 ⁶³	Sweden RCT Mental Health Clinic	GAD,SAD, SoP, SP	Child CBT (N=21)	OST Child CBT- (parents included < 20%) One session treatment - Child alone Individual based Exposure 1 session of 3 hours Delivered by doctoral level Psychologist	mean age: 11.7 (range: 7-17) Male: 33	52
			Child and parent	OST One session exposure - Parent	mean age: 11.7 (range: 7-17)	

Author, Year	Study country, study design, type of study, study settings	Type of anxiety/Severi ty (CGI)	Interventio n and comparison s (n of patients)	Characteristics of interventions (psychotherapy: components, delivery model)/pharm: drug) intensity, duration (weeks))	Patient characteristics mean age (range), male (%), race/ethnicity, comorbidity, household income, parent education, family dysfunction/stressor, treatment sequence, insurance, history of maltreatment)	Follow up after the end of interve ntion (weeks)
			together CBT (N=20)	present Individual based Exposure 1 session of 3 hours Delivered by doctoral level Psychologist	Male: 45%	
			Control (N=19)	Waitlisting or no treatment	mean age: 11.7 (range: 7- 17) Male: 36%	
Ost, 2015 ⁶⁴	Sweden RCT Mental Health Clinic	GAD, PD, SAD, SP	Child CBT (N=16) Child CBT plus separate parent	SET-C Child CBT- (parents included < 20%) Exposure 12 individual weekly sessions plus 12 social skills group weekly session Delivered by Psychologist SET-C Exposure 12 individual weekly sessions plus 12 social skills group weekly	Mean age: 11.6 (range: 8-14) Depression: 15% OCD: 5% ODD: 2% Neurodevelopmental Disorder:9%	52
			intervention (N=16) Control (N=23)	session; plus 8 90-minute parent group sessions Delivered by Psychologist Waitlisting or no treatment		
Rapee, 2000 ⁶⁵	Australia non randomized	NR	Child and parent together	Other: Family CBT Group based Exposure	Mean age: 10.46 (range: 7- 16) Males: 41%	52 (only for

Author, Year	Study country, study design, type of study, study settings	Type of anxiety/Severi ty (CGI)	Interventio n and comparison s (n of patients)	Characteristics of interventions (psychotherapy: components, delivery model)/pharm: drug) intensity, duration (weeks))	Patient characteristics mean age (range), male (%), race/ethnicity, comorbidity, household income, parent education, family dysfunction/stressor, treatment sequence, insurance, history of maltreatment)	Follow up after the end of interve ntion (weeks)
	comparative Outpatient		CBT (N=95)	Cognitive problem solving 9, 90 minute treatment sessions, over 11 weeks Delivered by student/trainee	,	CBT arm)
			Control (N=15)	Waitlisting or no treatment	Mean age: 11.1 (range: 7- 16) Males: 33.3%	
Rapee, 2006 ⁶⁶	Australia RCT Mental Health Clinic	GAD, PD (agoraphobia is not specified), SAD, SP, SoP.	Child and parent together CBT (N=90)	Cool Kids Group based Exposure Cognitive problem solving 9 2-hour sessions over 12 weeks Delivered by student trainee.	Mean age: 9.475 (Range: 6 - 12) Male: 66.6% Low income: n= 26 (<\$30,000)	36
			Distance Therapy (N=90)	Other: Bibliotherapy Indvidual based Exposure Relaxation Cognitive problem solving Treatment duration is 12 weeks at own pace	Mean age: 9.558 (Range: 6 - 12) Male: 64.44% Low income: n= 9 (<\$30,000)	
			Control (N=87)	Waitlisting or no treatment	Mean age: 9.5 (Range: 6 – 12) Male: 48.2% Low income: n= 15(<\$30,000)	
Reaven, 2009 ⁶⁷	United States RCT Outpatient	GAD,SAD, SoP	Child and parent together CBT (N=10)	Generic CBT Exposure Relaxation Cognitive problem solving 12 1.5-hour weekly sessions	Mean age: 11 (range: 8-14) Male: 70% Caucasian: 80%, African American:10%, Hispanic: 10%	0

Author, Year	Study country, study design, type of study, study settings	Type of anxiety/Severi ty (CGI)	Interventio n and comparison s (n of patients)	Characteristics of interventions (psychotherapy: components, delivery model)/pharm: drug) intensity, duration (weeks))	Patient characteristics mean age (range), male (%), race/ethnicity, comorbidity, household income, parent education, family dysfunction/stressor, treatment sequence, insurance, history of maltreatment)	Follow up after the end of interve ntion (weeks)
				(included large group time, separate parent and child group meetings, and parent-child dyads). Delivered by Doctoral level Psychologist	Parent education level: Some college:30%, collage grade: 40% Autism: 100%	
			Control (N=23)	Waitlisting or no treatment	Mean age: 11 (range: 8-14) Male: 83% Caucasian: 83%, African American: 4.5%, Hispanic: 4.5%, Other: 8 Some college: 26%, collage grade: 35% Autism: 100%	
Ritter, 1968 ⁶⁸	United States RCT Outpatient	SP	Child CBT (N=15)	Other: Only contact desensitization Child CBT- (parents included < 20%) Group based Exposure 2 35-minute weekly sessions Delivered by psychiatrist	Age range: 5-11 years	0
			Control (N=15) Control	Attention Control or Treatment as Usual Only vicarious desensitization Group based 2 35-minute weekly sessions Delivered by psychiatrist Waitlisting or no treatment		
Rosa-	Spain	GAD, PD	(N=14) Child CBT	IAFS	Mean age 15 (Range 14 -	52
Alcazar,	RCT	without	(N=20)	Child CBT- (parents included <	17)	52

Author, Year	Study country, study design, type of study, study settings	Type of anxiety/Severi ty (CGI)	Interventio n and comparison s (n of patients)	Characteristics of interventions (psychotherapy: components, delivery model)/pharm: drug) intensity, duration (weeks))	Patient characteristics mean age (range), male (%), race/ethnicity, comorbidity, household income, parent education, family dysfunction/stressor, treatment sequence, insurance, history of maltreatment)	Follow up after the end of interve ntion (weeks)
2009 ⁶⁹	schools	agoraphobia, PD (agoraphobia is not specified) SP		20%) Group based Exposure Cognitive problem solving 12 90-minute weekly sessions Delivered by practicing clinician	Male:25%	
			Control (N=19)	Attention Control or Treatment as Usual Educational Treatment on anxiety and relaxation 12 90-minute weekly sessions	Mean age 14.94 (14- 17) Male: 31.5%	
			Control (N=18)	Attention Control or Treatment as Usual Education as Placebo 12 sessions of health education	Mean age 14.75 (14-17) Male: 16.6%	
			Control (N=20)	Waitlisting or no treatment	Mean age 14.77 Male: 40%	
Rodriguez, 2005 ⁷⁰	Spain RCT high school	GAD, PD without agoraphobia, SP ,SoP Social anxiety disorder	Child CBT (N=17)	IAFS Child CBT- (parents included < 20%) Group based Exposure Cognitive problem solving 12 90-minute weekly sessions Delivered by two experienced psychologists	Mean age: 15 Male: 41.17%	6
			Control (N=17)	Waitlisting or no treatment	Mean age: 15.06 Male: 41.17%	
Sanchez- Garcia,	Spain RCT	SoP	Child CBT (N=NR)	IAFS Child CBT- (parents included <	Total number of patients: 45 Mean age: 12	26

Author, Year	Study country, study design, type of study, study settings	Type of anxiety/Severi ty (CGI)	Interventio n and comparison s (n of patients)	Characteristics of interventions (psychotherapy: components, delivery model)/pharm: drug) intensity, duration (weeks))	Patient characteristics mean age (range), male (%), race/ethnicity, comorbidity, household income, parent education, family dysfunction/stressor, treatment sequence, insurance, history of maltreatment)	Follow up after the end of interve ntion (weeks)
2009 71	Schools		Control (N=NR)	20%) Group based Exposure Cognitive problem solving 12 90-minute weekly sessions Waitlisting or no treatment	Male: 24.4%	
García, RCT	Spain RCT Schools	SAD	Child CBT (N=28)	IAFS Child CBT- (parents included < 20%) Group based Exposure Cognitive problem solving 12 90-minute weekly sessions Delivered by Practicing clinician	Mean age: 11.91 Male: 38% White: 82%	52
			Child CBT (N=29)	IAFS Child CBT- (parents included < 20%) Incomplete (IAFS without Cognitive restructuring) Group based Exposure 12 90-minute weekly sessions		
			Control (N=25)	Waitlisting or no treatment		
Santucci, 2013 ⁷³	United States RCT Mental Health Clinic	SAD	Child CBT (N=15)	Generic CBT Child CBT- (parents included < 20%) Group based	Mean age: 9.43 (range: 7-12) Males: 0% Caucasian: 80%	6

Author, Year	Study country, study design, type of study, study settings	Type of anxiety/Severi ty (CGI)	Interventio n and comparison s (n of patients)	Characteristics of interventions (psychotherapy: components, delivery model)/pharm: drug) intensity, duration (weeks))	Patient characteristics mean age (range), male (%), race/ethnicity, comorbidity, household income, parent education, family dysfunction/stressor, treatment sequence, insurance, history of maltreatment)	Follow up after the end of interve ntion (weeks)
				Exposure Relaxation Cognitive problem solving 7 sessions, 3 to 5 hour daily sessions. Plus 2 additional 60 to 90 minute parent sessions Delivered by psychologist and student/trainee	Asian: 13%	
			Control (N=14)	Waitlisting or no treatment	Mean age: 8.92 (range: 7-12) Males: 0% Caucasian: 93% Asian: 7%	
Schneider, 2011 ⁷⁴	Germany RCT Mental Health Clinic	SAD	Child and parent together CBT (N=21)	Other: Parent coached exposure Individual based Exposure Cognitive problem solving 4 weekly 50-min sessions with the child alone and 50-min parents alone. Then 8 weekly 50-min family sessions, each split into two parts: one with parents and child together, and a second with the parents only Delivered by psychologist	Mean age: 6.29 (range: 5-7)	4
			Control (N=22)	Waitlisting or no treatment	Mean age: 6.18 (range:5-7)	
Shortt, 2001 ⁷⁵	Australia RCT NR	GAD, SAD, SP, SoP.	Child CBT plus separate parent	Friends Group based, Exposure Relaxation Cognitive problem solving	Male: 40.8% Caucasian: 25.3% Asian: 1.4% Mean age: 7.83 (Range 6.5-	52

Author, Year	Study country, study design, type of study, study settings	Type of anxiety/Severi ty (CGI)	Interventio n and comparison s (n of patients)	Characteristics of interventions (psychotherapy: components, delivery model)/pharm: drug) intensity, duration (weeks))	Patient characteristics mean age (range), male (%), race/ethnicity, comorbidity, household income, parent education, family dysfunction/stressor, treatment sequence, insurance, history of maltreatment)	Follow up after the end of interve ntion (weeks)
			intervention (N=54) Control (N=17)	10 weekly sessions and 2 booster sessions; and 10 parent sessions (each of about 40 minutes) Waitlisting or no treatment	Male: 40.8% Caucasian: 25.3% Asian: 1.4% Mean age: 7.88 (Range 6.5-10)	
Silverman, 1999 ⁷⁶	United States RCT Mental Health Clinic	GAD, SoP	Child CBT plus separate parent intervention (N=37)	Generic CBT Group based Exposure Cognitive problem solving Unclear number of sessions, 65 minutes Delivered by doctoral level psychologist and student trainee	Mean age: 10.14 (range: 6-16) Males: 54% Caucasian: 47% Hispanic: 40% Other: 4% Low income (<\$15,000):27% Medium income: (\$15,000-\$30,000):27% High income: (>\$30,000): 34%	52
Spence,	Australia	GAD, SAD, SP,	Control (N=19)	Waitlisting or no treatment Generic CBT	Mean age: 9.63 (range: 6-16) Males: 74% Caucasian: 44% Hispanic: 58% Low income (<\$15,000):5% Medium income: (\$15,000-\$30,000):32% High income: (>\$30,000):63% Mean age: 10.49 (range: 7-	52

Author, Year	Study country, study design, type of study, study settings	Type of anxiety/Severi ty (CGI)	Interventio n and comparison s (n of patients)	Characteristics of interventions (psychotherapy: components, delivery model)/pharm: drug) intensity, duration (weeks))	Patient characteristics mean age (range), male (%), race/ethnicity, comorbidity, household income, parent education, family dysfunction/stressor, treatment sequence, insurance, history of maltreatment)	Follow up after the end of interve ntion (weeks)
2000 77	2000 77 RCT Mental Health Clinic	SoP	plus separate parent intervention (N=17)	CBT with parent Involvement Group based Exposure Relaxation Cognitive problem solving 12 1.5-hour weekly sessions, 2 1.5-hour boosters; parents observe 60 minutes of child group, then have 30 minute sessions Delivered by 2 doctoral level psychologists	14) Males: 59% ODD: 12% ADHD: 6%	
			Child CBT (N=19)	Generic CBT Child CBT- (parents included < 20%) CBT without Parent Involvement Group based Exposure Relaxation Cognitive problem solving 12 1.5-hour weekly sessions, 2 1.5-hour boosters Delivered by 2 doctoral level psychologists.	Mean age: 11 (range: 7-14) Males: 53% ODD: 10% Dysthymia: 5%	
			Control (N=14)	Waitlisting or no treatment	Mean age: 9.93 (range: 7-14) Males: 79% Dysthymia: 7%	

Author, Year	Study country, study design, type of study, study settings	Type of anxiety/Severi ty (CGI)	Interventio n and comparison s (n of patients)	Characteristics of interventions (psychotherapy: components, delivery model)/pharm: drug) intensity, duration (weeks))	Patient characteristics mean age (range), male (%), race/ethnicity, comorbidity, household income, parent education, family dysfunction/stressor, treatment sequence, insurance, history of maltreatment)	Follow up after the end of interve ntion (weeks)
Spence, 2006 ⁷⁸	Spence, 2006 ⁷⁸ Australia GAD, SA SoP Mental Health Clinic	GAD, SAD, SP SoP	Child CBT plus separate parent intervention (N=22)	Generic CBT Group based Exposure Relaxation Cognitive problem solving 10 60-minute weekly child sessions and 6 60-minute weekly parent sessions, plus booster sessions at 1 and 3 months Delivered by 5 doctoral level psychologists.	Mean age: 10.26 (Range 7-14) Male: 59%	12
			Distance Therapy (N=27)	Generic CBT Internet CBT Group based Exposure Relaxation Cognitive problem solving 5 of the 10 child sessions plus the 3-month booster via Internet, with the remaining sessions being conducted in the clinic; 3 of the 6 parents sessions and the 3-month via Internet Delivered through the internet	Mean age: 9.8 (Range 7-14) Male: 59.2%	
			Control (N=23)	Waitlisting or no treatment	Mean age: 9.8 (Range 7-14) Male: 56.5%	
Spence, 2011 ⁷⁹	Australia RCT Mental Health Clinic	GAD, SAD, SoP, SP	Distance Therapy (N=44)	Brave online Technology-based Individual based Exposure	Mean age: 13.98 (range: 12- 18) Males: 41% High income(>\$76,910):	52

Author, Year	Study country, study design, type of study, study settings	Type of anxiety/Severi ty (CGI)	Interventio n and comparison s (n of patients)	Characteristics of interventions (psychotherapy: components, delivery model)/pharm: drug) intensity, duration (weeks))	Patient characteristics mean age (range), male (%), race/ethnicity, comorbidity, household income, parent education, family dysfunction/stressor, treatment sequence, insurance, history of maltreatment)	Follow up after the end of interve ntion (weeks)
			Child CBT plus separate parent intervention (N=44)	Relaxation Cognitive problem solving 10 adolescents weekly sessions and 5 parent sessions (60 minutes each) over 12 weeks; 1 15-minute phone call, email feedback after each session Delivered by psychologist, masters level clinician Individual based Exposure Relaxation Cognitive problem solving 10 adolescents weekly sessions and 5 parent sessions (60 minutes each) over 12 weeks Delivered by psychologist, masters level clinician	47% College graduate (parent): 58% Depression: 2.6% ODD: 1.7% Dysthymic disorder: 9.7%	
			Control (N=27)	Waitlisting or no treatment		
Waters, 2009 ⁸⁰	Australia RCT Outpatient	GAD, SAD, SoP, SP	Child CBT plus separate parent intervention (N=38)	Take action Group based Exposure Relaxation Cognitive problem solving 10 weekly 1-hour child and one hour parents sessions Delivered by psychologist	Mean age: 6.89 (range: 4-8) Males: 37% Caucasian: 97%	52

Author, Year	Study country, study design, type of study, study settings	Type of anxiety/Severi ty (CGI)	Interventio n and comparison s (n of patients)	Characteristics of interventions (psychotherapy: components, delivery model)/pharm: drug) intensity, duration (weeks))	Patient characteristics mean age (range), male (%), race/ethnicity, comorbidity, household income, parent education, family dysfunction/stressor, treatment sequence, insurance, history of maltreatment)	Follow up after the end of interve ntion (weeks)
			Parent only intervention (N=31)	Take action Group based Exposure Relaxation Cognitive problem solving 10 weekly 1-hour child and one hour parents sessions Delivered by psychologist	Mean age: 6.68 (range: 4-8) Males: 58% Caucasian: 97%	
			Control (N=11)	Waitlisting or no treatment	Mean age: 6.79 (range 4-8) Males: 55% Caucasian: 91%	_
Warner, 2011 ⁸¹	United States RCT Outpatient	GAD, SAD, SoP, SP	Child CBT (N=20)	TAPS Child CBT- (parents included < 20%) Individual based Exposure Relaxation Cognitive problem solving 12 individual sessions (45–60 minutes each) with 3 parent meetings (45 minutes each) over 10 weeks Delivered by psychologist	Mean age: 12.4 (range: 8-16) Males: 35% Caucasian: 73.5% African American: 2.5% Hispanic: 15% Other: 10% Income range: \$31,000-\$120,000	13
			Control (N=20)	Waitlisting or no treatment		
Wergeland, 2014 ^{82,83}	Norway RCT	GAD, SAD, SoP	Child CBT (N=91)	Friends Child CBT- (parents included <	Mean age: 11.4 (range: 8- 15)	52

Author, Year	Study country, study design, type of study, study settings	Type of anxiety/Severi ty (CGI)	Interventio n and comparison s (n of patients)	Characteristics of interventions (psychotherapy: components, delivery model)/pharm: drug) intensity, duration (weeks))	Patient characteristics mean age (range), male (%), race/ethnicity, comorbidity, household income, parent education, family dysfunction/stressor, treatment sequence, insurance, history of maltreatment)	Follow up after the end of interve ntion (weeks)
	Outpatient		Child CBT (N=88)	20%) Individual based Exposure Relaxation Cognitive problem solving 10 weekly sessions, lasting 60 min (ICBT), plus 2 parent only sessions Delivered by Psychologist, Masters level Clinician Friends Child CBT- (parents included < 20%) Group based Exposure Relaxation Cognitive problem solving 10 weekly sessions, lasting 90 minutes, plus 2 parents sessions Delivered by Psychologist, Masters level Clinician	Males: 48% Caucasian: 76% Hispanic: 0.5% Asian: 3% ADHD: 5% Depression: 8% ODD: 9% Tic disorder: 7% Mean age: 11.7 (range: 8-15) Males: 45% Caucasian: 76% Hispanic: 0.5% Asian: 3% ADHD: 6% Depression: 16% ODD: 2% Tic disorder: 7%	
			Control (N=38)	Waitlisting or no treatment	Mean age: 11.4 (range: 8-15) Males: 50% Caucasian: 76% Hispanic: 0.5% Asian: 3% ADHD: 3% Depression: 11% ODD: 8% Tic disorder: 5%	

Author, Year	Study country, study design, type of study, study settings	Type of anxiety/Severi ty (CGI)	Interventio n and comparison s (n of patients)	Characteristics of interventions (psychotherapy: components, delivery model)/pharm: drug) intensity, duration (weeks))	Patient characteristics mean age (range), male (%), race/ethnicity, comorbidity, household income, parent education, family dysfunction/stressor, treatment sequence, insurance, history of maltreatment)	Follow up after the end of interve ntion (weeks)
White, 2013 ⁸⁴	United States RCT Mental Health Clinic	GAD, PD with agoraphobia, SAD, SoP, SP	Child CBT plus separate parent intervention (N=15)	Social Skills training Exposure Cognitive problem solving Individual therapy (up to 13 sessions), group therapy (skills practice, 7 sessions), and parent education and coaching (after each individual therapy session) Delivered by student/trainee Waitlisting or no treatment	Mean age: 14 (range: 12-17) Males: 73% Caucasian: 80% Asian: 7% African American: 7% Other: 7% Autism: 100% OCD: 20% Mean age: 15 (range: 12-17) Males: 80% Caucasian: 93% African American: 7%	0
					African American: 7% Autism: 100% OCD: 20% PTSD: 7%	
Wood, 2009 ⁸⁵	United States RCT Outpatient	GAD, SAD, SoP	Child and parent together CBT (N=17)	Building confidence Individual based Exposure Cognitive problem solving 16 session 90 minutes (about 30 minutes with the child and 60 minutes with the parents/family Delivered by Psychologist, Student/trainee	Mean age: 9.2 (Range 7-11) Males: 71% Caucasian: 47% Hispanic: 12% Asian:24% Others: 18% Low income (<\$40,000):22% Medium Income (\$40,000-\$90,000):25% High Income (>\$90,000):45% College Graduate (parent); 71% Autism: 100%	0

Author, Year	Study country, study design, type of study, study settings	Type of anxiety/Severi ty (CGI)	Interventio n and comparison s (n of patients)	Characteristics of interventions (psychotherapy: components, delivery model)/pharm: drug) intensity, duration (weeks))	Patient characteristics mean age (range), male (%), race/ethnicity, comorbidity, household income, parent education, family dysfunction/stressor, treatment sequence, insurance, history of maltreatment)	Follow up after the end of interve ntion (weeks)
					ADHD: 53% OCD: 47% ODD: 12% Dysthymia: 18%	
			Control (N=23)	Waitlisting or no treatment	Mean age: 9.18 (Range 7-11) Males: 65% Caucasian: 48% African American: 4% Hispanic: 13% Low income (<\$40,000):22% Medium Income (\$40,000-\$90,000):25% High Income (>\$90,000):45% Asian:9% Others: 26% College Graduate (parent): 60% Autism: 100% ADHD:65% OCD: 39% ODD: 26% PTSD: 4%	

ACT: acceptance and commitment theory, ADHD: attention deficit hyperactivity disorder, IAFS: intervencion en adolescents con fobia social (treatment for adolescents with social phobia), CBT: cognitive behavioral therapy, CGI: clinical global impression scale, GAD: generalized anxiety disorder, NR: not reported, OCD: obsessive compulsive disorder, ODD: oppositional defiant disorder, OST: one session treatment, PD: panic disorder, PTSD: post-traumatic stress disorder, RCT: randomized controlled trial, SAD: separation anxiety disorder, SET-C: social effectiveness therapy, SHY: the SHY manual for social anxiety, SP: specific phobia. TAPS: treatment of anxiety and physical symptoms

eTable 5. Characteristics of the included studies comparing CBT vs pill placebo

Author, Year	Study country, study design, type of study, study settings	Type of anxiety/Severi ty (CGI)	Interventio n and comparison s (n of patients)	Characteristics of interventions (psychotherapy: components, delivery model)/pharm: drug) intensity, duration (weeks))	Patient characteristics mean age (range), male (%), race/ethnicity, comorbidity, household income, parent education, family dysfunction/stressor, treatment sequence, insurance, history of maltreatment)	Follow up after the end of interve ntion (weeks)
Beidel, 2007	United States RCT Mental Health Clinic	GAD, SAD, SP, SoP	SSRI: Fluoxetine (N=43)	10mg per day during week 1 and 2. Increasing dose up to 40mg/day for up to 12 weeks.	Mean age:11.56 (Range 7 – 17) Male: 53.23% Caucasian: 74.1% African American: 15.1%	52
			Child CBT (N=59)	Social Effectiveness Therapy (SET-C) Child CBT (Parents included <20%) Group and Individual based, Exposure, Relaxation, and Cognitive Problem Solving. 60 min individual session and one 150 min group session twice a week for 12 weeks.	Hispanic: 2.1% Asian: 2.8% Other: 3.5%	
			Control (N=37)	Pill Placebo		
Walkup, 2008 ¹⁷⁻²³	United States RCT Outpatient	GAD,SAD, SoP	Child CBT (N=139)	Coping Cat Child CBT (parents included <20%) Individual-based., Exposure, relaxation, cognitive problem solving. 60-minute session once a week for 12 weeks.	Mean age: 10.5 Male: 49.2% Caucasian: 76.3%, African American:10.1%, Hispanic: 9.2%, other: 4.5% Low income: 23.7% ADHD: 11.5%, ODD:13.8%, Tic disorder and other internalizing disorders: 41.7%	0

Author, Year	Study country, study design, type of study, study settings	Type of anxiety/Severi ty (CGI)	Interventio n and comparison s (n of patients)	Characteristics of interventions (psychotherapy: components, delivery model)/pharm: drug) intensity, duration (weeks))	Patient characteristics mean age (range), male (%), race/ethnicity, comorbidity, household income, parent education, family dysfunction/stressor, treatment sequence, insurance, history of maltreatment)	Follow up after the end of interve ntion (weeks
			SSRI: Sertraline (N=133)	Beginning with 25mg/day Up to 200 mg/day by 8 th week, for 12 weeks.	Mean age: 10.8 Male: 51.1% Caucasian: 77.4%, African American: 9%, Hispanic: 11.3%, other: 2.3% Low income: 26.3% ADHD: 12.7%, ODD:8.2%, Tic disorder and other internalizing disorders: 55.6%	,
			Combination therapy: CBT+ SSRI: Child CBT+ Sertraline (N=140)	Coping Cat, Child CBT (parents included <20%) Individual-based, Exposure, relaxation and cognitive problem solving plus Sertraline. 60-minute session once a week for 12 weeks plus up to 200 mg/day for 12 weeks.	Mean age: 10.7 Male: 49.6% Caucasian: 82.9%, African American: 7.9%, Hispanic: 5.6%, other: 3.6% Low income: 25.0% ADHD: 11.4%, ODD:10%, Tic disorder and other internalizing disorders: 42.8%	
			Control (N=76)	Pill Placebo	Mean age: 10.6 Male: 51.3% Caucasian: 79%, African American: 9%, Hispanic: 9%, other: 3% Low income: 27.6% ADHD: 118%, ODD:9.2%, Tic disorder and other internalizing disorders: 44.7%	

ACT: acceptance and commitment theory, ADHD: attention deficit hyperactivity disorder, IAFS: intervencion en adolescents con fobia social (treatment for adolescents with social phobia), CBT: cognitive behavioral therapy, CGI: clinical global impression scale, GAD: generalized anxiety disorder, NR: not reported, OCD: obsessive compulsive disorder, ODD: oppositional defiant disorder, OST: one session treatment, PD: panic disorder, PTSD: post-traumatic stress disorder, RCT: randomized controlled trial, SAD: separation anxiety disorder, SET-C: social effectiveness therapy, SHY: the SHY manual for social anxiety, SP: specific phobia. TAPS: treatment of anxiety and physical symptoms

eTable 6. Characteristics of the included studies comparing CBT vs attention control/treatment as usual

Author, Year	Study country, study design, type of study, study settings	Type of anxiety/Severi ty (CGI)	Interventio n and comparison s (n of patients)	Characteristics of interventions (psychotherapy: components, delivery model)/pharm: drug) intensity, duration (weeks))	Patient characteristics mean age (range), male (%), race/ethnicity, comorbidity, household income, parent education, family dysfunction/stressor, treatment sequence, insurance, history of maltreatment)	Follow up after the end of interve ntion (weeks)
Ginsburg, 2002 ⁸⁶	United States RCT School	GAD, SP, SoP, PD (agoraphobia)	Child CBT (N=6)	Group-based, Exposure, Relaxation, Cognitive problem solving. 45 min session over 10 weeks delivered by psychiatrists. No parent involvement.	Mean age: 15.6 (Range 14- 17) Male: 16.6% African Americans: 100%	10
			Control (N=6)	Attention Control or Treatment as Usual Group based. 45-50 min session, one session a week, 10 sessions delivered by student trainee.		
Ginsburg, 2012 ⁸⁷	United States RCT School-based Mental Health Clinic	GAD,SAD, SoP, SP	Child CBT (N=17)	Modular CBT Child CBT- (parents included < 20%) Individual based Exposure Relaxation Cognitive problem solving 8 modules over 12 weeks (average 7.29); 20-45min sessions in school; efforts to involve parents in at least 3 sessions Delivered by doctoral psychologist	Mean age: 11.12 Male: 29.4% African American: 82%, other: 18% Low income: 23.5% Family stress: 100%	4
			Control (N=15)	Attention Control or Treatment as Usual	Mean age: 9.33 Male: 46.6% African American: 87%, other: 13% Low income: 40%	

Author, Year	Study country, study design, type of study, study settings	Type of anxiety/Severi ty (CGI)	Interventio n and comparison s (n of patients)	Characteristics of interventions (psychotherapy: components, delivery model)/pharm: drug) intensity, duration (weeks))	Patient characteristics mean age (range), male (%), race/ethnicity, comorbidity, household income, parent education, family dysfunction/stressor, treatment sequence, insurance, history of maltreatment)	Follow up after the end of interve ntion (weeks)
Halldorsdot tir, 2016 ⁸⁸	United States RCT Outpatient	GAD, SoP	Child CBT (N=50)	OST Exposure, Relaxation, Cognitive Problem Solving Individual-based 180 minute one session only	Family stress: 100% Mean age: 9.24 Male: 88% Mean income: 71.450	208
			Control (N=33)	Attention Control or Treatment as Usual Individual-based	Mean age: 8.97 Male: 90% Mean income: \$73,232	
Herbert, 2009 ⁸⁹	Herbert, 2009 ⁸⁹ United States RCT (agoraphobia is not specified), SAD, SP, SoP	(agoraphobia is not specified),	Child CBT (N= 23)	Generic CBT Group based Relaxation, exposure, Cognitive problem solving Delivered by master level clinicians. 120 min session per week for 12 weeks	Mean age: 14.6 (range 12 - 17) Male: 56.5% Caucasian: 52%, African Americans: 39%, Asian: 8.6%	52
		Child CBT (N= 24)	Generic CBT Individual based Relaxation, exposure, cognitive problem solving Delivered by master level clinicians. 60 min session per week for 12 weeks.	Mean age: 14.3 (range 12 - 17) Male: 25% Caucasian: 54.2%, African Americans: 45.8%		
			Control (N=26)	Attention Control or Treatment as Usual Psychoeducational-Supportive Therapy, Group based Delivered by master level clinicians 120 min session per week for 12 weeks	Mean age: 15.1 (range 12-17) Male: 53.8% Caucasian: 34.6%, African American: 50%, Hispanics: 7.69% Asians: 7.69%	

Author, Year	Study country, study design, type of study, study settings	Type of anxiety/Severi ty (CGI)	Interventio n and comparison s (n of patients)	Characteristics of interventions (psychotherapy: components, delivery model)/pharm: drug) intensity, duration (weeks))	Patient characteristics mean age (range), male (%), race/ethnicity, comorbidity, household income, parent education, family dysfunction/stressor, treatment sequence, insurance, history of maltreatment)	Follow up after the end of interve ntion (weeks)
Hudson, 2009 ⁹⁰	Australia RCT Mental Health Clinic	GAD ,SAD, PD, SP, SoP	Child and parent together CBT (N= 60)	Cool kids Group based Exposure, Cognitive Problem Solving. 120 min session per week for 10 weeks.	Mean age; 10.2 (SD 2.4) (Range 7-16) Male: 53.3% Caucasian: 75%, Asian 6.6%, other:3.3% Low income: n= 8 Medium income: n= 21 High income: n= 22	13
			Control (N=52)	Attention Control or Treatment as Usual Group Support and Attention, group based 120 min session per week for 10 weeks	Mean age: 10.2 (SD 2.7) (Range 7-16) Male: 40.3% Caucasian: 65.3%%, Asian: 11.5%, others 5.7% Low income: n=16 Medium income: n=11 High income: n=17	
Ingul, 2014 ⁹¹	Norway RCT Mental Health Clinic	SoP	Child CBT (N=36)	Other CBT Exposure, Cognitive Problem Solving Individual-based Delivered by psychologist and masters level clinician 12, 50 min weekly sessions	Age mean: 14.98 (SD:0.94) Males: 43% ADHD: 14.29% Depression: 9.52% PTSD: 4.76%	52
			Child CBT (N=58)	Cat Project Exposure, Cognitive Problem Solving Group based 10, 90 min sessions	Age mean: 14.30(SD:0.89) Males: 40% ADHD: 5% Depression: 10%	

Author, Year	Study country, study design, type of study, study settings	Type of anxiety/Severi ty (CGI)	Interventio n and comparison s (n of patients)	Characteristics of interventions (psychotherapy: components, delivery model)/pharm: drug) intensity, duration (weeks))	Patient characteristics mean age (range), male (%), race/ethnicity, comorbidity, household income, parent education, family dysfunction/stressor, treatment sequence, insurance, history of maltreatment)	Follow up after the end of interve ntion (weeks)
			Control (N=34)	Attention Control or Treatment as Usual 10, 90 min sessions	Age mean: 14.16 (SD:1.08) Males: 43% ADHD: 6.25% Depression: 6.25% OCD: 6.25% PTSD: 6.25%	
Kendall, 2008 ^{92,93}	dall, United States RCT SoP,SP Mental Health Clinic		Child CBT (N=55)	Coping Cat: Exposure , Relaxation, Cognitive problem solving Individual-based Weekly for 16 weeks, 60 min each session, parents at two	Age mean (years): 10.37 range (7-14) Caucasian: 83% Other:16% Low income (<\$40,000): 20% Medium income (\$40,000-\$90,000):34% High income (>\$90,000):38%	52
			Child and parent together CBT (N=56)	CC derivative Exposure Relaxation Cognitive problem solving Individual-based, family based Weekly for 16 weeks, 60 min each session	Age mean (years): 10.41 range (7-14) Caucasian: 80% Other: 16% Low income (<\$40,000): 14% Medium income (\$40,000-\$90,000):46% High income (>\$90,000):32%	
			Control (N=50)	Attention Control or Treatment as Usual Family education, support, and	Age mean (years): 10.03 range (7-14) Caucasian: 88%	

Author, Year	Study country, study design, type of study, study settings	Type of anxiety/Severi ty (CGI)	Interventio n and comparison s (n of patients)	Characteristics of interventions (psychotherapy: components, delivery model)/pharm: drug) intensity, duration (weeks))	Patient characteristics mean age (range), male (%), race/ethnicity, comorbidity, household income, parent education, family dysfunction/stressor, treatment sequence, insurance, history of maltreatment)	Follow up after the end of interve ntion (weeks)
				attention Weekly for 16 weeks, 60 min each session	Other:12% Low income (<\$40,000): 10% Medium income (\$40,000- \$90,000):50% High income (>\$90,000):30%	
Khanna, 2010 ⁹⁴	hanna, D10 ⁹⁴ United States RCT Mental Health Clinic GAD, PD, SA SoP, SP	GAD, PD, SAD, SoP, SP	Child CBT (N=17)	Coping cat Exposure Relaxation Cognitive problem solving Individual-based Delivered by psychologist, student/ trainee Weekly for 12 weeks, 50 minute sessions	Age mean (years): 10.1 (range: 7-13) Males: 67% Caucasian: 83% African American: 14% Hispanic: 2% ADHD: 16% ODD:4% Tic disorder: 2%	13
			Distance (N=16)	Camp cope a lot Exposure Relaxation Cognitive problem solving Individual based Delivered by psychologist, student/ trainee Weekly for 12 weeks,		
			Control (N=16)	Attention Control or Treatment as Usual Individual-based, Technology-based Delivered by psychologist, student/ trainee Weekly for 12 weeks, 60 minute		

Author, Year	Study country, study design, type of study, study settings	Type of anxiety/Severi ty (CGI)	Interventio n and comparison s (n of patients)	Characteristics of interventions (psychotherapy: components, delivery model)/pharm: drug) intensity, duration (weeks))	Patient characteristics mean age (range), male (%), race/ethnicity, comorbidity, household income, parent education, family dysfunction/stressor, treatment sequence, insurance, history of maltreatment)	Follow up after the end of interve ntion (weeks)
				sessions. 30 minutes of support and 30 minutes of computer.		
Last, 1998 ⁹⁵	United States RCT Mental Health Clinic	SoP	Child and Parent together CBT (N=32)	Generic CBT Exposure Cognitive Problem solving Delivered by therapists and school contact person. 12, 60 min weekly sessions	Age mean (years): 11.67 Male: 59.3% Caucasian: 65.6% Hispanic: 3.1% African American: 3.1%	4
			Control (N=24)	Attention Control or Treatment as Usual 12, 60 min weekly sessions	Age mean (years): 12.4 Male: 37.5% Caucasian: 87.5% African American: 4.1% Hispanic: 8.2%	
Masia- Warner, 2007 ⁹⁶	United States RCT School	GAD, SAD, SoP	Child CBT (N=19)	SASS: Skills for Academic and Social Success, Individual-based, group-based, Exposure Cognitive Problem Solving, 12 group sessions (40 minutes) and 2 individuals delivered by 2 doctoral level psychologists	Age mean (years): 15 (Range 14 -16) Male: 15.7% Caucasian: 73.6%, African: 5.2% African:15.78%, other: 5.2%	6
			Control (N=17)	Attention Control or Treatment as Usual Educational Supportive Group Function (ESGF), Individual-based, group-based, Relaxation Cognitive strategies 12 group sessions and 2 individual delivered by 2 doctoral level	Age mean (years): 15.1 (Range 14-16) Male: 17.64 Caucasian: 70.5%, African: 5.88% Hispanic: 17.6%, other: 5.88%	

Author, Year	Study country, study design, type of study, study settings	Type of anxiety/Severi ty (CGI)	Interventio n and comparison s (n of patients)	Characteristics of interventions (psychotherapy: components, delivery model)/pharm: drug) intensity, duration (weeks))	Patient characteristics mean age (range), male (%), race/ethnicity, comorbidity, household income, parent education, family dysfunction/stressor, treatment sequence, insurance, history of maltreatment)	Follow up after the end of interve ntion (weeks)
Muris, 2002	Netherlands RCT School	GAD, SAD, SoP	Child CBT (N=10)	psychologists. Coping Koala Group based Exposure Relaxation Cognitive problem solving 12 30-minute sessions. 2 sessions per week delivered by student/trainee	Age range (9-12) years Caucasian: 90% Other: 10% Low income: 13 Medium income: 6 High income: 1 Male int1; 30% Male Int2: 40%	13
			Control (N=10)	Attention Control or Treatment as Usual Emotional disclosure treatment program. Group based. 12 30- minute sessions over 6 weeks		
O'Brien, 2007 ⁹⁸	Ireland RCT Mental Health Clinic	Anxiety disorder	Child CBT (N=7)	Friends Child CBT- (parents included < 20%) Group based Exposure Relaxation Cognitive problem solving 10 90-minute weekly sessions, plus three parent session Delivered by 2 master level clinicians	Age mean (years): 13.8 (Range 7 – 15) Male: 28.57%	4
			Control (N=7)	Attention Control or Treatment as Usual	Age mean (years): 12.5 (Range 7 – 15) Male: 57.14%	
Ollendick, 2009 ⁶²	United States and Sweden	SP, SoP, SAD, GAD	Child CBT (N=85)	OST Child CBT- (parents included <	Caucasian: 90%, African American: 2.5%	36

Author, Year	Study country, study design, type of study, study settings	Type of anxiety/Severi ty (CGI)	Interventio n and comparison s (n of patients)	Characteristics of interventions (psychotherapy: components, delivery model)/pharm: drug) intensity, duration (weeks))	Patient characteristics mean age (range), male (%), race/ethnicity, comorbidity, household income, parent education, family dysfunction/stressor, treatment sequence, insurance, history of maltreatment)	Follow up after the end of interve ntion (weeks)
	RCT Outpatient Mental Health Clinic			20%) One Session Treatment Individual based Exposure 1 session of 3 hours Delivered by master level clinicians	Hispanic:: 2% Other: 4.5% Age range 7 -16 years Male: 45.8%	
			Control (N=70)	Attention Control or Treatment as Usual Education Support Treatment 1 session of 3 hours Delivered by master level clinicians	Caucasian: 90%, African American: 2.5% Hispanic:: 2% Other: 4.5% Range 7 – 16 Male: 44.2%	
			Control (N= 41)	Waitlisting or no treatment	Age range 7 -16 years Male: 46.3%	
Pincus, 2010 ⁹⁹	United States RCT Mental Health Clinic	PD	Child CBT (N=13)	Panic control treatment Exposure Relaxation Cognitive problem solving Individual-based Delivered by psychologist 11 sessions over 12 weeks, 50 min	Age mean (years): 15.75 (range: 14-17) Males: 23% Caucasian: 100% Mean income: \$97,500 (SD: \$65,486)	26
			Control (N=13)	Attention Control or Treatment as Usual		
Reigada, 2015 ¹⁰⁰	United States RCT Mental Health Clinic	GAD,PD with agoraphobia, PD without agoraphobia, SAD, SoP	Child CBT plus separate parent intervention (N=11)	TAPS Individual based Exposure Relaxation Cognitive problem solving 15 sessions; 13 1-hour weekly	Age mean (years): 13.65(range: 9-17) Caucasian: 82%, Other: 18% Low income (Less than \$30,000): 10%	13

Author, Year	Study country, study design, type of study, study settings	Type of anxiety/Severi ty (CGI)	Interventio n and comparison s (n of patients)	Characteristics of interventions (psychotherapy: components, delivery model)/pharm: drug) intensity, duration (weeks))	Patient characteristics mean age (range), male (%), race/ethnicity, comorbidity, household income, parent education, family dysfunction/stressor, treatment sequence, insurance, history of maltreatment)	Follow up after the end of interve ntion (weeks
				sessions and 2 boosters; parents received three 1-hr sessions. Delivered by doctoral psychologist	Medium income (\$30,000- \$90,000) : 20% High income (more than \$90,000) : 70% Depression:18%	
			Control (N=11)	Attention Control or Treatment as Usual Offered social and emotional support	Age mean (years): 13.65(range: 9-17) Caucasian: 55%, African American: 9%, Hispanic: 18%, other: 18% Low income (Less than \$30,000): 9% Medium income (\$30,000-\$90,000): 36% High income (more than \$90,000): 55% Depression: 27%	
			Control (N=14)	Waitlisting or no treatment		
Rosa- Alcazar, 2007 ¹⁰¹	Spain RCT Schools	SoP	Child CBT (N=12)	IAFS Group based Exposure Cognitive problem solving Delivered by practicing clinician, 12 weekly sessions for 90 minutes each	Age mean (years) 15 Male:29%	26
			Control (N=13)	Attention Control or Treatment as Usual Educational Treatment, individual treatment-based		

Author, Year	Study country, study design, type of study, study settings	Type of anxiety/Severi ty (CGI)	Interventio n and comparison s (n of patients)	Characteristics of interventions (psychotherapy: components, delivery model)/pharm: drug) intensity, duration (weeks)) 12 weekly sessions for 90 minutes	Patient characteristics mean age (range), male (%), race/ethnicity, comorbidity, household income, parent education, family dysfunction/stressor, treatment sequence, insurance, history of maltreatment)	Follow up after the end of interve ntion (weeks)
				each		
Rosa- Alcazar, 2009 ⁶⁹	Alcazar, 2009 ⁶⁹ RCT without agoraphol PD (agoraphol	without agoraphobia, PD (agoraphobia is not specified)	Child CBT (N=20)	IAFS Child CBT- (parents included < 20%) Group based Exposure Cognitive problem solving 12 90-minute weekly sessions Delivered by practicing clinician	Age mean (years) 15 (Range 14 -17) Male:25%	52
			Control (N=19)	Attention Control or Treatment as Usual Educational Treatment on anxiety and relaxation 12 90-minute weekly sessions	Age mean (years) 14.94 (14-17) Male: 31.5%	
			Control (N=18)	Attention Control or Treatment as Usual Education as Placebo 12 sessions of health education	Age mean (years) 14.75 (14- 17) Male: 16.6%	
			Control (N=20)	Waitlisting or no treatment	Age mean (years) 14.77 Male: 40%	
Southam- Gerow, 2010 ¹⁰²	United States RCT Mental Health Clinic	GAD, PD without agoraphobia, SAD, SoP, SP	Child CBT (N=24)	Coping Cat Child CBT- (parents included < 20%) Individual based Exposure Relaxation Cognitive problem solving 14 sessions, 1 hour sessions over	Total population N = 48 Age mean (years): 10.9 (range: 8-15) Males: 44% Caucasian: 48% African American: 12.5% Hispanic: 27% Other: 10%	0

Author, Year	Study country, study design, type of study, study settings	Type of anxiety/Severi ty (CGI)	Interventio n and comparison s (n of patients)	Characteristics of interventions (psychotherapy: components, delivery model)/pharm: drug) intensity, duration (weeks))	Patient characteristics mean age (range), male (%), race/ethnicity, comorbidity, household income, parent education, family dysfunction/stressor, treatment sequence, insurance, history of maltreatment)	Follow up after the end of interve ntion (weeks)
			Control (N=24)	12 weeks Delivered by psychologist, masters level clinicians, social workers Attention Control or Treatment as Usual	Low income (<30,000): 73% Medium income (30,000- 90,000): 16% High income (>90,000): 10% ADHD: 42% Depression: 8% OCD:4.2% ODD:37.5% PTSD:6.25% Dysthymic disorder: 2%	
Silk, 2016	United States RCT Outpatient	GAD,SAD, SoP	Child CBT (N=90)	Coping Cat Individual-based Exposure, Relaxation, Cognitive problem solving One session per week for 16 week	Age mean (years): 10.94 Male: 45% Caucasian: 91%, African American :2%, Hispanic: 1%, Other: 6% Mean income: 94.155	52
			Control (N=43)	Attention Control or Treatment as Usual Supportive child centered therapy (CCT) One session per week for 16 week	Age mean (years): 10.98 Male: 41% Caucasian: 88%, African American :6%, Hispanic: 2%, Other:4% Mean income: 78.632	
Warner, 2016 ¹⁰⁴	United States RCT Outpatient	GAD, PD, SAD, SP, SoP	Child CBT (N=46)	SASS: Group-based exposure cognitive problem solving (Skills for Academic and Social Success provided by Psychologists) Delivered by doctoral level psychologist 12 in school group sessions (ranged from 50- 90 mints)	Age mean (years): 15.5 Male: 30.4% Caucasian: 74%, African American :4%, Hispanic: 4%, Asian: 12%, Other: 4% Mean income: 94.155	20

Author, Year	Study country, study design, type of study, study settings	Type of anxiety/Severi ty (CGI)	Interventio n and comparison s (n of patients)	Characteristics of interventions (psychotherapy: components, delivery model)/pharm: drug) intensity, duration (weeks))	Patient characteristics mean age (range), male (%), race/ethnicity, comorbidity, household income, parent education, family dysfunction/stressor, treatment sequence, insurance, history of maltreatment)	Follow up after the end of interve ntion (weeks)
			Child CBT (N=47)	SASS: Group-based exposure cognitive problem solving Delivered by doctoral level psychologist 12 in school group sessions (ranged from 50- 90 mints)	Age mean (years): 15.34 Male: 29.7% Caucasian: 75%, African American :8%, Hispanic: 5%, Asian: 6%, Other: 6%	
			Control (N=43)	Attention Control or Treatment as Usual Relaxation, Cognitive problem solving. A nonspecific counseling program, SFL, controlled for the attention and group involvement.	Age mean (years): 15.37 Male: 37% Caucasian: 67%, African American :2%, Hispanic: 14%, Asian: 7%, Other: 9%	
2014 ¹⁰⁵ No Ra co stu	Taiwan Non- Randomized comparative studies Outpatient	GAD, SAD, SoP	Child CBT (N=30)	Coping cat Child CBT- (parents included < 20%) Individual based Exposure Relaxation Cognitive problem solving 17 weekly sessions Delivered by Psychologist	Age mean (years): 9.1 (range: 7-12)\ Males:40%	0
			Control (N=32)	Attention Control or Treatment as Usual	Age mean (years): 9.5 (range: 7-12) Males: 38%	-

ADHD: attention deficit hyperactivity disorder, CC: coping cat, CCC: child centered therapy, IAFS: intervencion en adolescents con fobia social (treatment for adolescents with social phobia), CBT: cognitive behavioral therapy, CGI: clinical global impression scale, GAD: generalized anxiety disorder, NR: not reported, OCD: obsessive compulsive disorder, ODD: oppositional defiant disorder, PD: panic disorder, PTSD: post-traumatic stress disorder, RCT: randomized controlled trial, SAD: separation anxiety disorder, SASS: skills for academic social success, SET-C: social effectiveness therapy, SFL: skills for life, SoP: social anxiety, SP: specific phobia, SSRI: selective serotonin reuptake inhibitor. TAPS: treatment of anxiety and physical symptoms.

eTable 7. Characteristics of studies evaluating combination of CBT with medications vs CBT

Author, Year	Study country, study design, type of study, study settings	Type of anxiety/Severi ty (CGI)	Interventio n and comparison s (n of patients)	Characteristics of interventions (psychotherapy: components, delivery model)/pharm: drug) intensity, duration (weeks))	Patient characteristics Age mean (years) (range), male (%), race/ethnicity, comorbidity, household income, parent education, family dysfunction/stressor, treatment sequence, insurance, history of maltreatment)	Follow up after the end of interve ntion (weeks
Bernstein, 2000 ¹⁰⁶	United States RCT Outpatient	SP	Combination therapy: CBT+ TCA: imipramine+ child CBT (N=31) Combination therapy Placebo Pill plus child CBT (N=31)	Generic CBT CBT protocol for school refusal, but each subject had an anxiety disorder Exposure, Individual-based 8, 45 to 60 min weekly sessions 25 mg bid. Delivered by 2 doctoral level psychologists a master level clinician Generic CBT CBT protocol for school refusal, but each subject had an anxiety disorder Exposure, Individual-based 8, 45 to 60 min weekly sessions level psychologists a master level clinician.	Age mean (years); 13.9 Male: 39.6% Caucasian: 90% African Americans: 7.9% Hispanic: 1.5%	
Klein, 1992 ¹⁰⁷	United States RCT Mental Health Clinic	SAD	TCA+ therapy: Imipramine plus child CBT (N=11) Placebo Pill+ Child CBT (N=10)	Other Medication+ Imipramine Exposure cognitive strategies max of 5 mg/kg/day plus weekly therapy session for 6 weeks Placebo plus exposure cognitive strategies max of 5 mg/kg/day plus weekly therapy session for 6 weeks	Age mean (years): 9.5 (range:6-15) Male: 67% Caucasian: 100%	0
Melvin,	Australia	GAD	Child CBT	Other Therapy	Age mean (years): 14 (Range: 11-	52

Author, Year	Study country, study design, type of study, study settings	Type of anxiety/Severi ty (CGI)	Interventio n and comparison s (n of patients)	Characteristics of interventions (psychotherapy: components, delivery model)/pharm: drug) intensity, duration (weeks))	Patient characteristics Age mean (years) (range) , male (%), race/ethnicity, comorbidity, household income, parent education, family dysfunction/stressor, treatment sequence, insurance, history of maltreatment)	Follow up after the end of interve ntion (weeks)
2016 ¹⁰⁸ RCT Mental Health Clinic	Mental Health	Health SoP	plus separate parent intervention (N=20)	Exposure, Relaxation, Cognitive Problem Solving Individual based Psychologist, masters level clinician and Student/trainee 24, 50-60min sessions, bi weekly and then weekly	16.5) Males: 50% Caucasian: 94% Asian: 6%	
			Child CBT plus separate parent intervention + Pill Placebo (N=21)	Other Therapy + Pill Placebo Exposure, Relaxation, Cognitive Problem Solving Individual based Psychologist, masters level clinician and Student/trainee 24, 50-60min sessions, bi weekly and then weekly	Age mean (years): 13.4 (Range:11-16.5) Males: 48% Caucasian: 94% Asian: 6%	
			Child CBT plus separate parent intervention plus SSRI: Fluoxetine (N=21)	Other Therapy + SSRI: Fluoxetine Exposure, Relaxation, Cognitive Problem Solving Individual based Psychologist, masters level clinician and Student/trainee 24, 50-60min sessions, bi weekly and then weekly	Age mean (years): 13.3 (Range:11-16.5) Males: 66% Caucasian: 94% Asian: 6%	
Walkup, 2008 ¹⁷⁻²³	United States RCT Outpatient	GAD,SAD, SoP	Child CBT (N=139)	Coping Cat Child CBT (parents included <20%) Individual-based., Exposure, relaxation, cognitive problem solving. 60-minute session once a week	Age mean (years): 10.5 Male: 49.2% Caucasian: 76.3%, African American:10.1%, Hispanic: 9.2%, other: 4.5% Low income: 23.7% ADHD: 11.5%, ODD:13.8%, Tic	0

Author, Year	Study country, study design, type of study, study settings	Type of anxiety/Severi ty (CGI)	Interventio n and comparison s (n of patients)	Characteristics of interventions (psychotherapy: components, delivery model)/pharm: drug) intensity, duration (weeks))	Patient characteristics Age mean (years) (range), male (%), race/ethnicity, comorbidity, household income, parent education, family dysfunction/stressor, treatment sequence, insurance, history of maltreatment)	Follow up after the end of interve ntion (weeks
				for 12 weeks.	disorder and other internalizing disorders: 41.7%	
			SSRI: Sertraline (N=133)	Beginning with 25mg/day Up to 200 mg/day by 8 th week, for 12 weeks.	Age mean (years): 10.8 Male: 51.1% Caucasian: 77.4%, African American: 9%, Hispanic: 11.3%, other: 2.3% Low income: 26.3% ADHD: 12.7%, ODD:8.2%, Tic disorder and other internalizing disorders: 55.6%	
			Combination therapy: CBT+ SSRI: Child CBT+ Sertraline (N=140)	Coping Cat, Child CBT (parents included <20%) Individual-based, Exposure, relaxation and cognitive problem solving plus Sertraline. 60-minute session once a week for 12 weeks plus up to 200 mg/day for 12 weeks.	Age mean (years): 10.7 Male: 49.6% Caucasian: 82.9%, African American: 7.9%, Hispanic: 5.6%, other: 3.6% Low income: 25.0% ADHD: 11.4%, ODD:10%, Tic disorder and other internalizing disorders: 42.8%	
			Control (N=76)	Pill Placebo	Age mean (years): 10.6 Male: 51.3% Caucasian: 79%, African American: 9%, Hispanic: 9%, other: 3% Low income: 27.6% ADHD: 118%, ODD:9.2%, Tic disorder and other internalizing disorders: 44.7% generalized anxiety disorder, NR: not reported	

ADHD: attention deficit hyperactivity disorder, CBT: cognitive behavioral therapy, CGI: clinical global impression scale, GAD: generalized anxiety disorder, NR: not reported, ODD: oppositional defiant disorder, RCT: randomized controlled trial, SAD: separation anxiety disorder, SoP: social anxiety, SP: specific phobia, SSRI: selective serotonin reuptake inhibitions.

eTable 8. Characteristics of single-cohort observational studies with adverse events

Author, Year	Study country, study design, type of study, study settings	Type of anxiety/Severi ty (CGI)	Intervention and comparison s (n of patients)	Characteristics of interventions (psychotherapy: components, delivery model)/pharm: drug) intensity, duration (weeks))	Patient characteristics Age mean (years) (range), male (%), race/ethnicity, comorbidity, household income, parent education, family dysfunction/stressor, treatment sequence, insurance, history of maltreatment)	Follow up after the end of interve ntion (weeks)
Biederman, 1987 ¹⁰⁹	United States Case series/case report Outpatient	GAD, PD with agoraphobia, PD without agoraphobia, SAD, SoP	BCD: Clonazepam (N=3)	1 mg/day	Age mean (years): 10 (range: 8-11) Males: 66.6% Caucasian: 100%	21.5- 156
Birmaher, 1994 ¹¹⁰	United States Case series Outpatient	SAD, SoP	SSRI: Fluoxetine (N=21)	Mean dose of 25.7 mg/day for up to 43 weeks	Age Range: (11- 17) years Male: 55% CGI>=6: 91%	0
Chavira, 2002 ¹¹¹	United States Case series/case report Outpatient	SoP, SP	SSRI: Citalopram (N=12)	100-40 mg/day for 12 weeks	Age mean (years): 13.42 (range: 8-17) Males: 33.3% Caucasian: 6% African American: 8% Hispanic: 16.6% Others:25% Mean CGI-S=4.82	52
Chutko, 2011 ¹¹²	Kazakhstan Case series Outpatient	GAD	NMDA receptor antagonist Mebicar (N=32)	1000 mg/day for 4 weeks	Age range: 7-14 years	0
Compton, 2001 ¹¹³	United States RCT Outpatient	SoP	SSRI: Sertraline (N=14)	Maximum of 200 mg/day for 8 weeks	Age Range: (10-17) years Males: 57%	0
dAmato, 1962 ¹¹⁴	United States Case series/case report	SP	BZD: Chlordiazepo xide (N=9)	10-30mg/day for 1-4 weeks	Age range: 8-11 years Males: 44%	0

Author, Year	Study country, study design, type of study, study settings	Type of anxiety/Severi ty (CGI)	Intervention and comparison s (n of patients)	Characteristics of interventions (psychotherapy: components, delivery model)/pharm: drug) intensity, duration (weeks))	Patient characteristics Age mean (years) (range), male (%), race/ethnicity, comorbidity, household income, parent education, family dysfunction/stressor, treatment sequence, insurance, history of maltreatment)	Follow up after the end of interve ntion (weeks
	Outpatient					
Dummit, 1996 ¹¹⁵	United States Case series/case report Outpatient	GAD, SAD, SoP, SP	SSRI: Fluoxetine (N=21)	20-60 mg/day for 9 weeks	Age mean (years): 8.2 (range: 8-14) Males: 24% Caucasian: 90% Asian: 9.5% ODD: 5% Learning disabilities: 14% Enuresis: 5% Trichotillomania: 5%	0
Fairbanks, 1997 ¹¹⁶	United States Case series/case report Outpatient	GAD, PD, PD with agoraphobia, SAD, SoP	SSRI: Fluoxetine (N=18)	Oral, 20- 40mg/day (children) or 20- 80mg/day (adolescents) for 9 weeks.	Age mean (years): 11.9 (range: 9-17) Caucasian: 55% African American: 5% Hispanic: 5% Other: 5% Body Dysmorphic Disorder: 5%	0
Isolan, 2007 ¹¹⁷	Brazil Case series Mental Health Clinic	GAD, SAD, SP, SoP.	SSRI: Escitalopram (N= 20)	10-20 mg/day for 12 weeks.	Age mean (years): 15 (Range 10 -17) Male: 30%	NR
Karabekirogl u, 2011 ¹¹⁸	Turkey Case series Outpatient	GAD,SAD, SoP, SP	SSRI: Fluoxetine (N=40)	12 weeks of treatment.	Age mean (years): 10.08 (range: 7-17) Male: 57% ADHD: 7.5%, OCD: 2.5%, selective mutism: 2.5%	0
Lepola, 1996 ¹¹⁹	Finland Case series Outpatient	PD with agoraphobia	SSRI: Citalopram (N=3)	20mg/day for 34-64 weeks	Age range: 9-16 years Males: 66.6%	0

Author, Year	Study country, study design, type of study, study settings	Type of anxiety/Severi ty (CGI)	Intervention and comparison s (n of patients)	Characteristics of interventions (psychotherapy: components, delivery model)/pharm: drug) intensity, duration (weeks))	Patient characteristics Age mean (years) (range), male (%), race/ethnicity, comorbidity, household income, parent education, family dysfunction/stressor, treatment sequence, insurance, history of maltreatment)	Follow up after the end of interve ntion (weeks)	
Mancini, 1999 ¹²⁰	Canada Case series/ case report Outpatient	SoP	SSRI: Paroxetine (N=5)	40 - 80 mg/day for 5-24 weeks	Age Range: 7-18 years Males: 20% OCD: 40% Dysthymia: 40%	NR	
			SARI: Nefazodone (N=1)	350 mg/day for 20 weeks	Age: 15 Males: 0%		
				SSRI: Sertraline (N=1)	175 mg/day,	Age: 17 Males: 0% Depression: 100% Dysthymia: 100%	
Masi, 2001 ¹²¹	Italy Case series Outpatient	GAD, PD with agoraphobia, PD without agoraphobia, SAD, SoP, SP	SSRI: paroxetine (N=18)	Average 23.9 mg/day Daily for 2-24 weeks	Age mean (years): 12.3 (range: 7-16) Males: 66.6% Depression: 22% OCD: 22% Tic Disorder: 11%	0	
Mrakotsky, 2008 ¹²²	United States Open-label pilot Outpatient	SoP	Tetracyclic antidepressa nt: Mirtazapine (N=18)	15-45 mg/day for 8 weeks	Age mean (years): 12.06 (range: 8-17) Males: 50% ODD: 5% Depression: 10%	NR	
Renaud, 1999 ¹²³	United States Case series Outpatient	GAD, PD, SAD, SoP, SP	SSRI (N=12)	9 received fluoxetine (34.4 mg/day) 2 received paroxetine (20 mg/day) 1 received of sertraline (125 mg/day)	Age mean (years): 12 (range: 7-17) Males: 42% Depression: 66.6% Substance abuse: 8% OCD: 8%	0	
Simeon, 1987 ¹²⁴	Canada Cross over	GAD	BZD: Alprazolam	0.5 mg to 1.5 mg/day	Age mean (years):11.5 (Range: 8-14)	4	

Author, Year	Study country, study design, type of study, study settings	Type of anxiety/Severi ty (CGI)	Intervention and comparison s (n of patients)	Characteristics of interventions (psychotherapy: components, delivery model)/pharm: drug) intensity, duration (weeks))	Patient characteristics Age mean (years) (range), male (%), race/ethnicity, comorbidity, household income, parent education, family dysfunction/stressor, treatment sequence, insurance, history of maltreatment)	Follow up after the end of interve ntion (weeks)
	study Outpatient		(N=12)		Males: 90% Caucasian: 100%	
Simeon, 1994 ¹²⁵	Canada Case series Outpatient	GAD, SAD	Buspirone (N=15)	NR	Age mean (years): 10 (range: (6-14) Males: 66.6% ADHD: 27% Avoidant disorder: 7%	0
Zwier, 1993 ¹²⁶	United States Case series/case report Inpatient	SoP	Buspirone (N=1)	20 mg/day for 52 weeks	Age: 16 Males: 100% Caucasian 100%	0

ADHD: attention deficit hyperactivity disorder, CGI: clinical global impression scale, GAD: generalized anxiety disorder, NMDA receptor: N-methyl-D-aspartate receptor, NR: not reported, OCD: obsessive compulsive disorder, ODD: oppositional defiant disorder, PD: panic disorder, SAD: separation anxiety disorder, SARI: serotonin antagonist reuptake inhibitor, SNRI: serotonin-norepinephrine reuptake inhibitor, SoP: social anxiety, SP: specific phobia, SRI: serotonin reuptake inhibitor, SSRI: selective serotonin reuptake inhibitor

eTable 9. Pooled effect size and quality of evidence for primary anxiety symptoms (measured by clinician, child, and parent)

Comparison	Outcome	Conclusion	Study design and sample size1	Factors that affect the quality of evidence2	Overall quality of evidence
Medication class	ses versus pill plac	ebo			
Benzodiazepine vs. Pill Placebo	Primary Anxiety, Clinician report	SMD: 0.30; 95% CI: -0.72 to 1.32; I ² =N/A	1 RCT (15 Patients) ⁷	Severe imprecision (small sample size and wide Cls)	Low
SNRI vs. Pill Placebo	Primary Anxiety, Child report	SMD: -2.14; 95% CI: -9.75 to 5.48; I ² = 99.4%	3 RCTs (622 Patients) ^{5,8,13}	Severe imprecision (very wide Cls) and inconsistency	Insufficient
	Primary Anxiety, Parent report	SMD: -0.32; 95% CI: -0.63 to 0.00; I ² =N/A	1 RCT (153 Patients) ¹³	Severe imprecision (small sample size and wide CIs)	Low
	Primary Anxiety, Clinician report	SMD: -0.45; 95% CI: -0.81 to - 0.10; I ² =0.0%	3 RCTs (601 Patients) ^{5,13,14}	None	High
SSRI vs. Pill Placebo	Primary Anxiety, Child report	SMD: -0.42; 95% CI: -0.96 to 0.12; I ² =27.5%	4 RCTs (197 Patients) ^{3,4,12,15,24}	Severe imprecision (small sample size and wide CIs)	Low
	Primary Anxiety, Parent report	SMD: -0.61; 95% CI: -1.03 to - 0.20; I ² =55.1%	2 RCTs (96 Patients) ^{3,12}	Imprecision (small sample size)	Moderate
	Primary Anxiety, Clinician report	SMD: -0.65; 95% CI: -1.10 to - 0.21; I ² =73.4%	7 RCTs (675 Patients) ^{1,3,4,9,12,15,17,18,20-24,127}	Inconsistency	Moderate
	Remission	RR: 2.04; 95% CI: 1.37 to 3.04; I ² =N/A	2 RCTs (95 Patients) ^{3,4}	Imprecision small sample size)	Moderate
	Response	RR: 1.96; 95% CI: 1.60 to 2.40; I ² =0.0%	2 RCTs (396 Patients) ^{3,15}	Imprecision (small sample size)	Moderate
TCA vs. Pill Placebo	Primary Anxiety, Child report	SMD: 0.36; 95% CI: -0.27 to 0.99; I ² =45.6%	2 RCTs (41 Patients) ^{4,107}	Severe imprecision (small sample size and	Low

Comparison	Outcome	Conclusion	Study design and sample size1	Factors that affect the quality of evidence2	Overall quality of evidence
				wide CIs).	
	Primary Anxiety, Parent report	SMD: 0.46; 95% CI: -0.41 to 1.33; I ² =N/A	1 RCT (21 Patients) ¹⁰⁷	Methodological limitations, severe imprecision (small sample size and wide CI)	Insufficient
	Remission	RR: 1.83; 95% CI: 0.74 to 4.55; I ² =N/A	1 RCT (20 Patients) ⁴	Severe imprecision (small sample size and wide CIs)	Low
	Response	RR: 1.72; 95% CI: 1.01 to 2.91; I ² =N/A	1 RCT (35 Patients) ⁶	Severe imprecision (small sample size and wide CIs)	Low
Medications vers					
Atomoxetine (class: SNRI) vs. Pill Placebo	Primary Anxiety, Child report	SMD: -0.29; 95% CI: -0.51 to - 0.08; I ² =0.0%	2 RCTs (331 Patients) ^{5,13}	Imprecision (small sample size)	Moderate
	Primary Anxiety, Clinician report	SMD: -0.56; 95% CI: -0.78 to - 0.34; I ² =0.0%	2 RCTs (331 Patients) ^{5,13}	Imprecision (small sample size)	Moderate
	Primary Anxiety, Parent report	SMD: -0.23; 95% CI: -0.55 to 0.08; I ² = N/A	1 RCT (155 Patients) ¹³	Severe imprecision (small sample size and wide CIs)	Low
Clomipramine (class: TCA) vs. Pill Placebo	Primary Anxiety, Child report	SMD: -0.07; 95% CI: -0.95 to 0.81; I ² =N/A	1 RCT (19 Patients) ⁴	Severe imprecision (small sample size and wide CIs)	Low
Duloxetine (class: SNRI) vs. Pill Placebo	Primary Anxiety, Clinician report	SMD: -0.43; 95% CI: -0.67 to -0.19; I ² =N/A	1 RCT (272 Patients) ¹⁴	Imprecision (small sample size)	Moderate
Fluoxetine (class: SSRI) vs. Pill Placebo	Primary Anxiety, Child report	SMD:-0.38; 95% CI: -1.26 to 0.50; I ² =43.3%	2 RCTs (154 Patients) ^{3,4,24}	Severe imprecision (wide Cls and small sample size)	Low
	Primary Anxiety,	SMD:-0.46; 95%	1 RCT (74 Patients) ³	Severe	Low

Comparison	Outcome	Conclusion	Study design and sample size1	Factors that affect the quality of evidence2	Overall quality of evidence
	Parent report	CI: -0.92 to 0.01; I ² =N/A		imprecision (wide Cls and small sample size)	
	Primary Anxiety, Clinician report	SMD:-0.40; 95% CI: -0.72 to - 0.01; I ² =N/A	2 RCTs (154 Patients) ^{3,24}	Severe imprecision (wide Cls and small sample size)	Low
	Remission	RR: 2.04; 95% CI: 1.32 to 3.04; I ² =N/A	2 RCTs (95 Patients) ^{3,4}	Imprecision (small sample size)	Moderate
	Response	RR: 1.70; 95% CI: 1.01 to 2.82; I ² =0.0%	1 RCT (74 Patients) ³	Severe imprecision (wide Cls and small sample size)	Low
Fluvoxamine (class: SSRI) vs. Pill Placebo	Primary Anxiety, Clinician report	SMD: -0.97; 95% CI: -1.31 to - 0.63; I ² =69.1%	2 RCTs (153 Patients) ^{1,9}	Imprecision (small sample size) and inconsistency	Low
Imipramine (class: TCA) vs. Pill Placebo	Primary Anxiety, Child report	SMD: 0.80; 95% CI: -0.10 to 1.70; I ² =N/A	1 RCT (21 Patients) ¹⁰⁷	Methodological limitations, severe imprecision (small sample size and wide CI)	Insufficient
	Primary Anxiety, Parent report	SMD: 0.46; 95% CI: -0.41 to 1.33; I ² =N/A	1 RCT (21 Patients) ¹⁰⁷	Methodological limitations, severe imprecision (small sample size and wide CI)	Insufficient
Paroxetine (class: SSRI) vs. Pill Placebo	Primary Anxiety, Clinician report	SMD: -0.71; 95% CI: -1.06 to - 0.37; I ² =N/A	1 RCT (137 Patients) ¹⁵	Imprecision (small sample size)	Moderate
	Response	RR: 2.02; 95% CI:1.62 to 2.51; I ² =N/A	1 RCT (322 Patients) ¹⁵	Imprecision (small sample size)	Moderate
Sertraline (class: SSRI) vs. Pill Placebo	Primary Anxiety, Child report	SMD: -0.75; 95% CI: -1.62 to 0.12; I ² =N/A	1 RCT (22 patients) ¹²	Severe imprecision (wide CIs and small sample size)	Low

Comparison	Outcome	Conclusion	Study design and sample size1	Factors that affect the quality of evidence2	Overall quality of evidence
	Primary Anxiety, Parent report	SMD: -1.24; 95% CI: -2.16 to - 0.32; I ² =N/A	1 RCT (22 Patients) ¹²	Severe imprecision (wide Cls and small sample size)	Low
	Primary Anxiety, Clinician report	SMD: -0.71; 95% CI: -0.99 to - 0.42; I ² =89.9%	2 RCTs (231 Patients) ^{12,17,18,20-23,127}	Imprecision (small sample size), inconsistency	Low
Venlafaxine (class: SNRI) vs. Pill Placebo	Primary Anxiety, Child report	SMD: -1.96; 95% CI: -2.23 to -1.64; I ² =99.6%	2 RCTs (443 Patients) ^{8,13}	Inconsistency	Moderate
	Primary Anxiety, Parent report	SMD: -0.32; 95% CI: -0.63 to 0.00; I ² =N/A	1 RCT (153 Patients) ¹³	Severe imprecision (wide CIs and small sample size)	Low
	Primary Anxiety, Clinician report	SMD: -0.42; 95% CI: -0.74 to - 0.10; I ² =N/A	1 RCT (153 Patients) ¹³	Imprecision (small sample size)	Moderate
Clonazepam (class: Benzodiazepine) vs. Pill Placebo	Primary Anxiety, Clinician report	SMD: 0.30; 95% CI: -0.72 to 1.32; I ² =N/A	1 RCT (15 Patients) ⁷	Severe imprecision (wide Cls and small sample size)	Low
Venlafaxine (class: SNRI) vs. Attention Control	Primary Anxiety, Child report	SMD: -0.40; 95% CI: -0.72 to - 0.09; I ² =N/A	1 RCT (158 Patients) ¹³	Imprecision (small sample size)	Moderate
or Treatment As Usual	Primary Anxiety, Parent report	SMD: -0.42; 95% CI: -0.73 to - 0.10; I ² =N/A	1 RCT (158 Patients) ¹³	Imprecision (small sample size)	Moderate
	Primary Anxiety, Clinician report	SMD: -0.09; 95% CI: -0.40 to 0.22; I ² =N/A	1 RCT (158 Patients) ¹³	Severe imprecision (wide CIs and small sample size)	Low
Atomoxetine (class: SNRI) vs. Attention Control or Treatment As	Primary Anxiety, Child report	SMD: -0.26; 95% CI: -0.57 to 0.05; I ² =N/A	1 RCT (154 Patients) ¹³	Severe imprecision (wide CIs and small sample size)	Low
Usual	Primary Anxiety, Parent report	SMD: -0.34; 95% Cl: -0.65 to -	1 RCT (154 Patients) ¹³	Severe imprecision (wide	Low

Comparison	Outcome	Conclusion	Study design and sample size1	Factors that affect the quality of evidence2	Overall quality of evidence
		0.03; I ² =N/A		Cls and small sample size)	
	Primary Anxiety, Clinician report	SMD: -0.33; 95% CI: -0.65 to - 0.02; I ² =N/A	1 RCT (154 Patients) ¹³	Severe imprecision (wide Cls and small sample size)	Low
Medications vers	sus medications			,	•
Fluoxetine (class: SSRI) vs. Clomipramine	Primary Anxiety, Child report	SMD: -1.01; 95% CI: -2.02 to -0.09; I ² =N/A	1 RCT (19 Patients) ⁴	Severe imprecision (wide CIs and small sample size)	Low
(class: TCA)	Remission	RR: 1.20; 95% CI: 0.69 to 2.09; I ² =N/A	1 RCT (19 Patients) ⁴	Severe imprecision (wide CIs and small sample size)	Low
Venlafaxine (class: SNRI) vs. Atomoxetine	Primary Anxiety, Child report	SMD: -0.12; 95% CI: -0.43 to 0.20; I ² =N/A	1 RCT (154 Patients) ¹³	Severe imprecision (wide CIs and small sample size)	Low
(class: SNRI)	Primary Anxiety, Parent report	SMD: -0.08; 95% CI: -0.39 to 0.24; I ² =N/A	1 RCT (154 Patients) ¹³	Severe imprecision (wide CIs and small sample size)	Low
	Primary Anxiety, Clinician report	SMD: 0.25; 95% CI: -0.07 to 0.57 I ² =N/A	1 RCT (154 Patients) ¹³	Severe imprecision (wide CIs and small sample size)	Low
Medications vers	sus CBT				
Fluoxetine (class: SSRI) vs. CBT	Primary Anxiety, Child report	SMD:-0.16; 95% CI: -0.55 to 0.24; I ² =N/A	1 RCT (102 Patients) ²⁴	Severe imprecision (wide CIs and small sample size)	Low
	Primary Anxiety, Clinician report	SMD:0.78; 95% CI:0.37 to 1.18; ¹² =N/A	1 RCT (102 Patients) ²⁴	Imprecision (small sample size)	Moderate
Sertraline (class: SSRI) vs. CBT	Primary Anxiety, Clinician report	SMD: -0.15; 95% CI: -0.31 to 0.02; I ² = N/A	1 RCT (272 Patients) ^{17,18,20} -	Severe imprecision (wide CIs and small sample size)	Low
	Remission	RR: 1.00; 95% CI: 0.77 to 1.29; I ² =N/A	1 RCT (272 Patients) ^{17,18,20-} 23,127	Severe imprecision (wide CIs and small sample size)	Low
	Response	RR: 0.92; 95% Cl: 0.75 to 1.13;	1 RCT (272 Patients) ^{17,18,20-}	Severe imprecision (wide CIs and	Low

Comparison	Outcome	Conclusion	Study design and sample size1	Factors that affect the quality of evidence2	Overall quality of evidence
		I ² =N/A		small sample size)	
CBT versus pill p	olacebo, waitlisting	g/no treatment, or a	attention control/treatment as	usual	
CBT vs. Pill Placebo	Primary Anxiety, Child report	SMD: -0.22; 95% CI: -0.64 to 0.19; I ² =N/A	1 RCT (96 Patients) ²⁴	Severe imprecision (wide CIs and small sample size)	Low
	Primary Anxiety, Clinician report	SMD: -0.61; 95% CI: -0.85 to - 0.37; I ² =89.1%	2 RCTs (311 Patients) ^{17,18,20-} 24,127	Methodological limitations, inconsistency, imprecision (small sample size)	Insufficient
CBT vs. Waitlisting or No Treatment	Primary Anxiety, Child report	SMD: -0.77; 95% CI: -1.06 to - 0.47; I ² =86.5%	41 RCTs, 2 non-randomized comparative studies (2,297 Patients) ^{26-30,33-35,37-40,43-45,47-55,60-67,69-72,74-79,82,83,85,128}	Inconsistency3	Moderate
	Primary Anxiety, Parent report	SMD: -0.88; 95% CI: -1.23 to - 0.54; I ² =81.2%	27 RCTs 2 non-randomized comparative studies (1,540 Patients) ^{25-27,33,34,37-39,45-49,51-53,57,58,61,64-67,69,74,76,78,79,82,83,85}	Inconsistency3	Moderate
	Primary Anxiety, Clinician report	SMD: -1.38; 95% CI: -1.95 to - 0.81; I ² =88.3%	32 RCTs, 2 non-randomized comparative studies (1,926 Patients) ^{27,28,30,34,35,37,40,41,43-46,49,51,52,54,57,58,60,62,64,66,69-72,76-82,84,85}	Inconsistency3	Moderate
	Remission	RR: 4.08; 95% CI: 1.05 to 15.80; I ² =80.8%	7 RCTs (307 Patients) ^{29,34,42,45,61,69,80}	Imprecision (small sample size), inconsistency	Low
	Response	RR: 4.72; 95% CI: 2.39 to 9.32; I ² =80.4%	14 RCTs (733 Patients) ^{38,39,44-46,48,51-} 53,62,64,70,76,77,80,81,93	Inconsistency	Moderate
CBT vs. Attention Control or Treatment As Usual	Primary Anxiety, Child report	SMD:-0.36; 95% CI: -0.67 to - 0.05; I ² =60.5%	12 RCTs, 1 non-randomized comparative study(704 Patients) ^{86,87,90-92,94-96,99-101,104,105}	Borderline imprecision and inconsistency	Moderate
	Primary Anxiety Clinician report	SMD:-0.11; 95% CI: -0.36 to 0.14; I ² =28.6%	9 RCTs (486 Patients) ⁸⁷⁻ 90,94,98,99,102,104	Methodological limitations and imprecision (wide	Low

Comparison	Outcome	Conclusion	Study design and sample size1	Factors that affect the quality of evidence2	Overall quality of evidence
				Cls)	
	Primary Anxiety, Parent report	SMD: 0.04; 95% CI: -0.17 to 0.24; I ² =0.0%	7 RCTs, 1 non-randomized comparative study (533 Patients) ^{87,89,90,92,93,96,102,104,105}	Methodological limitations, imprecision (wide CIs)	Low
	Remission	RR: 1.51; 95% CI: 0.95 to 2.40; I ² =0.0%	4 RCTs (366 Patients) ^{87,90,103,104}	severe imprecision (small sample size and wide CIs)	Low
	Response	RR:1.90, 95% CI: 0.68 to 5.30; I ² =67.2%	5 RCTs (374 Patients) ^{87,90,92,93,96,104}	Methodological limitations, severe imprecision (small sample size and wide Cls), inconsistency	Insufficient
CBT combined w	ith medications				
Imipramine (class: TCA) + CBT vs. CBT	Primary Anxiety, Child report	SMD: -0.74; 95% CI: -1.26 to - 0.23; I ² =N/A	1 RCT (63 Patients) ¹⁰⁶	Imprecision (small sample size)	Moderate
	Primary Anxiety. Clinician report	SMD: -0.61; 95% CI: -1.11 to 0.10; I ² =N/A	1 RCT (63 Patients) ¹⁰⁶	Severe imprecision (small sample size and wide CI)	Low
	Response	RR: 1.71; 96% CI: 0.69 to 4.24; I ² =N/A	1 RCT (41 Patients) ¹⁰⁸	Severe imprecision (small sample size and wide CI)	Low
	Remission	RR: 0.24; 95% CI: 0.06 to 0.99; I ² =N/A	1 RCT (41 Patients) ¹⁰⁸	Severe imprecision (small sample size and wide CI)	Low
CBT + Sertraline (class: SSRI) vs. CBT	Primary Anxiety, Clinician report	SMD: -0.69; 95% CI: -0.93 to - 0.45; I ² =N/A	1 RCT (279 Patients) ^{17,18,20} -	Imprecision (small sample size)	Moderate
	Remission	RR: 1.51; 95% CI: 1.22 to 1.86; I ² =N/A	1 RCT (279 Patients) ^{17,18,20} -	Imprecision (small sample size)	Moderate

Comparison	Outcome	Conclusion	Study design and sample size1	Factors that affect the quality of evidence2	Overall quality of evidence
	Response	RR: 1.35; 95% CI: 1.15 to 1.58; I ² =N/A	1 RCT (279 Patients) ^{17,18,20-} 23,127	Imprecision (small sample size)	Moderate
CBT+ Sertraline (class: SSRI) vs. Sertraline	Primary Anxiety, Clinician report	SMD: -0.46; 95% CI: -0.70 to - 0.22; I ² =N/A	1 RCT (273 Patients) ^{17,18,20-}	Imprecision (small sample size)	Moderate
(class: SSRI)	Remission	RR: 1.51; 95% CI: 1.22 to 1.87; I ² =N/A	1 RCT (273 Patients) ^{17,18,20-}	Imprecision (small sample size)	Moderate
	Response	RR: 1.47; 95% CI: 1.24 to 1.75; I ² =N/A	1 RCT (273 Patients) ^{17,18,20-} 23,127	Imprecision (small sample size)	Moderate

CBT: cognitive behavioral therapy, CI: confidence interval, N/A: not applicable, RCT: randomized control trial, RR: relative risk, SMD: standardized mean difference, SNRI: serotonin–norepinephrine reuptake inhibitor, SSRI: selective serotonin reuptake inhibitor, TCA: tricyclic antidepressants.

¹The sample size includes the number of patients from each comparison.

²Only QOE domains that led to rating down QOE are reported in this column. Domains that are not reported were satisfactory.

eTable 10. Pairwise comparison for primary anxiety symptoms (clinician report) by medication class*

	-1.34 (-	-1.17 (-2.18,-	-0.31 (-	0.39 (-	-0.74 (-	0.28 (-	-0.45 (-	-0.72 (-1.31,-
Pill Placebo	3.20,0.51)	0.16)	1.15,0.53)	0.43,1.21)	1.51,0.02)	1.63,2.19)	1.36,0.46)	0.12)
		0.17 (-	1.03 (-	1.73	0.60 (-	1.62 (-	0.89 (-	0.63 (-
	TCA+CBT	1.82,2.16)	0.73,2.79)	(0.01,3.45)	1.09,2.29)	1.04,4.28)	1.12,2.91)	1.25,2.50)
			0.86 (-	1.56	0.43 (-	1.45 (-	0.72 (-	0.45 (-
		SSRI+CBT	0.28,2.00)	(0.46,2.66)	0.63,1.49)	0.71,3.61)	0.61,2.05)	0.57,1.48)
			Attention					
			control/treatm	0.70	-0.43 (-	0.59 (-	-0.14 (-	-0.41 (-
			ent as usual	(0.12,1.28)	0.93,0.06)	1.49,2.67)	1.26,0.98)	1.30,0.49)
				Waitlisting/no	-1.13 (-1.44,-	-0.11 (-	-0.84 (-	-1.10 (-1.97,-
				treatment	0.82)	2.18,1.97)	1.98,0.30)	0.24)
						1.02 (-	0.30 (-	0.03 (-
					CBT	1.03,3.08)	0.80,1.39)	0.78,0.84)
						Benzodiazepi	-0.73 (-	-1.00 (-
						ne	2.84,1.39)	2.99,1.00)
								-0.27 (-
							SNRI	1.33,0.80)
								SSRI

CBT: cognitive behavioral therapy, SNRI: serotonin-norepinephrine reuptake inhibitor, SSRI: selective serotonin reuptake inhibitor, TCA: tricyclic antidepressant *Effect size presented as standardized mean difference (SMD) and 95% confidence intervals calculated from network meta-analysis. Effect size reflects the intervention in the column compared to the intervention in the row.

eTable 11. Pairwise comparison for primary anxiety symptoms (clinician report) by medication*

Pill	-1.37 (- 3.33,0.5	-1.29 (- 2.40,-	-0.33 (- 1.23,0.5	0.36 (- 0.52,1.2	-0.78 (- 1.60,0.0	-0.60 (- 1.76,0.5	-0.39 (- 1.90,1.1	0.28 (- 1.70,2.2	-0.43 (- 2.14,1.2	-0.71 (- 2.42,1.0	-0.58 (- 1.67,0.5	-0.39 (- 1.42,0.6	-1.04 (- 2.03,-
Placebo	8)	0.18)	7)	4)	5)	6)	1)	6)	8)	0)	2)	5)	0.05)
	Imiprami	0.08 (-	1.04 (-	1.74 (-	0.60 (-	0.77 (-	0.98 (-	1.65 (-	0.95 (-	0.66 (-	0.80 (-	0.99 (-	0.34 (-
	ne	2.01,2.1	0.80,2.8	0.06,3.5	1.17,2.3	1.42,2.9	1.38,3.3	1.13,4.4	1.65,3.5	1.93,3.2	1.42,3.0	1.15,3.1	1.73,2.4
	+CBT	8)	9)	3)	7)	6)	4)	3)	4)	6)	1)	2)	0)
			0.96 (-	1.65	0.51 (-	0.69 (-	0.90 (-	1.57 (-	0.86 (-	0.58 (-	0.71 (-	0.90 (-	0.25 (-
		Sertralin	0.25,2.1	(0.48,2.	0.61,1.6	0.86,2.2	0.91,2.7	0.70,3.8	1.18,2.9	1.46,2.6	0.83,2.2	0.56,2.3	0.92,1.4
		e +CBT	7)	82)	4)	4)	0)	4)	0)	2)	6)	7)	2)
				0.69	-0.44 (-	-0.27 (-	-0.06 (-	0.61 (-	-0.10 (-	-0.38 (-	-0.24 (-	-0.06 (-	-0.71 (-
				(0.09,1.	0.97,0.0	1.57,1.0	1.61,1.4	1.56,2.7	2.03,1.8	2.31,1.5	1.63,1.1	1.32,1.2	1.85,0.4
			AC/TAU	30)	8)	3)	8)	9)	4)	6)	4)	1)	4)
				Waitlisti									
				ng/no	-1.14 (-	-0.96 (-	-0.75 (-	-0.08 (-	-0.79 (-	-1.07 (-	-0.94 (-	-0.75 (-	-1.40 (-
				treatme	1.46,-	2.29,0.3	2.34,0.8	2.25,2.0	2.71,1.1	3.00,0.8	2.31,0.4	1.99,0.4	2.51,-
				nt	0.81)	7)	3)	9)	4)	5)	3)	9)	0.29)
						0.17 (-	0.38 (-	1.06 (-	0.35 (-	0.07 (-	0.20 (-	0.39 (-	-0.26 (-
					ODT	1.12,1.4	1.18,1.9	1.09,3.2	1.55,2.2	1.83,1.9	1.13,1.5	0.81,1.5	1.32,0.7
					CBT	7)	4)	0)	5)	6)	3)	9)	9)
						A 1	0.21 (-	0.88 (-	0.17 (-	-0.11 (-	0.03 (-	0.21 (-	-0.44 (-
						Atomox	1.39,1.8	1.41,3.1	1.89,2.2	2.17,1.9	1.56,1.6 1)	1.31,1.7	1.91,1.0
						etine	1)	7)	4)	6)	/	4)	4)
							Vanlata	0.67 (-	-0.03 (-	-0.32 (-	-0.18 (-	0.01 (-	-0.64 (-
							Venlafa	1.81,3.1	2.31,2.2	2.60,1.9 6)	2.04,1.6 7)	1.79,1.8 0)	2.39,1.1 0)
							xine	6)	5) -0.71 (-	-0.99 (-	,	-0.67 (-	-1.32 (-
								Clonaze	3.32,1.9	3.60,1.6	-0.86 (- 3.12,1.4	2.90,1.5	3.53,0.8
									3.32,1.9	3.60, 1.6	3.12,1.4	7)	9)
								pam	1)	-0.28 (-	-0.15 (-	0.04 (-	-0.61 (-
									Duloxeti	2.70,2.1	2.18,1.8	1.96,2.0	2.59,1.3
									ne	4)	8)	4)	7)
									110	<u> </u>	0.13 (-	0.32 (-	-0.33 (-
										Paroxeti	1.90,2.1	1.68,2.3	2.31,1.6
										ne	6)	2)	5)
										.10	3,	0.19 (-	-0.46 (-
											Fluvoxa	1.06,1.4	1.93,1.0
											mine	3)	0)
	l	l	l		l	1	1	l	1	l	1	, <i>-</i> ,	, <i>-</i> /

						Fluoxeti ne	-0.65 (- 2.04,0.7 4)
							Sertralin
							е

AC/TAU: Attention control/treatment as usual, CBT: cognitive behavioral therapy
*Effect size presented as standardized mean difference (SMD) and 95% confidence intervals calculated from network meta-analysis. Effect size reflects the intervention in the column compared to the intervention in the row.

eTable 12. Pairwise comparison for primary anxiety symptoms (child report) by medication class*

	-1.12 (-	-0.45 (-	0.04 (-	0.31 (-	-0.38 (-	0.42 (-	-0.39 (-	-0.52 (-
Pill Placebo	2.84,0.61)	2.21,1.31)	0.88,0.96)	0.64,1.26)	1.30,0.54)	0.67,1.51)	1.17,0.40)	1.26,0.21)
		0.67 (-	1.16 (-	1.43 (-	0.74 (-	1.54 (-	0.73 (-	0.59 (-
	TCA+CBT	1.42,2.76)	0.35,2.66)	0.05,2.90)	0.72,2.19)	0.48,3.56)	1.08,2.54)	1.20,2.39)
			0.49 (-	0.76 (-	0.07 (-	0.87 (-	0.06 (-	-0.07 (-
		SSRI+CBT	1.05,2.03)	0.76,2.27)	1.43,1.56)	1.18,2.92)	1.78,1.91)	1.90,1.75)
			Attention					
			control/treatm	0.27 (-	-0.42 (-0.79,-	0.38 (-	-0.43 (-	-0.56 (-
			ent as usual	0.16,0.70)	0.05)	1.02,1.78)	1.49,0.64)	1.62,0.49)
				Waitlistingno /	-0.69 (-0.93,-	0.11 (-	-0.70 (-	-0.83 (-
				treatment	0.45)	1.31,1.53)	1.79,0.40)	1.90,0.24)
						0.80 (-	-0.00 (-	-0.14 (-
					CBT	0.60,2.20)	1.08,1.07)	1.19,0.90)
						Benzodiazepi	-0.81 (-	-0.94 (-
						ne	2.15,0.53)	2.14,0.25)
							SNRI	-0.14 (- 1.19,0.91)
								SSRI

CBT: cognitive behavioral therapy, SNRI: serotonin-norepinephrine reuptake inhibitor, SSRI: selective serotonin reuptake inhibitor, TCA: tricyclic antidepressant *Effect size presented as standardized mean difference (SMD) and 95% confidence intervals calculated from network meta-analysis. Effect size reflects the intervention in the column compared to the intervention in the row.

eTable 13. Pairwise comparison for primary anxiety symptoms (child report) by medication*

Pill	-1.13 (-	-0.46 (-	0.03 (-	0.30 (-	-0.39 (-	-0.28 (-	-0.44 (-	0.77 (-	0.16 (-	-1.04 (-	-0.52 (-	-0.72 (-
Placebo	2.87,0.62)											
	Imipramin	0.67 (-	1.16 (-	1.43 (-	0.74 (-	0.85 (-	0.69 (-	1.89 (-	1.29 (-	0.09 (-	0.61 (-	0.41 (-
	e+CBT	1.45,2.79)	0.37,2.68)	0.07,2.93)	0.74,2.21)	1.03,2.74)	1.20,2.57)	0.51,4.30)		2.30,2.48)	1.24,2.45)	1.99,2.80)
		Fluoxetine	0.49 (-	0.76 (-	0.07 (-	0.18 (-	0.02 (-	1.23 (-	0.62 (-	-0.58 (-	-0.06 (-	-0.26 (-
		+CBT	1.07,2.05)	0.78,2.30)	1.45,1.58)	1.73,2.10)		1.20,3.65)	1.66,2.90)	2.99,1.84)	1.93,1.81)	2.68,2.16)
			Attention control/tre		-0.42 (-							
			atment as			-0.31 (-	-0.47 (-	0.74 (-	0.13 (-	-1.07 (-	-0.55 (-	-0.75 (-
				0.17,0.71)			1.62,0.68)	1.16,2.63)	1.58,1.84)	2.95,0.82)		
				Waitlisting	-0.69 (-	•			-			
				no /	0.93,-	-0.58 (-	-0.74 (-	0.47 (-	-0.14 (-	-1.34 (-	-0.82 (-	-1.02 (-
				treatment	0.45)	1.77,0.62)	1.93,0.45)	1.44,2.37)	1.86,1.58)	3.23,0.56)	1.94,0.30)	2.92,0.88)
												-0.33 (-
					CBT	1.05,1.28)	1.22,1.12)	0.74,3.05)		2.52,1.23)	1.23,0.97)	2.21,1.56)
						Atomoxeti					-0.24 (-	-0.44 (-
						ne	1.32,0.99)	0.86,2.94)	1.32,2.19)	2.72,1.20)	1.48,0.99)	2.33,1.45)
							Venlafaxin					-0.28 (-
								0.69,3.11)		2.56,1.37)	1.31,1.16)	2.17,1.61)
								Imipramin				-1.48 (-
												3.81,0.84)
												-0.88 (-
									mine	3.34,0.94)	2.18,0.82)	3.10,1.34)
										Fluvoxami		0.32 (-
										ne	1.01,2.04)	2.07,2.71)
												-0.20 (-
											Fluoxetine	2.04,1.64)
CBT: cognitiv	is habarianal t	harani										Sertraline

CBT: cognitive behavioral therapy
*Effect size presented as standardized mean difference (SMD) and 95% confidence intervals calculated from network meta-analysis. Effect size reflects the intervention in the column compared to the intervention in the row.

eTable 14. Pairwise comparison for primary anxiety symptoms (parent report) by medication class*

Pill Placebo	0.12 (-1.11,1.36)	0.77 (-0.57,2.10)	0.01 (-1.30,1.33)	0.44 (-1.05,1.93)	-0.31 (-1.56,0.94)	-0.76 (-1.75,0.22)
	Attention control/treatment					
	as usual	0.64 (0.13,1.16)	-0.11 (-0.56,0.34)	0.32 (-1.62,2.25)	-0.44 (-1.68,0.81)	-0.89 (-2.47,0.70)
		Waitlisting/no	-0.75 (-1.01,-			
		treatment	0.49)	-0.32 (-2.33,1.68)	-1.08 (-2.42,0.27)	-1.53 (-3.19,0.13)
			CBT	0.43 (-1.56,2.41)	-0.33 (-1.65,1.00)	-0.78 (-2.42,0.87)
				TCA	-0.75 (-2.69,1.19)	-1.20 (-2.99,0.58)
					SNRI	-0.45 (-2.04,1.14)
						SSRI

CBT: cognitive behavioral therapy, SNRI: serotonin-norepinephrine reuptake inhibitor, SSRI: selective serotonin reuptake inhibitor, TCA: tricyclic antidepressant
*Effect size presented as standardized mean difference (SMD) and 95% confidence intervals calculated from network meta-analysis. Effect size reflects the intervention in the column compared to the intervention in the row.

eTable 15. Pairwise comparison for primary anxiety symptoms (parent report) by medication*

	0.12 (-	0.76 (-	0.01 (-	-0.23 (-	-0.31 (-	0.44 (-	-0.35 (-	-0.45 (-	-1.19 (-
Pill Placebo	1.13,1.37)	0.59,2.12)	1.32,1.34)	1.48,1.03)	1.57,0.95)	1.06,1.94)	2.23,1.54)	1.76,0.85)	2.72,0.34)
	Attention								
	control/	0.04	0.44 /	0.05 /	0.40 /	0.00 (0.47 (0.57 /	4 24 /
	treatment as	0.64	-0.11 (-	-0.35 (-	-0.43 (-	0.32 (-	-0.47 (-	-0.57 (-	-1.31 (-
	usual	(0.12,1.16)	0.56,0.34)	1.61,0.91)	1.69,0.83)	1.63,2.27)	2.73,1.79)	2.38,1.24)	3.29,0.66)
		Waitlistingno/	-0.75 (-1.01,-	-0.99 (-	-1.07 (-	-0.32 (-	-1.11 (-	-1.21 (-	-1.96 (-
		treatment	0.49)	2.35,0.37)	2.43,0.29)	2.34,1.70)	3.43,1.21)	3.09,0.66)	4.00,0.09)
				-0.24 (-	-0.32 (-	0.43 (-	-0.36 (-	-0.46 (-	-1.20 (-
			CBT	1.57,1.10)	1.65,1.02)	1.57,2.43)	2.66,1.95)	2.32,1.40)	3.23,0.82)
					-0.08 (-	0.67 (-	-0.12 (-	-0.23 (-	-0.97 (-
				Atomoxetine	1.34,1.18)	1.29,2.62)	2.39,2.15)	2.04,1.59)	2.95,1.01)
						0.75 (-	-0.04 (-	-0.14 (-	-0.88 (-
					Venlafaxine	1.21,2.71)	2.31,2.23)	1.96,1.67)	2.87,1.10)
							-0.79 (-	-0.89 (-	-1.63 (-
						Imipramine	3.19,1.62)	2.88,1.10)	3.77,0.51)
								-0.11 (-	-0.85 (-
							Fluvoxamine	1.46,1.25)	3.27,1.58)
								,	-0.74 (-
								Fluoxetine	2.75,1.27)
									Sertraline

CBT: cognitive behavioral therapy
*Effect size presented as standardized mean difference (SMD) and 95% confidence intervals calculated from network meta-analysis. Effect size reflects the intervention in the column compared to the intervention in the row.

eTable 16. Pairwise comparison for remission by medication class*

Pill Placebo	1.86(0.94,3.71)	1.52(0.64,3.63)	0.61(0.24,1.58)	2.72(1.36,5.37)	1.72(0.66,4.53)	2.01(1.16,3.49)
	SSRI+CBT	0.82(0.39,1.73)	0.33(0.14,0.77)	1.45(0.84,2.53)	0.92(0.33,2.64)	1.08(0.62,1.88)
		Attention control/treatment as usual	0.4(0.17,0.92)	1.77(1.04,3.03)	1.13(0.35,3.63)	1.32(0.62,2.83)
			Waitlistingno / treatment	4.44(2.29,8.58)	2.83(0.83,9.68)	3.29(1.39,7.77)
				CBT	0.64(0.23,1.8)	0.74(0.43,1.28)
					TCA	1.17(0.47,2.89)
						SSRI

CBT: cognitive behavioral therapy, SSRI: selective serotonin reuptake inhibitor, TCA: tricyclic antidepressant
*Effect size presented as relative risk (RR) and 95% confidence intervals calculated from network meta-analysis. Effect size reflects the intervention in the column compared to the intervention in the row.

eTable 17. Pairwise comparison for remission by medication*

Pill Placebo	0.48(0.07,3. 46)	1.82(0.69,4. 85)	1.06(0.33,3. 35)	0.43(0.13,1. 45)	2.01(0.76,5. 42)	1.77(0.57,5. 53)	2.08(0.92,4. 66)	1.75(0.66,4. 66)
	Fluoxetine +CBT	3.78(0.6,24. 05)	2.2(0.36,13. 46)	0.89(0.14,5. 64)	4.22(0.76,23 .1)	3.67(0.38,35 .87)	4.31(0.51,36 .23)	3.67(0.58,23 .1)
	-	Sertraline + CBT	0.58(0.23,1. 45)	0.23(0.09,0. 63)	1.11(0.55,2. 2)	0.97(0.21,4. 35)	1.14(0.32,4. 06)	0.96(0.48,1. 93)
			Attention control/treat ment as usual	0.4(0.16,1)	1.92(1.05,3. 49)	1.67(0.33,8. 5)	1.97(0.48,8. 08)	1.67(0.66,4. 18)
				Waitlisting no/ treatment	4.76(2.32,9. 68)	4.14(0.78,21 .98)	4.9(1.13,21. 12)	4.14(1.52,11 .25)
					СВТ	0.88(0.19,3. 94)	1.03(0.29,3. 67)	0.87(0.44,1. 75)
						Clomipramin e	1.17(0.41,3. 35)	0.99(0.22,4. 48)
							Fluoxetine	0.84(0.24,3)
								Sertraline

CBT: cognitive behavioral therapy
*Effect size presented as relative risk (RR) and 95% confidence intervals calculated from network meta-analysis. Effect size reflects the intervention in the column compared to the intervention in the row.

eTable 18. Pairwise comparison for response by medication class*

Pill Placebo	2.59(0.44,15.03)	0.93(0.14,6.17)	0.41(0.07,2.64)	1.79(0.31,10.38)	1.86(0.63,5.42)
	SSRI+CBT	0.36(0.1,1.34)	0.16(0.05,0.57)	0.69(0.23,2.12)	0.71(0.18,2.89)
		Attention control/treatment			
		as usual	0.44(0.18,1.06)	1.92(0.97,3.78)	1.97(0.42,9.39)
			Waitlisting/no		
			treatment	4.35(2.41,7.77)	4.48(0.98,20.29)
				CBT	1.03(0.26,4.18)
					SSRI

CBT: cognitive behavioral therapy, SNRI: serotonin-norepinephrine reuptake inhibitor
*Effect size presented as relative risk (RR) and 95% confidence intervals calculated from network meta-analysis. Effect size reflects the intervention in the column compared to the intervention in the row.

eTable 19. Pairwise comparison for response by medication*

Pill Placebo	2.48(0, 9530426.23	1.84(0, 6851649.61)	0.75(0, 2623447.89	0.32(0, 1110143.67	1.45(0, 4975318.77	2.01(0.39, 10.38)	1.34(0.12, 14.44)	1.7(0.31, 9.21)	1.4(0, 5178365.38
	Fluoxetine+ CBT	0.74(0.06, 8.76)	0.3(0.04, 2.23)	0.13(0.02, 0.91)	0.58(0.09, 3.74)	0.81(0, 3402428.5)	0.54(0, 2495500.83	0.68(0, 2870509.22)	0.57(0.05, 6.69)
		Sertraline+ CBT	0.41(0.07, 2.44)	0.17(0.03, 0.99)	0.79(0.15, 4.01)	1.09(0, 4457060.38	0.73(0, 3236490.11	0.92(0, 3760265.03	0.76(0.15, 3.86)
			Attention control or treatment as usual	0.43(0.17, 1.08)	1.93(0.92, 4.01)	2.69(0, 10221460.1 1)	1.77(0, 7496898.8)	2.25(0, 8623486.27)	1.86(0.31, 11.13)
				Waitlisting no / treatment	4.53(2.46, 8.33)	6.3(0, 23914606.9 6)	4.18(0, 17365568.8 1)	5.31(0, 20175912.4 9)	4.39(0.76, 25.03)
					СВТ	1.39(0, 5230408.81)	0.92(0, 3836227.42)	1.17(0, 4412711.89	0.97(0.19, 4.95)
						Paroxetine	0.66(0.04, 11.94)	0.84(0.08, 8.85)	0.69(0, 2813669.33
							Fluvoxamin e	1.27(0.24, 6.75)	1.05(0, 4685578.76
								Fluoxetine	0.83(0, 3368573.77
ODT ::: :	ehavioral therapy								Sertraline

CBT: cognitive behavioral therapy

^{*}Effect size presented as relative risk (RR) and 95% confidence intervals calculated from network meta-analysis. Effect size reflects the intervention in the column compared to the intervention in the row.

eTable 20. Network consistency test for network of primary anxiety symptoms (clinician report) by medication class

Comparison	Direct coefficient	Standard error	Indirect coefficient	Standard error	Difference coefficient	Standard error	P value*
Pill Placebo vs. Attention control/treatment as usual	-0.34	0.85	-0.30	0.51	-0.04	0.99	0.97
Pill Placebo vs. SSRI+CBT	-0.93	0.59	-1.97	1.08	1.04	1.23	0.40
SSRI vs. Pill Placebo	0.72	0.31	0.82	1.84	-0.10	1.86	0.96
SSRI vs. CBT	-0.17	0.49	0.35	0.81	-0.52	0.95	0.58
SSRI vs. SSRI+CBT	-0.49	0.60	-0.33	1.15	-0.16	1.30	0.90
SNRI vs. Pill Placebo	0.46	0.49	0.33	1.82	0.13	1.88	0.95
SNRI vs. Attention control/treatment as usual	0.09	0.85	0.18	0.80	-0.10	1.17	0.93
Benzodiazepine vs. Pill Placebo							
CBT vs. Pill Placebo	0.58	0.49	1.04	0.66	-0.46	0.83	0.58
CBT vs. Waitlistno treatment/ing	1.14	0.16	0.40	1.56	0.74	1.57	0.64
CBT vs. Attention control/treatment as usual	0.44	0.27	0.41	0.78	0.03	0.82	0.97
CBT vs. SSRI+CBT	-0.63	0.59	0.70	1.38	-1.33	1.50	0.37
CBT vs. TCA+CBT	-0.60	0.86	1.48	63.27	-2.08	63.27	0.97
Waitlisting/no treatment vs. Attention control/treatment as usual	-0.46	0.86	-0.73	0.32	0.28	0.92	0.76

CBT: cognitive behavioral therapy, SNRI: serotonin-norepinephrine reuptake inhibitor, SSRI: selective serotonin reuptake inhibitor, TCA: tricyclic antidepressant *: P value<0.05 suggests no indication of network inconsistency.

eTable 21. Network consistency test for network of primary anxiety symptoms (clinician report) by medication

Comparison	Direct coefficient	Standard error	Indirect coefficient	Standard error	Difference coefficient	Standard error	P value*
Pill Placebo vs. Attention control/treatment as usual	-0.33	0.90	-0.33	0.55	0.00	1.05	1.00
Pill Placebo vs. Sertraline+CBT	-0.93	0.61	-3.07	1.36	2.14	1.49	0.15
Sertraline vs. Pill Placebo	0.95	0.54	1.84	1.62	-0.89	1.71	0.60
Sertraline vs. CBT	0.15	0.63	0.65	1.13	-0.50	1.29	0.70
Sertraline vs. Sertraline+CBT	-0.49	0.61	3.04	2.27	-3.53	2.35	0.13
Fluoxetine vs. Pill Placebo	0.38	0.64	0.40	0.97	-0.02	1.17	0.99
Fluoxetine vs. Fluvoxamine	0.12	0.93	-0.47	0.90	0.59	1.29	0.65
Fluoxetine vs. CBT	-0.82	0.90	0.00	0.85	-0.81	1.24	0.51
Fluvoxamine vs. Pill Placebo	0.73	0.66	0.14	1.11	0.59	1.29	0.65
Paroxetine vs. Pill Placebo							
Duloxetine vs. Pill Placebo							
Clonazepam vs. Pill Placebo							
Venlafaxine vs. Pill Placebo	0.41	0.90	0.33	1.62	0.08	1.85	0.96
Venlafaxine vs. Atomoxetine	-0.25	0.90	0.05	2.25	-0.30	2.42	0.90
Venlafaxine vs. Attention control/treatment as usual	0.08	0.90	-0.03	1.82	0.11	2.02	0.96
Atomoxetine vs. Pill Placebo	0.59	0.63	0.70	1.92	-0.11	2.02	0.96
Atomoxetine vs. Attention control/treatment as usual	0.33	0.90	0.19	1.03	0.15	1.36	0.92
CBT vs. Pill Placebo	0.58	0.52	1.20	0.76	-0.61	0.92	0.51
CBT vs. Waitlisting/no treatment	1.15	0.17	0.42	1.64	0.72	1.65	0.66
CBT vs. Attention control/treatment as usual	0.44	0.29	0.50	0.83	-0.06	0.88	0.95
CBT vs. Sertraline + CBT	-0.63	0.63	0.26	1.59	-0.89	1.71	0.60
CBT vs. Imipramine + CBT	-0.60	0.90	1.54	63.27	-2.14	63.28	0.97
Waitlisting.vs no treatment/ Attention control/treatment as usual	-0.46	0.90	-0.73	0.33	0.27	0.96	0.78

CBT: cognitive behavioral therapy

*: P value<0.05 suggests no indication of network inconsistency.

 $\hbox{@ 2017}$ American Medical Association. All rights reserved.

eTable 22. Network consistency test for network of primary anxiety symptoms (child report) by medication class

Comparison	Direct coefficient	Standard error	Indirect coefficient	Standard error	Difference coefficient	Standard error	P value*
Pill Placebo vs. Attention control/treatment as usual	-0.12	0.72	0.16	0.63	-0.27	0.96	0.78
SSRI vs. Pill Placebo	0.55	0.39	0.25	1.43	0.30	1.48	0.84
SSRI vs. Benzodiazepine	0.94	0.85	0.96	0.89	-0.02	1.24	0.99
SSRI vs. CBT	0.15	0.73	0.13	0.80	0.02	1.09	0.98
SNRI vs. Pill Placebo	0.41	0.42	0.01	1.85	0.40	1.90	0.83
SNRI vs. Attention control/treatment as usual	0.41	0.72	0.45	0.84	-0.05	1.11	0.97
Benzodiazepine vs. Pill Placebo	-0.34	0.59	-1.09	1.70	0.75	1.80	0.68
CBT vs. Pill Placebo	0.22	0.74	0.50	0.62	-0.28	0.97	0.77
CBT vs. Waitlistreatmentno t/ing	0.69	0.12	0.78	1.35	-0.09	1.35	0.95
CBT vs. Attention control/treatment as usual	0.40	0.20	0.75	0.76	-0.35	0.79	0.66
CBT vs. SSRI+CBT	-0.07	0.76	0.77	63.26	-0.84	63.27	0.99
CBT vs. TCA+CBT	-0.74	0.74	0.75	63.26	-1.49	63.27	0.98
Waitlisting .treatment vs no/Attention control/treatment as usual	0.15	0.76	-0.31	0.23	0.46	0.79	0.56

CBT: cognitive behavioral therapy, SNRI: serotonin-norepinephrine reuptake inhibitor, SSRI: selective serotonin reuptake inhibitor, TCA: tricyclic antidepressant *: P value<0.05 suggests no indication of network inconsistency.

eTable 23. Network consistency test for network of primary anxiety symptoms (child report) by medication

Comparison	Direct coefficient	Standard error	Indirect coefficient	Standard error	Difference coefficient	Standard error	P value*
Pill Placebo vs. Attention control/treatment as usual	-0.11	0.73	0.14	0.63	-0.25	0.97	0.80
Sertraline vs. Pill Placebo							
Fluoxetine vs. Pill Placebo	0.50	0.45	0.93	1.86	-0.43	1.92	0.82
Fluoxetine vs. Fluvoxamine	-0.52	0.78	1.26	63.26	-1.78	63.27	0.98
Fluoxetine vs. Clomipramine	0.94	0.86	-0.42	1.78	1.36	1.98	0.49
Fluoxetine vs. CBT	0.15	0.74	0.09	0.88	0.06	1.15	0.96
Clomipramine vs. Waitlistno tx/	0.08	0.84	-1.28	1.80	1.36	1.98	0.49
Imipramine vs. Pill Placebo			-				
Venlafaxine vs. Pill Placebo	0.49	0.52	0.09	1.45	0.40	1.54	0.80
Venlafaxine vs. Atomoxetine	0.13	0.74	0.24	1.03	-0.12	1.27	0.93
Venlafaxine vs. Attention control/treatment as usual	0.39	0.73	0.62	1.01	-0.23	1.25	0.85
Atomoxetine vs. Pill Placebo	0.30	0.52	0.08	1.45	0.22	1.54	0.89
Atomoxetine vs. Attention control/treatment as usual	0.27	0.73	0.38	1.01	-0.12	1.25	0.92
CBT vs. Pill Placebo	0.22	0.75	0.52	0.63	-0.30	0.98	0.76
CBT vs. Waitlistingno treatment/	0.69	0.12	0.78	1.37	-0.09	1.37	0.95
CBT vs. Attention control/treatment as usual	0.40	0.20	0.73	0.77	-0.33	0.80	0.68
CBT vs. Fluoxetine+CBT	-0.07	0.77	0.79	63.26	-0.85	63.27	0.99
CBT vs. Imipramine+CBT	-0.74	0.75	0.77	63.26	-1.51	63.27	0.98
Waitlisting .no treatment vs/Attention control/treatment as usual	0.15	0.77	-0.31	0.24	0.46	0.80	0.57

CBT: cognitive behavioral therapy
*: P value<0.05 suggests no indication of network inconsistency.

eTable 24. Network consistency test for network of primary anxiety symptoms (parent report) by medication class

Comparison	Direct coefficient	Standard error	Indirect coefficient	Standard error	Difference coefficient	Standard error	P value*
Pill Placebo vs. Attention control/treatment as usual	0.13	0.64	-0.18	5.13	0.30	5.17	0.95
SSRI vs. Pill Placebo							
SNRI vs. Pill Placebo	0.31	0.64	0.92	10.33	-0.61	10.35	0.95
SNRI vs. Attention control/treatment as usual	0.44	0.64	-0.17	10.33	0.61	10.35	0.95
TCA vs. Pill Placebo							
CBT vs. Waitlistingno treatment/	0.75	0.13	0.00	11.82	0.75	11.82	0.95
CBT vs. Attention control/treatment as usual	0.11	0.23	0.47	5.70	-0.36	5.70	0.95

CBT: cognitive behavioral therapy, SNRI: serotonin-norepinephrine reuptake inhibitor, SSRI: selective serotonin reuptake inhibitor, TCA: tricyclic antidepressant *: P value<0.05 suggests no indication of network inconsistency.

eTable 25. Network consistency test for network of primary anxiety symptoms (parent report) by medication

Comparison	Direct coefficient	Standard error	Indirect coefficient	Standard error	Difference coefficient	Standard error	P value*
Pill Placebo vs. Attention control/treatment as usual	0.13	0.64	-0.18	5.13	0.30	5.18	0.95
Sertraline vs. Pill Placebo							
Fluoxetine vs. Pill Placebo	0.45	0.67	0.08	31.63	0.37	31.64	0.99
Fluoxetine vs. Fluvoxamine	0.11	0.69	0.84	63.27	-0.74	63.27	0.99
Imipramine vs. Pill Placebo						-	
Venlafaxine vs. Pill Placebo	0.30	0.64	0.91	10.33	-0.60	10.35	0.95
Venlafaxine vs. Atomoxetine		-	-			-	
Venlafaxine vs. Attention control/treatment as usual	0.43	0.64	-0.17	10.33	0.60	10.35	0.95
Atomoxetine vs. Pill Placebo	0.22	0.64	0.83	10.33	-0.60	10.35	0.95
Atomoxetine vs. Attention control/treatment as usual	0.35	0.64	-0.25	10.33	0.60	10.35	0.95
CBT vs. Waitlisting/no treatment	0.75	0.13	0.00	11.83	0.75	11.83	0.95
CBT vs. Attention control/treatment as usual	0.11	0.23	0.47	5.70	-0.36	5.70	0.95

CBT: cognitive behavioral therapy
*: P value<0.05 suggests no indication of network inconsistency.

eTable 26. Network consistency test for network of remission by medication class

Comparison	Direct coefficient	Standard error	Indirect coefficient	Standard error	Difference coefficient	Standard error	P value*
Pill Placebo vs. SSRI+CBT	1.03	0.44	0.15	0.48	0.88	0.65	0.18
SSRI vs. Pill Placebo	-0.72	0.31	-0.48	1.04	-0.23	1.07	0.83
SSRI vs. TCA	-0.18	0.51	0.05	1.30	-0.23	1.38	0.87
SSRI vs. CBT	0.24	0.31	0.86	0.95	-0.63	1.00	0.53
SSRI vs. SSRI+CBT	0.00	0.31	-0.84	0.95	0.84	1.00	0.40
TCA vs. Pill Placebo	-0.61	0.63	-0.38	1.14	-0.23	1.38	0.87
CBT vs. Pill Placebo	-0.46	0.41	-1.56	0.42	1.11	0.58	0.06
CBT vs. Waitlistingno treatment/	-1.49	0.33	3.55	2.97	-5.04	2.95	0.09
CBT vs. Attention control/treatment as usual	-0.57	0.27	2.78	3.00	-3.35	2.99	0.26
CBT vs. SSRI+CBT	-0.37	0.28	0.92	23.91	-1.30	23.91	0.96
Waitlistingno treatment/ vs. Attention control/treatment as usual	0.10	2.01	0.95	0.44	-0.86	2.06	0.68

CBT: cognitive behavioral therapy, SSRI: selective serotonin reuptake inhibitor, TCA: tricyclic antidepressant *: P value<0.05 suggests no indication of network inconsistency.

eTable 27. Network consistency test for network of remission by medication

Comparison	Direct coefficient	Standard error	Indirect coefficient	Standard error	Difference coefficient	Standard error	P value*
Pill Placebo vs. Sertraline+CBT	0.91	0.44	-0.95	0.90	1.86	0.96	0.05
Sertraline vs. Pill Placebo	-0.60	0.59	-0.39	1.25	-0.21	1.36	0.88
Sertraline vs. CBT	0.14	0.35	-0.52	23.02	0.65	23.02	0.98
Sertraline vs. Sertraline+CBT	-				-		
Fluoxetine vs. Pill Placebo	-				-		
Fluoxetine vs. Clomipramine	-0.18	0.60	0.01	1.69	-0.19	1.78	0.92
Clomipramine vs Pill Placebo	-0.61	0.70	-0.42	1.57	-0.19	1.78	0.92
CBT vs. Pill Placebo	-0.34	0.38	-2.40	0.72	2.07	0.77	0.01
CBT vs. Waitlistingno treatment/	-1.55	0.36	3.34	3.02	-4.89	3.00	0.10
CBT vs. Attention control/treatment as usual	-0.65	0.30	2.52	3.07	-3.17	3.05	0.30
CBT vs. Sertraline+CBT	-0.10	0.35	0.55	23.02	-0.65	23.02	0.98
CBT vs. Fluoxetine+CBT	-1.44	0.87	-1.85	111.36	0.42	111.36	1.00
Waitlistingno treatment vs. Attention / control/treatment as usual	0.10	2.03	0.95	0.48	-0.86	2.09	0.68

CBT: cognitive behavioral therapy
*: P value<0.05 suggests no indication of network inconsistency.

eTable 28. Network consistency test for network of response by medication class

Comparison	Direct coefficient	Standard error	Indirect coefficient	Standard error	Difference coefficient	Standard error	P value*
SSRI vs. Pill Placebo	-0.62	0.55	-0.39	7.71	-0.23	7.73	0.98
SSRI vs. CBT	0.03	0.79	-0.54	2.18	0.57	2.32	0.81
SSRI vs. SSRI+CBT	0.27	0.79	0.84	2.23	-0.56	2.36	0.81
CBT vs. Waitlistingno treatment/	-1.49	0.30	-1.73	1.79	0.24	1.77	0.89
CBT vs. Attention control/treatment as usual	-0.71	0.34	2.63	2.42	-3.34	2.44	0.17
CBT vs. SSRI+CBT	0.37	0.57	0.63	16.76	-0.26	16.77	0.99
Waitlistingno treatment vs. Attention / alcontrol/treatment as usu	1.66	1.18	0.67	0.50	0.99	1.29	0.44

CBT: cognitive behavioral therapy, SSRI: selective serotonin reuptake inhibitor *: P value<0.05 suggests no indication of network inconsistency.

eTable 29. Network consistency test for network of response by medication

Comparison	Direct coefficient	Standard error	Indirect coefficient	Standard error	Difference coefficient	Standard error	P value*
Sertraline vs. CBT	0.03	0.83	1.05	47.11	-1.02	47.12	0.98
Sertraline vs. Sertraline+CBT							-
Fluoxetine vs. Pill Placebo	-0.53	0.87	-0.18	26.01	-0.35	26.02	0.99
Fluoxetine vs. Fluvoxamine	-0.24	0.85	-0.93	52.04	0.69	52.04	0.99
Paroxetine vs. Pill Placebo							
CBT vs. Waitlistingno treatment/	-1.53	0.32	-1.85	1.95	0.33	1.94	0.87
CBT vs. Attention control/treatment as usual	-0.72	0.37	2.55	2.50	-3.27	2.52	0.19
CBT vs. Sertraline+CBT	0.24	0.83	-0.78	47.11	1.02	47.12	0.98
CBT vs. Fluoxetine+CBT	0.54	0.95	-0.86	89.21	1.40	89.22	0.99
Waitlistingno treatment vs. / Attention control/treatment as usual	1.74	1.24	0.69	0.53	1.05	1.36	0.44

CBT: cognitive behavioral therapy
*: P value<0.05 suggests no indication of network inconsistency.

eTable 30. Pooled effect size and quality of evidence for adverse events (including dropouts, dropouts due to any adverse events, and adverse events)

Comparison	Outcome	Conclusion	Study design and sample size ¹	Factors that affect the quality of evidence ²	Overall quality of evidence
Medications versus	pill placebo				
Benzodiazepine vs. Pill Placebo	Dropouts	RR: 6.22; 95% CI: 0.38 to 102.94; I ² =N/A	1 RCT (15 Patients) ⁷	Severe imprecision (small sample size and wide CI)	Low
SNRI vs. Pill Placebo	Dropouts	RR: 0.93; 95% CI: 0.70 to 1.25; I ² =0.0%	4 RCTs (786 Patients) ^{13 5,8}	Methodological limitations, imprecision (wide CIs)	Low
	Dropouts due to AEs	RR: 0.99; 95% CI: 0.39 to 2.47; I ² =7.9%	4 RCTs (786 Patients) ¹³	Methodological limitations, imprecision (wide CIs)	Low
	Any AEs	Rate Ratio: 1.55; 95% Cl: 0.35 to 6.77; l ² =94.8%	3 RCTs (786 Patients) ^{5,8,13}	Methodological limitations, imprecision (wide CIs)	Low
	AEs related to Abdominal/GI/A ppetite	Rate Ratio: 2.15; 95% CI: 0.63 to 7.34; I ² =78.8%	3 RCTs (786 Patients) ^{5,8,13}	Methodological limitations, imprecision (wide CIs)	Low
	AEs related to Accidental Injury	Rate Ratio: 1.16, 95% CI: 0.58 to 2.29; I ² =N/A	21 RCTs (320 Patients) ¹³	Methodological limitations, imprecision (wide CIs)	Low
	AEs related to Behavior Change	Rate Ratio: 1.48; 95% CI: 0.71 to 3.10; I ² =0.0%	2 RCTs (466 Patients) ^{5,8}	Methodological limitations, imprecision (wide CIs)	Low
	AEs related to Cold/Infection/ Allergies	Rate Ratio: 1.05; 95% CI: 0.16 to 7.10; I ² =83.6%	3 RCTs (786 Patients) ^{5,8,13}	Methodological limitations, imprecision (wide CIs), inconsistency	Insufficient
	AEs related to Fatigue/Somnol ence	Rate Ratio: 2.14; 95% CI: 1.13 to 4.07; I ² =N/A	1 RCT (290 Patients) ⁸	Imprecision (small sample size)	Moderate
	AEs related to Headache/Dizz y/Vision Problems	Rate Ratio: 0.76; 95% CI: 0.52 to 1.11; I ² =60.2%	2 RCTs (496 Patients) ^{5,13}	Methodological limitations, imprecision (wide CIs)	Low
	AEs related to Suicide/Ideatio n/Self- harm	Rate Ratio: 4.29; 95% CI: 0.48 to 38.44; I ² =N/A	1 RCT (290 Patients) ⁸	Severe imprecision (small sample size and wide CIs)	Low

Comparison	Outcome	Conclusion	Study design and sample size ¹	Factors that affect the quality of evidence ²	Overall quality of evidence
SSRI vs. Pill Placebo	Dropouts	RR: 0.82; 95% CI: 0.59 to 1.13; I ² =0.0%	7 RCTs (856 Patients) ^{3,4,9,12,15,17-24}	Imprecision (wide CIs)	Moderate
	Dropouts due to AEs	RR: 2.60; 95% CI: 0.64 to 10.65; I ² =0.0%	4 RCTs (733 Patients) ^{3,9,15,17-23}	Severe imprecision (extremely wide CIs)	Low
	Any AEs	Rate Ratio: 1.28; 95% Cl: 0.71 to 2.30; I ² =79.1%	8 RCTs (930 Patients) ^{1,3,4,9,11,12,15,17-23,129}	Imprecision (wide CIs), inconsistency	Low
	AEs related to Abdominal/GI/A ppetite	Rate Ratio: 1.40; 95% Cl: 0.68 to 2.87; I ² =54.8%	6 RCTs (780 Patients) ^{1,3,9,12,15,17-23}	Imprecision (wide CIs)	Moderate
	AEs related to Behavior Change	Rate Ratio: 1.66; 95% CI: 0.92 to 2.98; I ² =48.2%	7 RCTs (823 Patients) ^{1,3,9,11,12,15,17-23}	Imprecision (wide CIs)	Moderate
	AEs related to Cold/Infection/ Allergies	Rate Ratio: 1.09; 95% Cl: 0.67 to 1.79; I ² =36.0%	4 RCTs (684 Patients) ^{1,9,15,17-23}	Imprecision (wide CIs)	Moderate
	AEs related to Difficulties Sleeping	Rate Ratio: 1.24; 95% CI: 0.42 to 3.69; I ² =80.5%	5 RCTs (739 Patients) ^{1,9,15,17-23,129}	Imprecision (wide CIs), inconsistency	Low
	AEs related to Fatigue/Somnol ence	Rate Ratio: 1.61; 95% CI: 0.83 to 3.11; I ² =0.0%	4 RCTS (679 Patients) ^{9,12,15} } ¹⁷⁻²³	Methodological limitations, imprecision (wide CIs)	Low
	AEs related to Headache/Dizz y/Vision problem	Rate Ratio: 1.24; 95% CI: 0.57 to 2.67; I ² =21.3%	4 RCTS (384 Patients) ^{1,9,12,17-23}	Methodological limitations, severe imprecision (small sample size and wide CIs)	Insufficient
	AEs related to Accidental injury	Rate Ratio: 2.29; 95% CI: 0.26 to 20.45; I ² =N/A	1 RCT (209 Patients) ¹⁷⁻²³	Severe imprecision (small sample size and wide CIs)	Low
	AEs related to Suicide/Ideatio n/Self-harm	0 case in each group	1 RCT (209 Patients) ¹⁷⁻²³	No data	Insufficient
	AEs related to dry mouth/bad Taste/oral symptoms	Rate Ratio: 1.10; 95% CI: 0.34 to 3.58; I ² =62.0%	2 RCTs (47 Patients) ^{1,12}	Severe imprecision (wide CI, small sample size), inconsistency	Insufficient
TCA vs. Pill Placeb	o Any AEs	Rate Ratio: 1.39; 95%	2 RCTs (56 Patients) ^{6,107}	Severe imprecision (small	Insufficient

Comparison	Outcome	Conclusion	Study design and sample size ¹	Factors that affect the quality of evidence ²	Overall quality of evidence
		CI: 0.82 to 2.63; I ² =86.6 %		sample size and wide CI), inconsistency	
	AEs related to Abdominal/GI/A ppetite	Rate Ratio: 0.62; 95% Cl: 0.21 to 1.86; I ² =0.0%	2 RCTs (56 Patients) ^{6,107}	Severe imprecision (small sample size and wide CI)	Low
	AEs related to Behavior Change	Rate Ratio: 5.45; 95% Cl: 0.66 to 45.30; I ² =0.0%	2 RCTs (56 Patients) ^{6,107}	Severe imprecision (small sample size and wide CI)	Low
	AEs related to Difficulties Sleeping	Rate Ratio: 0.34; 95% Cl: 0.07 to1.63; I ² =0.0%	2 RCTs (56 Patients) ^{6,107}	Severe imprecision (small sample size and wide CI)	Low
	AEs related to Fatigue/Somnol ence	Rate Ratio: 2.73; 95% Cl: 0.28 to 26.22; I ² =N/A	1 RCT (21 Patients) ¹⁰⁷	Severe imprecision (small sample size and wide CI)	Low
	AEs related to Difficulties Sleeping	Rate Ratio: 0.34; 95% Cl: 0.07 to 1.63; I ² =0.0%	2 RCTs (56 Patients) ^{6,107}	Severe imprecision (small sample size and wide CI)	Low
	AEs related to dry mouth/bad Taste/oral symptoms	Rate Ratio: 3.81; 95% CI: 1.25 to 11.62; $I^2 = 0.0\%$	2 RCTs (56 Patients) ^{6,107}	Imprecision (small sample size)	Moderate
Atomoxetine (class: SNRI) vs. Pill	Dropouts	RR: 1.07, 95% CI: 0.64 to 1.79; I ² =N/A	1 RCT (176 Patients) ⁵	Severe imprecision (small sample size and wide CI)	Low
Placebo	Dropouts due to AEs	RR: 0.98, 95% CI: 0.06 to 15.38; I ² =N/A	1 RCT (176 Patients) ⁵	Severe imprecision (small sample size and wide CI)	Low
	Any AEs	Rate Ratio: 1.74; 95% CI: 1.17 to 2.61; I ² =N/A	1 RCT (176 Patients) ⁵	Imprecision (small sample size)	Moderate
	AEs related to Abdominal/GI/A ppetite	Rate Ratio: 2.48; 95% Cl: 1.31 to 4.71; I ² =N/A	1 RCT (176 Patients) ⁵	Imprecision (small sample size)	Moderate
	AEs related to Behavior Change	Rate Ratio: 1.63; 95% Cl: 0.39 to 6.82; I ² =N/A	1 RCT (176 Patients) ⁵	Severe imprecision (small sample size and wide CI)	Low
	AEs related to Cold/Infection/ Allergies	Rate Ratio: 1.19; 95% CI: 0.59 to 2.41; I ² =N/A	1 RCT (176 Patients) ⁵	Severe imprecision (small sample size and wide CI)	Low

Comparison	Outcome	Conclusion	Study design and sample size ¹	Factors that affect the quality of evidence ²	Overall quality of evidence
	AEs related to Headache/Dizz y/Vision	Rate Ratio: 1.54; 95% CI:0.60 to 3.96; I ² =N/A	1 RCT (176 Patients) ⁵	Severe imprecision (small sample size and wide CI)	Low
Clomipramine (class: TCA) vs. Pill	Dropouts	RR: 3.60; 95% CI: 0.16 to 79.00; I ² =N/A	1 RCT (20 Patients) ⁴	Severe imprecision (small sample size and wide CI)	Low
Placebo	Any AEs	Rate Ratio: 0.52; 95% CI: 0.14 to 2.03; I ² =N/A	1 RCT (19 Patients) ⁴	Severe imprecision (small sample size and wide CI)	Low
Clonazepam (class: Benzodiazepine) vs. Pill Placebo	Dropouts	RR: 6.22; 95% CI: 0.38 to 102.94; I ² =N/A	1 RCT (15 Patients) ⁷	Severe imprecision (small sample size and wide CI)	Low
Duloxetine (class: SNRI) vs. Pill	Dropouts	RR: 1.02; 95% CI: 0.76 to 1.35; I ² =N/A	1 RCT (272 Patients) ¹⁴	Severe imprecision (small sample size and wide CI)	Low
Placebo	Dropouts due to AEs	RR: 1.17; 95% CI: 0.58 to 2.37; I ² =N/A	1 RCT (272 Patients) ¹⁴	Severe imprecision (small sample size and wide CI)	Low
Fluoxetine (class: SSRI) vs. Pill Placebo	Dropouts	RR: 1.39; 95% CI,0.38 to 5.09; I ² =0.0	3 RCTs (175 Patients) ^{3,4,24}	Methodological limitations, severe imprecision (small sample size and wide CIs)	Insufficient
	Dropouts due to AEs	RR: 3.00; 95% CI: 0.13 to 71.34; I ² =N/A	1 RCT (74 Patients) ³	Methodological limitations, severe imprecision (small sample size and wide CIs)	Insufficient
	Any AEs	Rate Ratio: 2.77; 95% CI: 1.71 to 4.47; I ² =0.0%	2 RCTs (95 Patients) ^{3,4}	Methodological limitations, imprecision (small sample size)	Low
	AEs related to Abdominal/GI/A ppetite	Rate Ratio: 2.29; 95% CI: 0.94 to 5.56; I ² =N/A	1 RCT (74 Patients) ³	Methodological limitations, severe imprecision (small sample size and wide CIs)	Insufficient
	AEs related to Behavior Change	Rate Ratio: 1.75; 95% CI: 0.51 to 5.98; I ² =N/A	1 RCT (74 Patients) ³	Methodological limitations, severe imprecision (small sample size and wide CIs)	Insufficient
Fluvoxamine (class: SSRI) vs. Pill	Dropouts	RR: 0.74; 95% CI: 0.35 to 1.54; I ² =N/A	1 RCT (128 Patients) ⁹	Severe imprecision (small sample size and wide CI)	Low
Placebo	Dropouts due to AEs	RR: 5.16; 95% CI: 0.62 to 42.93; I ² =N/A	1 RCT (128 Patients) ⁹	Severe imprecision (small sample size and wide CI)	Low
	Any AEs	Rate Ratio: 1.18; 95% CI: 0.15 to 9.45; I ² =83.5 %	4 RCTs (303 Patients) ^{1,9,11,129}	Severe imprecision (small sample size and wide CI)	Low

Comparison	Outcome	Conclusion	Study design and sample size ¹	Factors that affect the quality of evidence ²	Overall quality of evidence
	AEs related to Abdominal/GI/A ppetite	Rate Ratio: 1.58; 95% CI: 1.13 to 2.20; I ² =0.0%	2 RCTs (153 Patients) ^{1,9}	Imprecision (small sample size)	Moderate
	AEs related to Behavior Change	Rate Ratio: 2.12; 95% CI: 0.08 to 54.36; I ² =79.0 %	3 RCTs (198 Patients) ^{1,9,11}	Severe imprecision (small sample size and wide CI), inconsistency	Insufficient
	AEs related to Cold/Infection/ Allergies	Rate Ratio: 1.05; 95% CI: 0.75 to 1.47; I^2 = 53.1%	2 RCTs (153 Patients) ^{1,9}	Severe imprecision (small sample size and wide CI)	Low
	AEs related to Difficulties Sleeping	Rate Ratio: 0.76; 95% CI: 0.14 to 3.86; I ² =55.2%	3 RCTs (258 Patients) ^{1,9,129}	Severe imprecision (small sample size and wide CI)	Low
	AEs related to Headache/Dizz y/Vision	Rate Ratio:1.22; 95% CI: 0.74 to 2.00; I ² = 0.0%	2 RCTs (153 Patients) ^{1,9}	Severe imprecision (small sample size and wide CI)	Low
	AEs related to Fatigue/Somnol ence	Rate Ratio: 1.65; 95% CI: 0.87 to 3.15; I ² =N/A	1 RCT (128 Patients) ⁹	Severe imprecision (small sample size and wide CI)	Low
	AEs related to dry mouth/bad Taste/oral symptoms	Rate Ratio: 0.22; 95% CI: 0.02 to 2.13; I ² =N/A	1 RCT (25 Patients) ¹	Severe imprecision (small sample size and wide CI)	Low
Imipramine (class: TCA) vs. Pill Placebo	Any AEs	Rate Ratio: 1.4; 95% CI: 0.82 to 2.63; I ² =86.6 %	2 RCTs (56 Patients) ^{6,107}	Severe imprecision (small sample size and wide CI), inconsistency	Insufficient
	AEs related to Abdominal/GI/A ppetite	Rate Ratio: 0.62; 95% CI: 0.21 to 1.86; I ² =0.0%	2 RCTs (56 Patients) ^{6,107}	Severe imprecision (small sample size and wide CI)	Low
	AEs related to Behavior Change	Rate Ratio: 5.45; 95% CI: 0.66 to 45.30; I ² =0.0%	2 RCTs (56 Patients) ^{6,107}	Severe imprecision (small sample size and wide CI)	Low
	AEs related to Difficulties Sleeping	Rate Ratio 0.34; 95% CI: 0.07 to1.63; I ² =0.0%	2 RCTs (56 Patients) ^{6,107}	Severe imprecision (small sample size and wide CI)	Low
	AEs related to Fatigue/Somnol ence	Rate Ratio: 2.73; 95% CI: 0.28 to 26.22; I ² =N/A	1 RCT (21 Patients) ¹⁰⁷	Severe imprecision (small sample size and wide CI)	Low

Comparison	Outcome	Conclusion	Study design and sample size ¹	Factors that affect the quality of evidence ²	Overall quality of evidence
	AEs related to Difficulties Sleeping	Rate Ratio: 0.34; 95% CI: 0.07 to 1.63; I ² =0.0%	2 RCTs (56 Patients) ^{6,107}	Severe imprecision (small sample size and wide CI)	Low
	AEs related to dry mouth/bad Taste/oral symptoms	Rate Ratio: 3.81; 95% Cl: 1.25 to 11.62; I ² = 0.0%	2 RCTs (56 Patients) ^{6,107}	Imprecision (small number of patients)	Moderate
Paroxetine (class: SSRI) vs. Pill	Dropouts	RR: 0.71; 95% CI: 0.50 to 1.02; I ² =N/A	1 RCT (322 Patients) ¹⁵	Severe imprecision (small sample size and wide CI)	Low
Placebo	Dropouts due to AEs	RR: 4.28; 95% CI: 0.94 to 19.51; I ² =N/A	1 RCT (322 Patients) ¹⁵	Severe imprecision (small sample size and wide CI)	Low
	Any AEs	Rate Ratio: 1.85; 95% Cl: 1.45 to 2.35; I ² =N/A	1 RCT (210 Patients) ¹⁵	Imprecision (small sample size)	Moderate
	AEs related to Abdominal/GI/A ppetite	Rate Ratio: 3.49; 95% CI: 0.97 to 12.51; I ² =N/A	1 RCT (322 Patients) ¹⁵	Severe imprecision (small sample size and wide CI)	Low
	AEs related to Behavior Change	Rate Ratio: 2.16; 95% CI: 1.06 to 4.40; I ² =N/A	1 RCT (322 Patients) ¹⁵	Severe imprecision (small sample size and wide CI)	Low
	AEs related to Cold/Infection/ Allergies	Rate Ratio: 2.00; 95% CI: 1.39 to 2.89; I ² =N/A	1 RCT (274 Patients) ¹⁵	Imprecision (small sample size)	Moderate
	AEs related to Difficulties Sleeping	Rate Ratio: 6.17; 95% CI: 3.58 to 10.63; I ² =N/A	1 RCT (157 Patients) ¹⁵	Imprecision (small sample size)	Moderate
	AEs related to Fatigue/Somnol ence	Rate Ratio: 1.52; 95% CI: 0.76 to 3.03; I ² =N/A	1 RCT (320 Patients) ¹⁵	Severe imprecision (small sample size and wide CI)	Low
Sertraline (class: SSRI) vs. Pill Placebo	Dropouts	RR: 0.73; 95% CI: 0.38 to 1.42; I ² =0.0%	2 RCTs (231 Patients)	Methodological limitations, severe imprecision (small sample size and wide CIs)	Insufficient
	Dropouts due to AEs	RR: 1.33; 95% CI: 0.36 to 5.00; I ² =N/A	1 RCT (209 Patients) 17-23	Severe imprecision (small sample size and wide CI)	Low
	Any AEs	Rate Ratio: 1.2 95% CI: 0.94 to 1.55; I ² =50.1%	2 RCTs (231 Patients) ^{12,17-23}	Methodological limitations, severe imprecision (small sample size and wide CIs)	Insufficient

Comparison	Outcome	Conclusion	Study design and sample size ¹	Factors that affect the quality of evidence ²	Overall quality of evidence
	AEs related to Abdominal/GI/A ppetite	Rate Ratio: 0.88; 95% Cl: 0.50 to 1.53; I ² =78.6%	2 RCTs (231 Patients) ^{12,17-23}	Severe imprecision (small sample size and wide CI)	Low
	AEs related to Behavior Change	Rate Ratio: 1.57; 95% Cl: 0.88 to 2.81; I ² =0.00%	2 RCTs (231 Patients) ^{12,17-}	Severe imprecision (small sample size and wide CI)	Low
	AEs related to Cold/Infection/ Allergies	Rate Ratio: 0.86; 95% Cl: 0.49 to 1.51; I ² =N/A	1 RCT (209 Patients) ¹⁷⁻²³	Severe imprecision (small sample size and wide CI)	Low
	AEs related to Difficulties Sleeping	Rate Ratio: 1.94; 95% Cl: 0.72 to 5.27; I ² =N/A	1 RCT (209 Patients) ¹⁷⁻²³	Severe imprecision (small sample size and wide CI)	Low
	AEs related to Fatigue/Somnol ence	Rate Ratio: 1.68; 95% Cl: 0.76 to 3.74; l ² =0.0%	2 RCTs (231 Patients) ^{12,17-}	Severe imprecision (small sample size and wide CI)	Low
	AEs related to Headache/Dizz y/Vision	Rate Ratio: 1.29; 95% Cl: 0.59 to 2.85; I ² =72.6%	2 RCTs (231 Patients) ^{12,17-}	Severe imprecision (small sample size and wide CI)	Low
	AEs related to Accidental Injury	Rate Ratio: 2.29; 95% CI: 0.26 to 20.45; I ² =N/A	1 RCT (209 patients) ¹⁷⁻²³	Severe imprecision (small sample size and wide CI)	Low
	AEs related to Suicide/Ideatio n/Self- Harm	0 case in each group	1 RCT (209 patients) ¹⁷⁻²³	No data	Insufficient
	AEs related to dry mouth/bad Taste/oral symptoms	Rate Ratio: 2.0; 95% CI: 0.50 to 8.0; I ² =N/A	1 RCT (22 patients) ¹²	Severe imprecision (small sample size and wide CI)	Low
Venlafaxine (class: SNRI) vs. Pill	Dropouts	RR: 0.84; 95% CI: 0.65 to 1.09; I ² =0.0%	2 RCTs (610 Patients) ^{13,8}	Imprecision (wide CIs)	Moderate
Placebo	Dropouts due to AEs	RR: 0.78; 95% CI: 0.36 to 1.66; I ² =64.9%	2 RCTs (610 Patients) ^{8,13}	Imprecision (wide CIs), inconsistency	Low
	Any AEs	Rate Ratio: 1.13; 95% CI: 0.98 to 1.31; I ² =97.5%	2 RCTs (610 Patients) ^{8,13}	Imprecision (wide CIs), inconsistency	Low
	AEs related to Abdominal/GI/A	Rate Ratio: 1.92; 95% CI: 1.44 to 2.57;	2 RCTs (610 Patients) ^{8,13}	Inconsistency	Moderate

Comparison	Outcome	Conclusion	Study design and sample size ¹	Factors that affect the quality of evidence ²	Overall quality of evidence
	ppetite	l ² =88.8%			
	AEs related to Behavior Change	Rate Ratio 1.43; 95% Cl: 0.60 to 3.39; I ² =N/A	1 RCT (290 Patients) ⁸	Severe imprecision (small sample size and wide CI)	Low
	AEs related to Cold/Infection/ Allergies	Rate Ratio: 0.87; 95% CI: 0.57 to 1.32; I ² = 91.4%	2 RCTs (610 Patients) ^{8,13}	Severe imprecision (small sample size and wide CI), inconsistency	Insufficient
	AEs related to Fatigue/Somnol ence	Rate Ratio: 2.14; 95% CI: 1.13 to 4.07; I ² =N/A	1 RCT (290 Patients) ⁸	Imprecision (small sample size)	Moderate
	AEs related to Headache/Dizz y/Vision	Rate Ratio: 0.67; 95% CI: 0.44 to 1.01; I ² =N/A	1 RCT (320 Patients) ¹³	Severe imprecision (small sample size and wide CI)	Low
	AEs related to Suicide/Ideatio n/Self-harm	Rate Ratio: 4.29; 95% CI: 0.48 to 38.34; I ² =N/A	1 RCT (290 Patients) ⁸	Severe imprecision (small sample size and wide CI)	Low
	AEs related to Accidental Injury	Rate Ratio: 1.16; 95% CI: 0.58 to 2.29; I ² =N/A	1 RCT (320 Patients) ¹³	Severe imprecision (small sample size and wide CI)	Low
Medications versus i as usual, and combin			BT versus waitlisting/no tre	atment, CBT versus attention cor	trol/treatment
TCA vs. SSRI	Dropouts	RR: 0.56; 95% CI: 0.06 to 5.14; I ² =N/A	1 RCT (19 Patients) ⁴	Severe imprecision (small sample size and wide CI)	Low
	Any AEs	Rate Ratio: 6.90; 95% CI: 2.10 to 22.98; I ² =N/A	1 RCT (19 Patients) ⁴	Severe imprecision (small sample size and wide CI)	Low
Clomipramine (class: TCA) vs. Fluoxetine	Dropouts	RR: 0.56; 95% CI: 0.06 to 5.14; I ² =N/A	1 RCT (19 Patients) ⁴	Severe imprecision (small sample size and wide CI)	Low
(class: SSRI)	Any AEs	Rate Ratio: 6.90; 95% CI: 2.10 to 22.98; I ² =N/A	1 RCT (19 Patients) ⁴	Severe imprecision (small sample size and wide CI)	Low
Sertraline (class: SSRI) vs Paroxetine (class: SSRI)	Any AEs	Rate Ratio: 5.00; 95% CI 0.31 to 79.94; I ² =N/A	1 RCT (19 patients) ⁴	Severe imprecision (small sample size and wide CI)	Low
Fluoxetine (class: SSRI) vs. CBT	Dropouts	RR: 1.26; 95% CI: 0.61 to 2.58; I ² =N/A	1 RCT (102 Patients) ²⁴	Severe imprecision (small sample size and wide CI)	Low

Comparison	Outcome	Conclusion	Study design and sample size ¹	Factors that affect the quality of evidence ²	Overall quality of evidence
Sertraline (class: SSRI) vs CBT	Dropouts	RR: 2.79; 95% CI: 1.12 to 6.91; I ² =N/A	1 RCT (272 Patients) ¹⁷⁻²³	Methodological limitations, imprecision (small sample size)	Low
	Dropouts due to AEs	RR: 15.67; 95% CI: 0.90 to 271.71; I ² =N/A	1 RCT (272 Patients) ¹⁷⁻²³	Methodological limitations, severe imprecision (small sample size and wide CI)	Insufficient
	Any AEs	Rate Ratio: 1.39; 95% CI: 1.09 to 1.77; I ² =N/A	1 RCT (272 Patients) ¹⁷⁻²³	Methodological limitations, imprecision (small sample size)	Low
	AEs related to Abdominal/GI/A ppetite	Rate Ratio: 0.71; 95% CI: 0.41 to 1.20; I ² =0.0%	2 RCT (274 Patients) ¹⁷⁻	Methodological limitations, severe imprecision (small sample size and wide CI)	Insufficient
	AEs related to Behavior Change	Rate Ratio: 2.09; 95% Cl: 1.17 to 3.74; I ² =0.0%	2 RCT (321 Patients) ¹⁶⁻²³	Methodological limitations, imprecision (small sample size)	Low
	AEs related to Cold/Infection/ Allergies	Rate Ratio: 0.64; 95% Cl: 0.41 to 1.01; I ² =N/A	1 RCT (272 Patients) ¹⁷⁻²³	Severe imprecision (small sample size and wide CI)	Low
	AEs related to Difficulties sleeping	Rate Ratio: 4.44; 95% CI: 1.50 to 13.20; I ² =N/A	1 RCT (272 Patients) ¹⁷⁻²³	Imprecision (small sample size)	Moderate
	AEs related to Headache/Dizz y/Vision	Rate Ratio: 1.83; 95% CI: 0.90 to 3.72; I ² =N/A	1 RCT (272 Patients) ¹⁷⁻²³	Severe imprecision (small sample size and wide CI)	Low
	AEs related to Accidental Injury	Rate Ratio: 1.05; 95% CI: 0.26 to 4.18; I ² =N/A	1 RCT (272 Patients) ¹⁷⁻²³	Severe imprecision (small sample size and wide CI)	Low
	AEs related to Suicide/Ideatio n/Self-harm	0 events	1 RCT (272 Patients) ¹⁷⁻²³	No data	Insufficient
CBT vs. Pill Placebo	Dropouts	RR: 0.53; 95% CI: 0.30 to 0.95; I ² =74.4 %	2 RCTs (311 Patients) ¹⁷⁻²⁴	Severe imprecision (small sample size and wide CI)	Low
	Dropouts due to AEs	RR: 0.08; 95% CI: 0.00 to 1.50; I ² =N/A	1 RCT (215 Patients) ¹⁷⁻²³	Severe imprecision (small sample size and wide CI)	Low
	Any AEs	Rate Ratio: 0.97; 95% CI: 0.71 to 1.3; I ² =N/A	1 RCT (215 Patients) ¹⁷⁻²³	Severe imprecision (small sample size and wide CI)	Low

Comparison	Outcome	Conclusion	Study design and sample size ¹	Factors that affect the quality of evidence ²	Overall quality of evidence
	AEs related to Abdominal/GI/A ppetite	Rate Ratio: 0.84; 95% Cl: 0.44 to 1.61; I ² =N/A	1 RCT (215 Patients) ¹⁷⁻²³	Severe imprecision (small sample size and wide CI)	Low
	AEs related to Behavior Change	Rate Ratio: 0.72; 95% Cl: 0.35 to 1.47; I ² =N/A	1 RCT (215 Patients) ¹⁷⁻²³	Severe imprecision (small sample size and wide CI)	Low
	AEs related to Cold/Infection/ Allergies	Rate Ratio: 1.34; 95% CI: 0.80 to 2.25; I ² =N/A	1 RCT (215 Patients) ¹⁷⁻²³	Severe imprecision (small sample size and wide CI)	Low
	AEs related to Difficulties Sleeping	Rate Ratio: 0.44; 95% Cl: 0.12 to 1.63; I ² =N/A	1 RCT (215 Patients) ¹⁷⁻²³	Severe imprecision (small sample size and wide CI)	Low
	AEs related to Headache/Dizz y/Vision	Rate Ratio: 1.09; 95% Cl: 0.41 to 2.92; I ² =N/A	1 RCT (215 Patients) ¹⁷⁻²³	Severe imprecision (small sample size and wide CI)	Low
	AEs related to Suicide/Ideatio n/Self-harm	Rate Ratio: 2.73; 95% CI: 0.32 to 23.40; I ² =N/A	1 RCT (215 Patients) ¹⁷⁻²³	Severe imprecision (small sample size and wide CI)	Low
	AEs related to Accidental Injury	Rate Ratio: 2.19; 95% Cl: 0.24 to 19.57; I ² =N/A	1 RCT (215 Patients) ¹⁷⁻²³	Severe imprecision (small sample size and wide CI)	Low
CBT vs. Waitlisting or No Treatment	Dropouts	RR: 1.19; 95% CI: 0.81 to 1.73; I ² =14.52 %	29 RCTs (1345 Patients) ²⁶⁻ 29,33,34,37-39,44- 46,51,52,54,56,64,66,67,73- 77,79,80,84,85	Methodological limitations, imprecision (wide CI)	Low
	Dropouts due to AEs	RR: 0.31; 95% CI: 0.12 to 0.79; I ² =NA	1 RCT (125 Patients) 43	Methodological limitations, imprecision (small sample size)	Low
CBT vs. Attention Control or Treatment As Usual	Dropouts	RR: 0.87; 95% CI: 0.65 to 1.16 I ² =0.0%	16 RCTs and 1 non- randomized comparative study (1053 Patients) ^{56,62,86,87,89-92,94-} 96,98,100,102-105	Methodological limitations, imprecision (wide CI)	Low
CBT+ Sertraline (class: SSRI) vs. CBT	Dropouts	RR: 1.99; 95% CI: 0.77 to 5.14; I ² =N/A	1 RCT and 1 non- randomized comparative study (327 patients) ¹⁷⁻	Severe imprecision (small sample size and wide CIs)	Low

Comparison	Outcome	Conclusion	Study design and sample size ¹	Factors that affect the quality of evidence ²	Overall quality of evidence
	Dropouts due to AEs	RR: 2.98; 95% CI: 0.12 to 72.50; I ² =N/A	1 RCT (279 patients) ¹⁷⁻²³	Severe imprecision (small sample size and wide CIs)	Low
	Any AEs	Rate Ratio:1.67; 95% CI: 1.32 to 2.07 I ² =N/A	1 RCT (279 Patients) ¹⁷⁻²³	Severe imprecision (small sample size and wide CIs)	Low
	AEs related to Abdominal/GI/A ppetite	Rate Ratio: 1.42; 95% CI: 0.84 to 2.42; I ² =N/A	1 RCT (279 Patients) ¹⁷⁻²³	Severe imprecision (small sample size and wide CIs)	Low
	AEs related to Behavior Change	Rate Ratio: 3.80; 95% CI: 2.23 to 6.48; I ² =N/A	1 RCT (279 Patients) ¹⁷⁻²³	Imprecision (small sample size)	Moderate
	AEs related to Cold/Infection/ Allergies	Rate Ratio: 0.95; 95% CI: 0.64 to 1.42; I ² =N/A	1 RCT (279 Patients) ¹⁷⁻²³	Severe imprecision (small sample size and wide CIs)	Low
	AEs related to Difficulties Sleeping	Rate Ratio: 3.23; 95% CI: 1.05 to 9.90; I ² =N/A	1 RCT (279 Patients) ¹⁷⁻²³	Severe imprecision (small sample size and wide CIs)	Low
	AEs related to Headache/Dizz y/Vision	Rate Ratio: 1.49; 95% CI: 0.72 to 3.09; I ² =N/A	1 RCT (279 Patients) ¹⁷⁻²³	Severe imprecision (small sample size and wide CIs)	Low
	AEs related to Suicide/Ideatio n/Self-harm	Rate Ratio: 0.99; 95% Cl: 0.29 to 3.43; I ² =N/A	1 RCT (279 Patients) ¹⁷⁻²³	Severe imprecision (small sample size and wide CIs)	Low
	AEs related to Accidental Injury	Rate Ratio: 1.00; 95% CI: 0.25 to 3.8; I ² =N/A	1 RCT (279 Patients) ¹⁷⁻²³	Severe imprecision (small sample size and wide CIs)	Low
CBT+ Sertraline (class: SSRI) vs.	Dropouts	RR: 0.71; 95% CI: 0.35 to 1.45; I ² =N/A	1 RCT (273 Patients) ¹⁷⁻²³	Severe imprecision (small sample size and wide CIs)	Low
Sertraline (class: SSRI)	Dropouts due to AEs	RR: 0.14; 95% CI: 0.02 to 1.09; I ² =N/A	1 RCT (273 Patients) ¹⁷⁻²³	Severe imprecision (small sample size and wide CIs)	Low
	Any AEs	Rate Ratio: 1.2; 95% CI: 0.97 to 1.45; I ² =N/A	1 RCT (273 Patients) ¹⁷⁻²³	Severe imprecision (small sample size and wide CIs)	Low
	AEs related to Abdominal/GI/A ppetite	Rate Ratio: 1.01; 95% Cl: 0.62 to 1.65; I ² =N/A	1 RCT (273 Patients) ¹⁷⁻²³	Severe imprecision (small sample size and wide CIs)	Low
	AEs related to	Rate Ratio: 1.82; 95%	1 RCT (273 Patients) ¹⁷⁻²³	Imprecision (small sample size)	Moderate

Comparison	Outcome	Conclusion	Study design and sample size ¹	Factors that affect the quality of evidence ²	Overall quality of evidence
	Behavior Change	CI: 1.20 to 2.75; I ² =N/A			
	AEs related to Cold/infection/A llergies	Rate Ratio: 1.49; 95% Cl: 0.94 to 2.35; l ² =N/A	1 RCT (273 Patients) ¹⁷⁻²³	Severe imprecision (small sample size and wide CIs)	Low
	AEs related to Difficulties Sleeping	Rate Ratio: 0.73; 95% Cl: 0.35 to 1.50; I ² =N/A	1 RCT (273 Patients) ¹⁷⁻²³	Severe imprecision (small sample size and wide CIs)	Low
	AEs related to Fatigue/Somnol ence	Rate Ratio: 0.20; 95% CI: 0.06 to 0.71; I ² =N/A	1 RCT (273 Patients) ¹⁷⁻²³	Imprecision (small sample size)	Moderate
	AEs related to Headache/Dizz y/Vision	Rate Ratio: 0.81; 95% Cl: 0.43 to 1.53; I ² =N/A	1 RCT (273 Patients) ¹⁷⁻²³	Severe imprecision (small sample size and wide CI)	Low
	AEs related to Suicide/Ideatio n/Self-harm	0 case in each group	1 RCT (273 Patients) ¹⁷⁻²³	No data	Insufficient
	AEs related to Accidental Injury	Rate Ratio: 0.95; 95% CI: 0.24 to 3.80; I ² =N/A	1 RCT (273 Patients) ¹⁷⁻²³	Severe imprecision (small sample size and wide CI)	Low
CBT+ Imipramine (class: TCA) vs. CBT	Dropouts	RR: 0.80; 95% CI: 0.34 to 1.89; I ² =N/A	1 RCT (63 Patients) ¹⁰⁶	Severe imprecision (small sample size and wide CI)	Low
CBT+ Fluoxetine (class: SSRI) vs. CBT	Dropouts	RR: 1.54; 95% CI: 0.6 to 3.88; I ² =N/A	1 RCT(41 Patients) ¹⁰⁸	Severe imprecision (small sample size and wide CI)	Low

AE: adverse event, CBT: cognitive behavioral therapy, CI: confidence interval, GI: gastrointestinal, N/A: not applicable, RCT: randomized controlled trial, RR: relative risk, SNRI: serotonin–norepinephrine reuptake inhibitor, SMD: standardized mean difference, SSRI: selective serotonin reuptake inhibitor, TCA: tricyclic antidepressants

1 The sample size includes the number of patients from each comparison.

² Only QOE domains that led to rating down QOE are reported in this column. Domains that are not reported were satisfactory.

eTable 31. Subgroup analysis: age

Subgroup	Comparison	Outcome	Subgroup variable	Conclusion
Age	CBT vs. Attention Control or Treatment as Usual	Primary Anxiety, Child report	7-12 years	SMD: -1.05; 95% CI: -1.99 to - 0.11; I ² = N/A ⁹⁷
			13-18 years	SMD: -1.04; 95% CI: -1.65 to - 0.42; I ² = 60.7% 86,96
	CBT vs. Waitlisting or No Treatment	Primary Anxiety, Clinician report	7-12 years	SMD: -0.82; 95% CI: -1.34 to - 0.30; I ² = 58.9% ^{37,40}
			13-18 years	SMD: -1.19; 95% CI: -1.87 to - 0.52; I ² = 0.0% ^{28,60}
		Primary Anxiety, Child report	7-12 years	SMD: -0.37; 95% CI: -1.17 to 0.43; $I^2 = 0.0\%^{37,40,55}$
			13-18 years	SMD: -1.22; 95% CI: -1.89 to - 0.55; I ² = 0.0% ^{28,60}

eTable 32. Subgroup analysis: comorbidity

Subgroup	Comparison	Outcome	Subgroup variable	Conclusion
Comorbidity	CBT vs. Attention Control or Treatment as Usual	Primary Anxiety, Child report	Comorbidity	SMD: -0.31; 95% CI: -0.84 to 0.23; I ² = N/A ⁹⁵
			No Comorbidity	SMD: -0.53; 95% CI: -1.49 to 0.44; $I^2 = 74.7\%^{91,94,96,104}$
	CBT vs. Waitlisting or No Treatment	Primary Anxiety, Clinician report	Comorbidity	SMD: -1.25; 95% CI: -1.79 to -0.70; I ² = 93.2% S4,85
			No Comorbidity	SMD: -0.83; 95% CI: -1.85 to 0.20; I ² = 88.8% ^{27,28,35,37,40,43,45,78,79,82,83,131}
		Primary Anxiety, Child report	Comorbidity	SMD: -0.85; 95% CI: -2.82 to 1.12; I ² = 90.0% ^{33,53,67,85}
			No Comorbidity	SMD: -0.42; 95% CI: -0.78 to -0.07; I ² = 74.4% ^{27,28,35,37} - 40,43,45,47,48,78,79,82,83,131
		Primary Anxiety, Parent report	Comorbidity	SMD: -1.82; 95% CI: -4.44 to 0.80; I ² = 0.90.5% ^{33,53,67,85}
			No Comorbidity	SMD: -0.63; 95% CI: -1.15 to -0.12; I ² = 76.7% ^{27,37-39,45,47,48,78,79,82,83}
		Response	Comorbidity	RR: 12.69; 95% CI: 0.81 to 198.10; I ² = N/A ⁵³
			No Comorbidity	RR: 10.16; 95% CI: 2.98 to 34.66; I ² =0.0% ^{38,39,45,48,131}
	Fluvoxamine vs. Pill Placebo	Primary Anxiety, Clinician report	Comorbidity	SMD: -0.30; 95% CI: -1.11 to 0.51; I ² = N/A ¹
ODT	Charles and Market	Landing to the Control of the Contro	No Comorbidity	SMD: -1.11; 95% CI: -1.49 to -0.74; I ² = N/A ⁹

eTable 33. Subgroup analysis: ADHD

Subgroup	Comparison	Outcome	Subgroup variable	Conclusion
ADHD	Fluvoxamine vs. Pill Placebo	Primary Anxiety, Clinician	ADHD	SMD: -0.30; 95% CI: -1.11 to 0.51; I ² = N/A ¹
		report	No ADHD	SMD: -1.11; 95% CI: -1.49 to -0.74; I ² = N/A ⁹

ADHD: attention deficit hyperactivity disorder, CI: confidence interval, N/A: not applicable, SMD: standardized mean difference

eTable 34. Subgroup analysis: autism

Subgroup	Comparison	Outcome	Subgroup variable	Conclusion
		Primary Anxiety, Clinician	Autism	SMD: -1.25; 95% CI: -1.79 to -0.70; I ² = 93.2% ^{85,132}
		report	No Autism	SMD: -0.83; 95% CI: -1.85 to 0.20; I ² = 88.8% ^{27,28,35,37,40,45,78,79,82}
	CBT vs. Waitlisting or No Treatment	Drimony Appliety Child	Autism	SMD: -0.85; 95% CI: -2.82 to 1.12; I ² = 90.0% ^{33,53,67,85}
Autism		Primary Anxiety, Child report	No Autism	SMD: -0.42; 95% CI: -0.78 to -0.07; $I_{-0.43,45,47,48,78,79,82,83,131}^{2}$
		Primary Anxiety, Parent report	Autism	SMD: -1.82; 95% CI: -4.44 to 0.80; I ² = 90.5% 33,53,67,85
			No Autism	SMD: -0.62; 95% CI: -1.14 to -0.10; I ² =74.4% ^{27,33,37-39,45,47,48,78,79,82,83}
			Autism	RR: 12.69; 95% CI: 0.81 to 198.10; I ² = N/A ⁵³
		Response	No Autism	RR: 9.91; 95% CI: 2.25 to 43.65; $I^2 = 0.0\%^{38,39,45,48,131}$

eTable 35. Subgroup analysis: school refusal

Subgroup	Comparison	Outcome	Subgroup variable	Conclusion
School Refusal	CBT vs. Attention Control or	Primary Anxiety, Child	School Refusal	SMD: -0.31; 95% CI: -0.84 to 0.23; I ² = N/A ⁹⁵
	1	report	No School Refusal	SMD: -0.53; 95% CI: -1.49 to 0.44; $I^2 = 74.7\%^{91,94,96,104}$

eTable 36. Subgroup analysis: diagnosis

Subgroup	Comparison	Outcome	Subgroup variable	Conclusion
			Panic Disorder	SMD: -0.97; 95% CI: -1.79 to - 0.15; I ² = N/A ⁹⁹
		Primary Anxiety, Clinician report	Social Anxiety Disorder	SMD: -0.44; 95% CI: -1.95 to 1.08 ; $l^2 = 73.9\%^{69,89,104}$
			Specific Phobias	SMD: -0.00; 95% CI: -0.36 to 0.35; $l^2 = 87.8\%$ ^{88,102}
	CBT vs. Attention Control or Treatment as Usual	Primary Anxiety, Child report	Panic Disorder	SMD: -0.24; 95% CI: -1.02 to 0.53; I ² = N/A ⁹⁹
		Frimary Anxiety, Crilia report	Social Anxiety Disorder	SMD: -0.70; 95% CI: -1.34 to - 0.05; I ² = 66.4% ^{69,91,96,101,104}
		Primary Anxiety, Parent	Social Anxiety Disorder	SMD: -0.65; 95% CI: -2.67 to 1.38; $l^2 = 90.3\%^{69,89,96,104}$
		report	Specific Phobias	SMD: 0.11; 95% CI: -0.45 to 0.68; $I^2 = N/A^{102}$
	CBT vs. Waitlisting or No Treatment	Primary Anxiety, Clinician report	Generalized Anxiety	SMD: -2.42; 95% CI: -3.23 to - 1.62; I ² = N/A ⁴⁵
Diagnosis			Panic Disorder	SMD: -1.09; 95% CI: -1.71 to - 0.47; I ² = N/A ⁴¹
			Social Anxiety Disorder	SMD: -1.59; 95% CI: -2.38 to - 0.80; l^2 = 81.0% ^{28,37,40,44,51,54,60,64,71,77,133}
			Specific Phobias	SMD: -1.01; 95% CI: -1.35 to - 0.68; I ² = 83.2% ^{57,62}
			Generalized Anxiety	SMD: -0.30; 95% CI: -0.91 to 0.31; $l^2 = N/A^{45}$
			Separation Anxiety	SMD: -0.29; 95% CI: -0.89 to 0.32; $l^2 = N/A^{74}$
		Primary Anxiety, Child report	Social Anxiety Disorder	SMD: -1.21; 95% CI: -1.91 to - 0.52; l^2 = 87.4% ^{28,37,40,44,51,54,60,61,64,71,77,133}
			Specific Phobias	SMD: -0.08; 95% CI: -0.93 to 0.77; I ² = 9.4% ^{50,62,63,134}
		Primary Anxiety, Parent	Generalized Anxiety	SMD: -0.14; 95% CI: -0.75 to 0.47; I ² = N/A ⁴⁵
		report	Separation Anxiety	SMD: -1.27; 95% CI: -1.90 to -

Subgroup	Comparison	Outcome	Subgroup variable	Conclusion
				$0.65; I^2 = 50.0\%^{25,74}$
			Social Anxiety Disorder	SMD: -0.89; 95% CI: -1.66 to - 0.13; I ² = 72.9% ^{37,51,61,64,135}
			Specific Phobias	SMD: -0.83; 95% CI: -1.45 to - 0.21; I ² = N/A ⁵⁷
		Pamingian	Generalized Anxiety	RR: 7.67; 95% CI: 0.42 to 139.83; I ² = N/A ⁴⁵
		Remission	Social Anxiety Disorder	RR: 11.38; 95% CI: 1.56 to 83.22; I ² = 0.0% ^{42,61}
			Generalized Anxiety	RR: 20.81; 95% CI: 1.29 to 335.97; I ² = N/A ⁴⁵
		Response	Social Anxiety Disorder	RR: 8.42; 95% CI: 3.88 to 18.25; $I^2 = 0.0\%^{44,51,64,77,133}$
			Specific Phobias	RR: 22.67; 95% CI: 3.24 to 158.60; I ² = N/A ⁶²
	Venlafaxine vs. Pill Placebo	Primary Anxiety, Child report	Generalized Anxiety	SMD: -0.52; 95% CI: -0.84 to - 0.19; I ² = N/A ¹³
			Social Anxiety Disorder	SMD: -0.47; 95% CI: -0.70 to - 0.24; I ² = N/A ⁸

eTable 37. Subgroup analysis: treatment settings

Subgroup	Comparison	outcome	Subgroup variable	Conclusion
	CBT vs. Attention Control or Treatment as Usual	Primary Anxiety, Clinician report	Mental Health Clinic	SMD: -0.11; 95% CI: -0.55 to 0.33; I ² = 55.2% 88-90,93,98,102
			School	SMD: -0.24; 95% CI: -2.46 to 1.98; I ² = 84.7% ^{69,87,104}
		Primary Anxiety, Child report	Mental Health Clinic	SMD: -0.32; 95% CI: -0.66 to 0.01; I ² = 54.2% 90-93,95,99,100,105,128
			School	SMD: -0.49; 95% CI: -1.16 to 0.17; I ² = 66.2% ^{33,69,87,101,104}
		Primary Anxiety, Parent report	Mental Health Clinic	SMD: 0.08; 95% CI: -0.20 to 0.37; I ² = 0.0% 89,90,92,93,102,105
			School	SMD: -0.68; 95% CI: -2.66 to 1.30; I ² = 89.6 ^{69,87,96,104}
		Remission	Mental Health Clinic	RR: 1.53; 95% CI: 1.11 to 2.11; $I^2 = 0.0\%^{90,103}$
Treatment Settings			School	RR: 2.68; 95% CI: 0.11 to 64.50; $I^2 = 64.3\%^{69,87,104}$
(School, Mental Health		Response	Mental Health Clinic	RR: 1.50; 95% CI: 1.07 to 2.11; $I^2 = 0.0\%^{90,92,93}$
Clinic, Outpatient			School	RR: 1.95; 95% CI: 0.28 to 13.39; $I^2 = 79.1\%^{87,96,104}$
primary care)	CBT vs. Waitlisting or No Treatment	Primary Anxiety, Clinician report	Mental Health Clinic	SMD: -1.07; 95% CI: -1.66 to - 0.47; I ² = 84.8% ^{27-29,35,37,40,41,43-} 46,52,54,57,58,62,64,66,76-82,84,85
			School	SMD: -1.97; 95% CI: -3.26 to - 0.68; I ² = 89.5% ^{34,49,51,60,71,133}
		Primary Anxiety, Child report	Mental Health Clinic	SMD: -0.58; 95% CI: -0.88 to - 0.28; I ² = 83.7% ^{26-30,33,35,37,38,40,43} - 45,47,48,50,52-55,61-67,74-79,82,85
			School	SMD: -1.32; 95% Cl: -2.43 to - 0.21; I ² = 91.4% ^{34,49,60,71,133}
		Primary Anxiety, Parent report	Mental Health Clinic	SMD: -0.86; 95% Cl: -1.23 to - 0.48; I ² = 81.1% ^{25-27,33,37,38,45-} 48,52,53,57,58,61,64,66,67,74,76,78,79,82,85,135
			School	SMD: -0.50; 95% CI: -1.24 to 0.24; I ² = 0.0% 34,49,51

Subgroup	Comparison	outcome	Subgroup variable	Conclusion
		Remission	Mental Health Clinic	RR: 2.78; 95% CI: 0.24 to 31.98; $I^2 = 76.1\%^{29,45,61,80}$
			School	RR: 5.74; 95% CI: 2.17 to 15.20; $I^2 = 0.0\%^{34,45}$
		Pagnongo	Mental Health Clinic	RR: 3.60; 95% CI: 1.77 to 7.32; $I^2 = 83.0\%^{44-48,52,53,62,64,76,77,80,81}$
		Response	School	RR: 14.45; 95% CI: 2.94 to 71.01; $I^2 = 0.0\%^{51,133}$
	Fluvoxamine vs. Pill Placebo	Primary Anxiety, Clinician report	Mental Health Clinic	SMD: -0.30; 95% CI: -1.11 to 0.51; I ² = N/A ¹
			Outpatient primary care	SMD: -1.11; 95% CI: -1.49 to - 0.74; I ² = N/A ⁹

eTable 38. Subgroup analysis: follow-up less than 6 months

Subgroup	Comparison	Outcome	Subgroup variable	Conclusion
	Benzodiazepine vs. Pill Placebo	Primary Anxiety, Clinician report	Less than 6 months	SMD: -0.40; 95% CI: -1.43 to 0.63; I ² =N/A ⁷
	CBT vs. Attention Control or Treatment as Usual	Primary Anxiety, Clinician report	Less than 6 months	SMD: -0.11; 95% CI: -0.52 to 0.30; I ² =49.9% ^{87-90,93,98,104}
		Primary Anxiety, Child report	Less than 6 months	SMD: -0.41; 95% CI: -0.88 to 0.07; I ² = 54.2% 87,90,93,96,100,101,104
		Primary Anxiety, Parent report	Less than 6 months	SMD: 0.16; 95% CI: -0.53 to 0.85; I ² =76.7% ^{87,89,90,98,104}
		Remission	Less than 6 months	RR: 1.52; 95% CI: 0.22 to 10.48; I ² =74.9% ^{87,90,104}
Follow up		Response	Less than 6 months	RR:1.70; 95% CI: 0.34 to 8.53; I ² =77.9% ^{87,90,104}
(less than 6 months)	CBT vs. Waitlisting or No Treatment	Primary Anxiety, Clinician report	Less than 6 months	SMD: -1.02; 95% CI: -1.65 to - 0.38; I ² =86.1% ^{29,40,45,49,57,58,62,69,71,73,133}
		Primary Anxiety, Child report	Less than 6 months	SMD: -1.43; 95% CI: -2.72 to - 0.14; I ² =94.4% ^{26,29,40,45,49,62,69,71,73,133}
		Primary Anxiety, Parent report	Less than 6 months	SMD: -0.93; 95% CI: -2.98 to 1.13; I ² =85.1% ^{26,45,49,57,58,69,73}
		Remission	Less than 6 months	RR: 4.38; 95% CI: 0.03 to 598.20; I ² =78.2% ^{29,45,69}
		Response	Less than 6 months	RR: 1.50; 95% CI: 0.71 to 3.17; I ² =N/A ¹³³
	Clonazepam vs. Pill Placebo	Primary Anxiety, Clinician report	Less than 6 months	SMD: -0.40; 95% CI: -1.43 to 0.63; I ² =N/A ⁷

eTable 39. Subgroup analysis: follow-up longer than 6 months

Subgroup	Comparison	Outcome	Subgroup variable	Conclusion
Follow up (longer than 6 months)	CBT vs. Attention Control or Treatment as Usual	Primary Anxiety, Clinician report	Longer than 6 months	SMD: -0.06; 95% CI: -0.50 to 0.38; I ² =N/A ⁸⁸
		Primary Anxiety, Child report	Longer than 6 months	SMD: -0.20; 95% CI: -0.48 to - 0.09; I ² =83.5% ⁹¹⁻⁹³
		Remission	Longer than 6 months	RR: 1.26; 95% CI: 0.99 to 1.60; I ² =N/A ¹⁰³
		Response	Longer than 6 months	RR: 1.40; 95% CI: 0.97 to 2.04; I ² =N/A ^{92,93}
	CBT vs. Waitlisting or No Treatment	Primary Anxiety, Clinician report	Longer than 6 months	SMD: -0.59; 95% CI: -1.31 to - 0.13; I ² =0.0% ^{29,49,69}
		Primary Anxiety, Child report	Longer than 6 months	SMD: -0.08; 95% CI: -0.56 to 0.39; I ² =0.0% ^{29,44,49,69}
		Primary Anxiety, Parent report	Longer than 6 months	SMD: -1.55; 95% CI: -8.38 to 5.28; I ² =96.1% 49,58,69
		Remission	Longer than 6 months	RR: 0.71; 95% CI: 0.57 to 1.03; I ² =N/A ²⁹

eReferences.

- 1. Abikoff H, McGough J, Vitiello B, et al. Sequential pharmacotherapy for children with comorbid attention-deficit/hyperactivity and anxiety disorders. *J Am Acad Child Adolesc Psychiatry*. 2005;44(5):418-427.
- 2. Black B, Uhde TW. Treatment of elective mutism with fluoxetine: a double-blind, placebo-controlled study. *J Am Acad Child Adolesc Psychiatry*. 1994;33(7):1000-1006.
- 3. Birmaher B, Axelson DA, Monk K, et al. Fluoxetine for the treatment of childhood anxiety disorders. *J Am Acad Child Adolesc Psychiatry*. 2003;42(4):415-423.
- 4. da Costa CZ, de Morais RM, Zanetta DM, et al. Comparison among clomipramine, fluoxetine, and placebo for the treatment of anxiety disorders in children and adolescents. *J Child Adolesc Psychopharmacol*. 2013;23(10):687-692.
- 5. Geller D, Donnelly C, Lopez F, et al. Atomoxetine treatment for pediatric patients with attention-deficit/hyperactivity disorder with comorbid anxiety disorder. *J Am Acad Child Adolesc Psychiatry*. 2007;46(9):1119-1127.
- 6. Gittelman K, Rachel, Klein, Donald F. School phobia: Diagnostic considerations in the light of imipramine effects. *Journal of Nervous and Mental Disease*. 1973;156(3):199-215.
- 7. Graae F, Milner J, Rizzotto L, Klein RG. Clonazepam in childhood anxiety disorders. *J Am Acad Child Adolesc Psychiatry*. 1994;33(3):372-376.
- 8. March JS, Entusah AR, Rynn M, Albano AM, Tourian KA. A Randomized controlled trial of venlafaxine ER versus placebo in pediatric social anxiety disorder. *Biol Psychiatry*. 2007;62(10):1149-1154.
- 9. Pine, D S, Walkup, et al. Fluvoxamine for the treatment of anxiety disorders in children and adolescents. *New England Journal of Medicine*. 2001;344(17):1279-1285.
- 10. Reinblatt SP, Riddle MA. Selective serotonin reuptake inhibitor-induced apathy: a pediatric case series. *J Child Adolesc Psychopharmacol.* 2006;16(1-2):227-233.
- 11. Reinblatt SP, DosReis S, Walkup JT, Riddle MA. Activation adverse events induced by the selective serotonin reuptake inhibitor fluvoxamine in children and adolescents. *J Child Adolesc Psychopharmacol*. 2009;19(2):119-126.
- 12. Rynn MA, Siqueland L, Rickels K. Placebo-controlled trial of sertraline in the treatment of children with generalized anxiety disorder. *Am J Psychiatry*. 2001;158(12):2008-2014.
- 13. Rynn MA, Riddle MA, Yeung PP, Kunz NR. Efficacy and safety of extended-release venlafaxine in the treatment of generalized anxiety disorder in children and adolescents: two placebo-controlled trials. *Am J Psychiatry*. 2007;164(2):290-300.
- 14. Strawn JR, Prakash A, Zhang Q, et al. A randomized, placebo-controlled study of duloxetine for the treatment of children and adolescents with generalized anxiety disorder. *J Am Acad Child Adolesc Psychiatry*. 2015;54(4):283-293.
- 15. Wagner, K, Berard, et al. A multicenter, randomized, double-blind, placebo-controlled trial of paroxetine in children and adolescents with social anxiety disorder. *Archives of General Psychiatry*. 2004;61(11):1153-1162.
- 16. Walkup J, Labellarte M, Riddle MA, et al. Treatment of pediatric anxiety disorders: an open-label extension of the research units on pediatric psychopharmacology anxiety study. *J Child Adolesc Psychopharmacol*. 2002;12(3):175-188.
- 17. Walkup JT, Albano AM, Piacentini J, et al. Cognitive behavioral therapy, sertraline, or a combination in childhood anxiety. *N Engl J Med.* 2008;359(26):2753-2766.
- 18. Ginsburg GS, Kendall PC, Sakolsky D, et al. Remission after acute treatment in children and adolescents with anxiety disorders: findings from the CAMS. *J Consult Clin Psychol*. 2011;79(6):806-813.
- 19. Gonzalez A, Peris TS, Vreeland A, et al. Parental anxiety as a predictor of medication and CBT response for anxious youth. *Child Psychiatry Hum Dev.* 2015;46(1):84-93.
- 20. Keeton CP, Ginsburg GS, Drake KL, et al. Benefits of child-focused anxiety treatments for parents and family functioning. *Depress Anxiety*. 2013;30(9):865-872.
- 21. Nail, Jennifer E, Christofferson, et al. Academic impairment and impact of treatments among youth with anxiety disorders. *Child & Youth Care Forum.* 2015;44(3):327-342.
- 22. Piacentini J, Bennett S, Compton SN, et al. 24- and 36-week outcomes for the Child/Adolescent Anxiety Multimodal Study (CAMS). *J Am Acad Child Adolesc Psychiatry*. 2014;53(3):297-310.
- 23. Rynn MA, Walkup JT, Compton SN, et al. Child/Adolescent anxiety multimodal study: evaluating safety. *J Am Acad Child Adolesc Psychiatry*. 2015;54(3):180-190.

- 24. Beidel DC, Turner SM, Sallee FR, Ammerman RT, Crosby LA, Pathak S. SET-C versus fluoxetine in the treatment of childhood social phobia. *J Am Acad Child Adolesc Psychiatry*. 2007;46(12):1622-1632.
- 25. Abbasi, Z, Amiri, S, Talebi, H. The effective comparison between modular cognitive behavioral therapy (MCBT) and child-parent relationship training (CPRT) in children with separation anxiety symptoms. *Soc Sci.* 2016;11(6):890-902.
- 26. Afshari A, Neshat-Doost HT, Maracy MR, Ahmady MK, Amiri S. The effective comparison between emotion-focused cognitive behavioral group therapy and cognitive behavioral group therapy in children with separation anxiety disorder. *J Res Med Sci.* 2014;19(3):221-227.
- 27. Arendt K, Thastum M, Hougaard E. Efficacy of a Danish version of the Cool Kids program: a randomized wait-list controlled trial. *Acta Psychiat Scand.* 2015;133(2):109-121.
- 28. Baer S, Garland EJ. Pilot study of community-based cognitive behavioral group therapy for adolescents with social phobia. *J Am Acad Child Adolesc Psychiatry*. 2005;44(3):258-264.
- 29. Barrett PM, Dadds MR, Rapee RM. Family treatment of childhood anxiety: a controlled trial. *J Consult Clin Psychol.* 1996;64(2):333-342.
- 30. Barrett PM. Evaluation of cognitive-behavioral group treatments for childhood anxiety disorders. *J Clin Child Psychol.* 1998;27(4):459-468.
- 31. Bodden DH, Dirksen CD, Bogels SM, et al. Costs and cost-effectiveness of family CBT versus individual CBT in clinically anxious children. *Clin.* 2008;13(4):543-564.
- 32. Bodden DH, Bogels SM, Nauta MH, et al. Child versus family cognitive-behavioral therapy in clinically anxious youth: an efficacy and partial effectiveness study. *J Am Acad Child Adolesc Psychiatry*. 2008;47(12):1384-1394.
- 33. Chalfant AM, Rapee R, Carroll L. Treating anxiety disorders in children with high functioning autism spectrum disorders: a controlled trial. *J Autism Dev Disord*. 2007;37(10):1842-1857.
- 34. Chiu AW, Langer DA, McLeod BD, et al. Effectiveness of modular CBT for child anxiety in elementary schools. *Sch.* 2013;28(2):141-153.
- 35. Cobham VE. Do anxiety-disordered children need to come into the clinic for efficacious treatment? *J Consult Clin Psychol.* 2012;80(3):465-476.
- 36. Dewis LM, Kirkby KC, Martin F, Daniels BA, Gilroy LJ, Menzies RG. Computer-aided vicarious exposure versus live graded exposure for spider phobia in children. *J Behav Ther Exp Psychiatry*. 2001;32(1):17-27.
- 37. Donovan CL, Cobham V, Waters AM, Occhipinti S. Intensive group-based CBT for child social phobia: a pilot study. *Behav Ther*. 2015;46(3):350-364.
- 38. Flannery S, E C, Kendall, P C. Group and individual cognitive-behavioral treatments for youth with anxiety disorders: A randomized clinical trial. *Cognitive Therapy and Research.* 2000;24(3):251-278.
- 39. Flannery S, E, Choudhury, M S, Kendall, P C. Group and individual cognitive-behavioral treatments for youth with anxiety disorders: 1-Year follow-up. *Cognitive Therapy and Research*. 2005;29(2):253-259.
- 40. Gallagher HM, Rabian BA, McCloskey MS. A brief group cognitive-behavioral intervention for social phobia in childhood. *J Anxiety Disord*. 2004;18(4):459-479.
- 41. Gallo KP, Chan PT, Buzzella BA, Whitton SW, Pincus DB. The impact of an 8-day intensive treatment for adolescent panic disorder and agoraphobia on comorbid diagnoses. *Behav Ther.* 2012;43(1):153-159.
- 42. Gil B, F, Hernandez G, L. [Cognitive-behavioural treatment in Mexican children with social phobia]. *Anuario de Psicologia*. 2009;40(1):89-104.
- 43. Hancock KM, Swain J, Hainsworth CJ, Dixon AL, Koo S, Munro K. Acceptance and Commitment Therapy versus Cognitive Behavior Therapy for Children With Anxiety: Outcomes of a Randomized Controlled Trial. *J Clin Child Adolesc Psychol*. 2016:1-16.
- 44. Hayward C, Varady S, Albano AM, Thienemann M, Henderson L, Schatzberg AF. Cognitive-behavioral group therapy for social phobia in female adolescents: results of a pilot study. *J Am Acad Child Adolesc Psychiatry*. 2000;39(6):721-726.
- 45. Holmes MC, Donovan CL, Farrell LJ, March S. The efficacy of a group-based, disorder-specific treatment program for childhood GAD--a randomized controlled trial. *Behav Res Ther*. 2014;61:122-135.
- 46. Hirshfeld-Becker DR, Masek B, Henin A, et al. Cognitive behavioral therapy for 4- to 7-year-old children with anxiety disorders: a randomized clinical trial. *J Consult Clin Psychol*. 2010;78(4):498-510.
- 47. Kendall, P.C. Treating anxiety disorders in children: results of a randomized clinical trial. *Annual Progress in Child Psychiatry and Child Development*. 1995.
- 48. Kendall PC, Flannery-Schroeder E, Panichelli-Mindel SM, Southam-Gerow M, Henin A, Warman M. Therapy for youths with anxiety disorders: a second randomized clinical trial. *J Consult Clin Psychol*. 1997;65(3):366-380.

- 49. Lee SS, Victor AM, James MG, Roach LE, Bernstein GA. School-Based Interventions for Anxious Children: Long-Term Follow-Up. *Child Psychiatry Hum Dev.* 2016;47(2):183-193.
- 50. Leutgeb V, Schienle A. Changes in facial electromyographic activity in spider-phobic girls after psychotherapy. *J Psychiatr Res.* 2012;46(6):805-810.
- 51. Masia-Warner C, Klein RG, Dent HC, et al. School-based intervention for adolescents with social anxiety disorder: results of a controlled study. *J Abnorm Child Psychol.* 2005;33(6):707-722.
- 52. McConachie H, McLaughlin E, Grahame V, et al. Group therapy for anxiety in children with autism spectrum disorder. *Autism.* 2014;18(6):723-732.
- 53. McNally Keehn RH, Lincoln AJ, Brown MZ, Chavira DA. The Coping Cat program for children with anxiety and autism spectrum disorder: a pilot randomized controlled trial. *J Autism Dev Disord*. 2013;43(1):57-67.
- 54. Melfsen S, Kuhnemund M, Schwieger J, et al. Cognitive behavioral therapy of socially phobic children focusing on cognition: a randomised wait-list control study. *Child Adolesc Psychiatry Ment Health*. 2011;5(1):5.
- 55. Mendlowitz SL, Manassis K, Bradley S, Scapillato D, Miezitis S, Shaw BF. Cognitive-behavioral group treatments in childhood anxiety disorders: the role of parental involvement. *J Am Acad Child Adolesc Psychiatry*. 1999;38(10):1223-1229.
- 56. Menzies RG, Clarke JC. A comparison of in vivo and vicarious exposure in the treatment of childhood water phobia. *Behav Res Ther.* 1993;31(1):9-15.
- 57. Miller LC, Barrett CL, Hampe E, Noble H. Comparison of reciprocal inhibition, psychotherapy, and waiting list control for phobic children. *J Abnorm Psychol.* 1972;79(3):269-279.
- 58. Hampe E, Noble H, Miller LC, Barrett CL. Phobic children one and two years posttreatment. *J Abnorm Psychol.* 1973;82(3):446-453.
- 59. Nauta MH, Scholing A, Emmelkamp PM, Minderaa RB. Cognitive-behavioral therapy for children with anxiety disorders in a clinical setting: no additional effect of a cognitive parent training. *J Am Acad Child Adolesc Psychiatry*. 2003;42(11):1270-1278.
- 60. Olivares, J, Garcia L, et al. Results at long-term among three psychological treatments for adolescents with generalized social phobia (I): Statistical significance. *Psicologia Conductual*. 2002;10(1):147-164.
- 61. Olivares J, Olivares PJ, Rosa-Alcazar AI, Montesinos L, Macia D. The contribution of the therapist's competence in the treatment of adolescents with generalized social phobia. *Psicothema*. 2014;26(4):483-489.
- 62. Ollendick TH, Ost LG, Reuterskiold L, et al. One-session treatment of specific phobias in youth: a randomized clinical trial in the United States and Sweden. *J Consult Clin Psychol.* 2009;77(3):504-516.
- 63. Ost LG, Svensson L, Hellstrom K, Lindwall R. One-Session treatment of specific phobias in youths: a randomized clinical trial. *J Consult Clin Psychol*. 2001;69(5):814-824.
- 64. Ost, L G, Cederlund, R, Reuterskiold, L. Behavioral treatment of social phobia in youth: Does parent education training improve the outcome? *Behaviour Research and Therapy*. 2015;67:19-29.
- Rapee, Ronald M. Group treatment of children with anxiety disorders: Outcome and predictors of treatment response. *Australian Journal of Psychology*. 2000;52(3):125-129.
- Rapee RM, Abbott MJ, Lyneham HJ. Bibliotherapy for children with anxiety disorders using written materials for parents: A randomized controlled trial. *J Consult Clin Psychol.* 2006;74(3):436-444.
- 67. Reaven, J A, Blakeley S, et al. Cognitive-behavioral group treatment for anxiety symptoms in children with high-functioning autism spectrum disorders: A pilot study. *Focus on Autism and Other Developmental Disabilities*. 2009;24(1):27-37.
- 68. Ritter B. The group desensitization of children's snake phobias using vicarious and contact desensitization procedures. *Behav Res Ther.* 1968;6(1):1-6.
- 69. Rosa A, Ana I, Olivares O, Pablo J, Olivares, Jose. The role of non-specific effects in the psychological treatment of adolescents with social phobia. *Anuario de Psicologia*. 2009;40(1):43-61.
- 70. Rodriguez, J O, Alcazar, A I, Rodriguez, J A. Early detection and treatment of adolescents with generalized social phobia. *Psicothema*. 2005;17(1):1-8.
- 71. Sanchez-Garcia R, Olivares J. Effectiveness of a program for early detection/intervention in children/adolescents with generalized social phobia. *An Psicol-Spain*. 2009;25(2):241-249.
- 72. Sánchez G, Raquel, Rodríguez, José O. Intervención temprana en niños y adolescentes con fobia social. *Anuario de psicología/The UB Journal of psychology.* 2009;40(1):75-88.
- 73. Santucci LC, Ehrenreich-May J. A randomized controlled trial of the child anxiety multi-day program (CAMP) for separation anxiety disorder. *Child Psychiatry Hum Dev.* 2013;44(3):439-451.

- 74. Schneider S, Blatter-Meunier J, Herren C, Adornetto C, In-Albon T, Lavallee K. Disorder-specific cognitive-behavioral therapy for separation anxiety disorder in young children: a randomized waiting-list-controlled trial. *Psychother Psychosom.* 2011;80(4):206-215.
- 75. Shortt AL, Barrett PM, Fox TL. Evaluating the FRIENDS program: a cognitive-behavioral group treatment for anxious children and their parents. *J Clin Child Psychol*. 2001;30(4):525-535.
- 76. Silverman WK, Kurtines WM, Ginsburg GS, Weems CF, Lumpkin PW, Carmichael DH. Treating anxiety disorders in children with group cognitive-behaviorial therapy: a randomized clinical trial. *J Consult Clin Psychol.* 1999;67(6):995-1003.
- 77. Spence SH, Donovan C, Brechman-Toussaint M. The treatment of childhood social phobia: the effectiveness of a social skills training-based, cognitive-behavioural intervention, with and without parental involvement. *J Child Psychol Psychiatry*. 2000;41(6):713-726.
- 78. Spence SH, Holmes JM, March S, Lipp OV. The feasibility and outcome of clinic plus internet delivery of cognitive-behavior therapy for childhood anxiety. *J Consult Clin Psychol.* 2006;74(3):614-621.
- 79. Spence SH, Donovan CL, March S, et al. A randomized controlled trial of online versus clinic-based CBT for adolescent anxiety. *J Consult Clin Psychol*. 2011;79(5):629-642.
- 80. Waters AM, Ford LA, Wharton TA, Cobham VE. Cognitive-behavioural therapy for young children with anxiety disorders: Comparison of a Child + Parent condition versus a Parent Only condition. *Behav Res Ther.* 2009;47(8):654-662.
- 81. Warner CM, Colognori D, Kim RE, et al. Cognitive-behavioral treatment of persistent functional somatic complaints and pediatric anxiety: an initial controlled trial. *Depress Anxiety*. 2011;28(7):551-559.
- 82. Wergeland GJ, Fjermestad KW, Marin CE, et al. An effectiveness study of individual vs. group cognitive behavioral therapy for anxiety disorders in youth. *Behav Res Ther*. 2014;57:1-12.
- 83. Wergeland GJ, Fjermestad KW, Marin CE, et al. Predictors of treatment outcome in an effectiveness trial of cognitive behavioral therapy for children with anxiety disorders. *Behav Res Ther.* 2016;76:1-12.
- 84. White SW, Ollendick T, Albano AM, et al. Randomized controlled trial: Multimodal Anxiety and Social Skill Intervention for adolescents with autism spectrum disorder. *J Autism Dev Disord*. 2013;43(2):382-394.
- 85. Wood JJ, Drahota A, Sze K, Har K, Chiu A, Langer DA. Cognitive behavioral therapy for anxiety in children with autism spectrum disorders: a randomized, controlled trial. *J Child Psychol Psychiatry*. 2009;50(3):224-234.
- 86. Ginsburg GS, Drake KL. School-based treatment for anxious african-american adolescents: a controlled pilot study. *J Am Acad Child Adolesc Psychiatry*. 2002;41(7):768-775.
- 87. Ginsburg GS, Becker KD, Drazdowski TK, Tein JY. Treating Anxiety Disorders in Inner City Schools: Results from a Pilot Randomized Controlled Trial Comparing CBT and Usual Care. *Child Youth Care Forum.* 2012;41(1):1-19.
- 88. Halldorsdottir T, Ollendick TH. Long-term outcomes of brief, intensive CBT for specific phobias: The negative impact of ADHD symptoms. *J Consult Clin Psychol.* 2016;84(5):465-471.
- 89. Herbert JD, Gaudiano BA, Rheingold AA, et al. Cognitive behavior therapy for generalized social anxiety disorder in adolescents: a randomized controlled trial. *J Anxiety Disord*. 2009;23(2):167-177.
- 90. Hudson JL, Rapee RM, Deveney C, Schniering CA, Lyneham HJ, Bovopoulos N. Cognitive-behavioral treatment versus an active control for children and adolescents with anxiety disorders: a randomized trial. *J Am Acad Child Adolesc Psychiatry*. 2009;48(5):533-544.
- 91. Ingul JM, Aune T, Nordahl HM. A randomized controlled trial of individual cognitive therapy, group cognitive behaviour therapy and attentional placebo for adolescent social phobia. *Psychother Psychosom*. 2014;83(1):54-61.
- 92. Kendall PC, Hudson JL, Gosch E, Flannery-Schroeder E, Suveg C. Cognitive-behavioral therapy for anxiety disordered youth: a randomized clinical trial evaluating child and family modalities. *J Consult Clin Psychol.* 2008;76(2):282-297.
- 93. Khanna MS, Kendall PC. Exploring the role of parent training in the treatment of childhood anxiety. *J Consult Clin Psychol.* 2009;77(5):981-986.
- 94. Khanna MS, Kendall PC. Computer-assisted cognitive behavioral therapy for child anxiety: results of a randomized clinical trial. *J Consult Clin Psychol*. 2010;78(5):737-745.
- 95. Last CG, Hansen C, Franco N. Cognitive-behavioral treatment of school phobia. *J Am Acad Child Adolesc Psychiatry*. 1998;37(4):404-411.
- 96. Masia Warner C, Fisher PH, Shrout PE, Rathor S, Klein RG. Treating adolescents with social anxiety disorder in school: an attention control trial. *J Child Psychol Psychiatry*. 2007;48(7):676-686.

- 97. Muris, P, Meesters, C, Gobel, M. Cognitive coping vs emotional disclosure in the treatment of anxious children: A pilot-study. *Cognitive Behaviour Therapy*. 2002;31(2):59-67.
- 98. O'Brien, F, Olden, et al. Group cognitive behavioural therapy for children with anxiety disorder An evaluation of the 'Friends for Youth' programme. *Irish Journal of Psychological Medicine*. 2007;24(1):5-12.
- 99. Pincus DB, May JE, Whitton SW, Mattis SG, Barlow DH. Cognitive-behavioral treatment of panic disorder in adolescence. *J Clin Child Adolesc Psychol.* 2010;39(5):638-649.
- 100. Reigada, Laura C, Polokowski, et al. Treatment for comorbid pediatric gastrointestinal and anxiety disorders: A pilot study of a flexible health sensitive cognitive-behavioral therapy program. *Clinical Practice in Pediatric Psychology*. 2015;3(4):314-326.
- 101. Rosa A, Ana I, Olivares R, Jose, Olivares O, Pablo. The role of planned interaction in the treatment of generalized social phobia. *Terapia Psicologica*. 2007;25(2):205-212.
- 102. Southam-Gerow MA, Weisz JR, Chu BC, McLeod BD, Gordis EB, Connor-Smith JK. Does cognitive behavioral therapy for youth anxiety outperform usual care in community clinics? An initial effectiveness test. *J Am Acad Child Adolesc Psychiatry*. 2010;49(10):1043-1052.
- 103. Silk JS, Tan PZ, Ladouceur CD, et al. A Randomized Clinical Trial Comparing Individual Cognitive Behavioral Therapy and Child-Centered Therapy for Child Anxiety Disorders. *J Clin Child Adolesc Psychol.* 2016:1-13.
- 104. Masia W, Carrie, Colognori, et al. Can school counselors deliver cognitive-behavioral treatment for social anxiety effectively? A randomized controlled trial. *Journal of Child Psychology and Psychiatry*. 2016:No Pagination Specified.
- 105. Yen CF, Chen YM, Cheng JW, et al. Effects of cognitive-behavioral therapy on improving anxiety symptoms, behavioral problems and parenting stress in Taiwanese children with anxiety disorders and their mothers. *Child Psychiatry Hum Dev.* 2014;45(3):338-347.
- 106. Bernstein GA, Borchardt CM, Perwien AR, et al. Imipramine plus cognitive-behavioral therapy in the treatment of school refusal. *J Am Acad Child Adolesc Psychiatry*. 2000;39(3):276-283.
- 107. Klein RG, Koplewicz HS, Kanner A. Imipramine treatment of children with separation anxiety disorder. *J Am Acad Child Adolesc Psychiatry*. 1992;31(1):21-28.
- 108. Melvin GA, Dudley AL, Gordon MS, et al. Augmenting Cognitive Behavior Therapy for School Refusal with Fluoxetine: A Randomized Controlled Trial. *Child Psychiatry Hum Dev.* 2016.
- 109. Biederman J. Clonazepam in the treatment of prepubertal children with panic-like symptoms. *J Clin Psychiatry*. 1987;48 Suppl:38-42.
- 110. Birmaher B, Waterman GS, Ryan N, et al. Fluoxetine for childhood anxiety disorders. *J Am Acad Child Adolesc Psychiatry*. 1994;33(7):993-999.
- 111. Chavira DA, Stein MB. Combined psychoeducation and treatment with selective serotonin reuptake inhibitors for youth with generalized social anxiety disorder. *J Child Adolesc Psychopharmacol*. 2002:12(1):47-54.
- 112. Chutko, L S, Surushkina, et al. Treatment of anxiety disorders in school maladaptation with adaptol. *Neuroscience and Behavioral Physiology.* 2011;41(5):520-524.
- 113. Compton SN, Grant PJ, Chrisman AK, Gammon PJ, Brown VL, March JS. Sertraline in children and adolescents with social anxiety disorder: an open trial. *J Am Acad Child Adolesc Psychiatry*. 2001;40(5):564-571.
- 114. D'Amato G. Chlordiazepoxide in management of school phobia. *Dis Nerv Syst.* 1962;23:292-295.
- Dummit ES, 3rd, Klein RG, Tancer NK, Asche B, Martin J. Fluoxetine treatment of children with selective mutism: an open trial. *J Am Acad Child Adolesc Psychiatry*. 1996;35(5):615-621.
- 116. Fairbanks JM, Pine DS, Tancer NK, et al. Open fluoxetine treatment of mixed anxiety disorders in children and adolescents. *J Child Adolesc Psychopharmacol*. 1997;7(1):17-29.
- 117. Isolan L, Pheula G, Salum GA, Jr., Oswald S, Rohde LA, Manfro GG. An open-label trial of escitalopram in children and adolescents with social anxiety disorder. *J Child Adolesc Psychopharmacol*. 2007;17(6):751-760.
- 118. Karabekiroglu K, Karakurt MN, Yuce M, Say GNT. Fluoxetine for the Treatment of Childhood and Adolescence Social Phobia: Factors playing a role in Efficacy. *Klin Psikofarmakol B*. 2011;21(4):317-324.
- 119. Lepola U, Leinonen E, Koponen H. Citalopram in the treatment of early-onset panic disorder and school phobia. *Pharmacopsychiatry*. 1996;29(1):30-32.
- 120. Mancini C, Van Ameringen M, Oakman JM, Farvolden P. Serotonergic agents in the treatment of social phobia in children and adolescents: a case series. *Depress Anxiety*. 1999;10(1):33-39.

- 121. Masi G, Toni C, Mucci M, Millepiedi S, Mata B, Perugi G. Paroxetine in child and adolescent outpatients with panic disorder. *J Child Adolesc Psychopharmacol*. 2001;11(2):151-157.
- 122. Mrakotsky C, Masek B, Biederman J, et al. Prospective open-label pilot trial of mirtazapine in children and adolescents with social phobia. *J Anxiety Disord*. 2008;22(1):88-97.
- 123. Renaud J, Birmaher B, Wassick SC, Bridge J. Use of selective serotonin reuptake inhibitors for the treatment of childhood panic disorder: a pilot study. *J Child Adolesc Psychopharmacol.* 1999;9(2):73-83.
- 124. Simeon JG, Ferguson HB. Alprazolam effects in children with anxiety disorders. *Can J Psychiatry*. 1987;32(7):570-574.
- 125. Simeon JG, Knott VJ, Dubois C, et al. Buspirone Therapy of Mixed Anxiety Disorders in Childhood and Adolescence a Pilot-Study. *J Child Adol Psychop*. 1994;4(3):159-170.
- 126. Zwier KJ, Rao U. Buspirone use in an adolescent with social phobia and mixed personality disorder (cluster A type). *J Am Acad Child Adolesc Psychiatry*. 1994;33(7):1007-1011.
- 127. Gonzalez, A, Peris, et al. Parental Anxiety as a Predictor of Medication and CBT Response for Anxious Youth. *Child Psychiatry Hum Dev.* 2014:1-10.
- 128. Muris P, Meesters C, van Melick M. Treatment of childhood anxiety disorders: a preliminary comparison between cognitive-behavioral group therapy and a psychological placebo intervention. *J Behav Ther Exp Psychiatry*. 2002;33(3-4):143-158.
- 129. Alfano CA, Ginsburg GS, Kingery JN. Sleep-related problems among children and adolescents with anxiety disorders. *J Am Acad Child Adolesc Psychiatry*. 2007;46(2):224-232.
- 130. Eichstedt JA, Tobon JI, Phoenix E, Wolfe VV. Worried no more: The effects of medication status on treatment response to a CBT group for children with anxiety in a community setting. *Clin.* 2011;16(2):265-277.
- 131. Spence, Susan H, Donovan, Caroline, Brechman-Toussaint, Margaret. The treatment of childhood social phobia: The effectiveness of a social skills training-based, cognitive-behavioural intervention, with and without parental involvement. *Journal of Child Psychology and Psychiatry*. 2000;41(6):713-726.
- White IR, Barrett JK, Jackson D, Higgins JP. Consistency and inconsistency in network meta-analysis: model estimation using multivariate meta-regression. *Res Synth Methods*. 2012;3(2):111-125.
- 133. Olivares R, Jose, Rosa-Alcazar A, Isabel, Olivares-Olivares P, J. The relevance of the individualized attention in the treatment with adolescents under generalized social phobia. *International journal of clinical and health psychology.* 2006;6(3):565-580.
- 134. Santacruz, I, Mendez, F J, Sanchez M, J. Play therapy applied by parents for children with darkness phobia: comparison of two programmes. *Child & family behavior therapy.* 2006;28(1):19-35.
- 135. Moller, C, Petermann, U. Short- and long-term effects of a cognitive-behavioural training programme for children with social anxiety. [German]. *Verhaltenstherapie*. 2011;21(1):15-22.