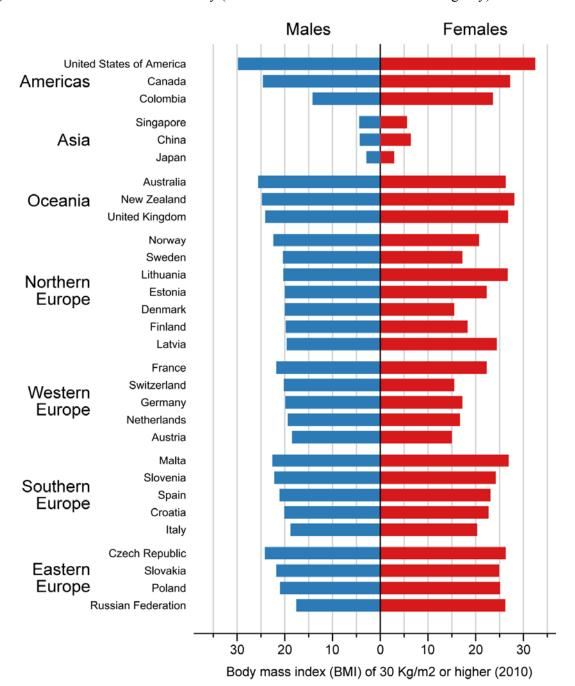
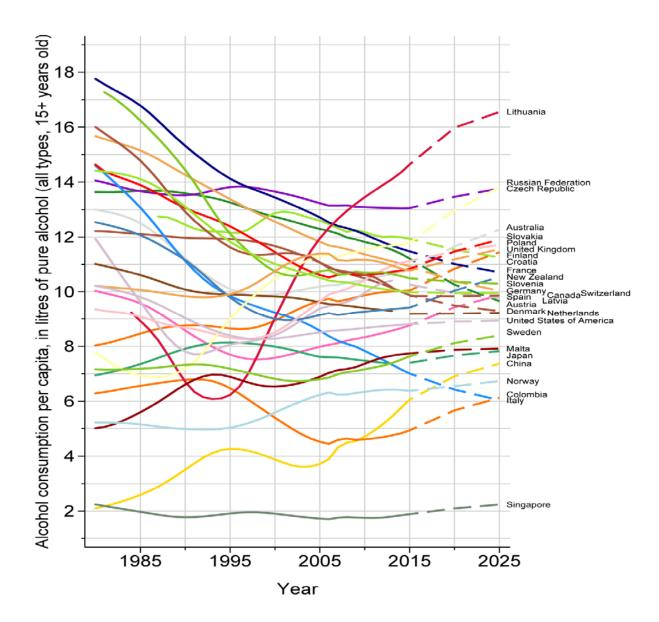
## SUPPLEMENTARY INFORMATION

Data on HBV immunization coverage among 1-year-olds, prevalence of obesity (percentage of adult population with a body mass index (BMI)  $\geq$ 30 kg/m<sup>2</sup>), and alcohol per capita (APC) consumption were obtained from the WHO Indicator and Measurement Registry. APC consumption (total amount of alcohol consumed per adult (15+ years) over a calendar year in litres of pure alcohol) was available yearly by country from 1980-2014, and projections available for 2015, 2020 and 2025.

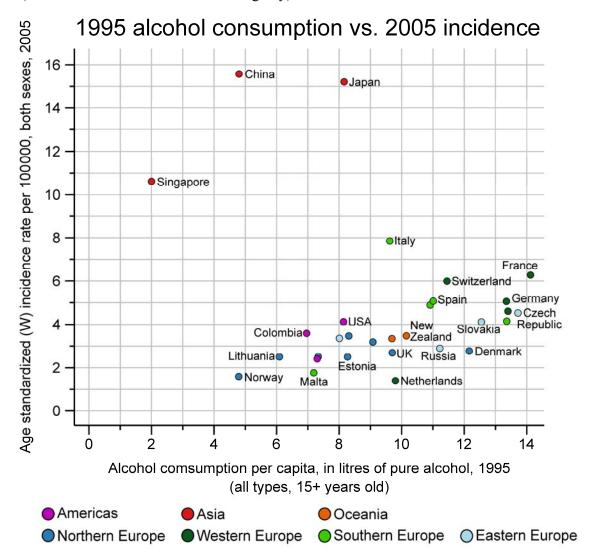
**Annex Figure 1**. Percentage of defined adult population with a body mass index (BMI) of 30 Kg/m<sup>2</sup> or higher in 2010 for 30 countries obesity (WHO Indicator and Measurement Registry)<sup>1</sup>



**Annex Figure 2.** Recorded alcohol per capita (for 15+ year olds) consumption (in litres of pure alcohol – all types) for 1980-2013 (solid lines) and predicted alcohol consumption (dashed lines) for 2015, 2020 and 2015 for 29 countries (projections data for Estonia is missing; WHO Indicator and Measurement Registry)<sup>1</sup>



**Annex Figure 3.** Scatterplot of age-standardised incidence rates of PLC per 100,000, both sexes, in 2005 and recorded alcohol per capita (for 15+ year olds) consumption (in litres of pure alcohol – all types) for 1995\* (WHO Indicator and Measurement Registry)<sup>1</sup>



<sup>\*</sup> r=0.625, p-value<0.01when excluding Asian countries; r=0.270 p-value=0.149 including Asia

1. World Health Organization. The World Health Organization Indicator and Measurement Registry <a href="http://apps.who.int/gho/indicatorregistry/App">http://apps.who.int/gho/indicatorregistry/App</a> Main/indicator registry.aspx (accessed 2 June 2016 2016).