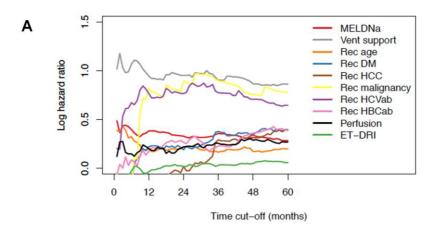
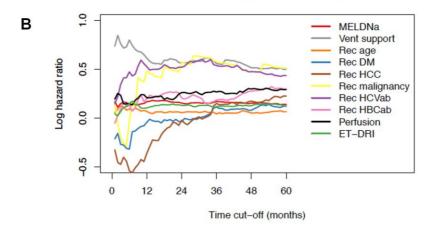
**Figure S1**: log-hazard ratios for recipient risk factors, perfusion fluid and (log-)ET-DRI over 5-years' time for patient survival (1A), death-uncensored graft survival (1B) and death-uncensored graft survival (1C)

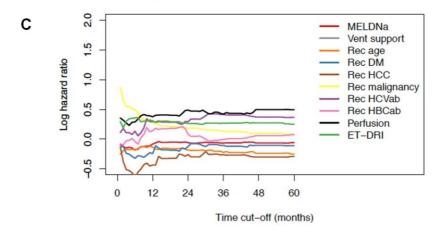
#### Log hazard ratios patient survival



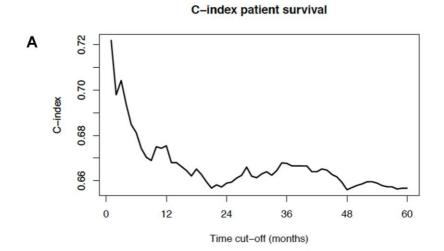
# Log hazard ratios graft survival



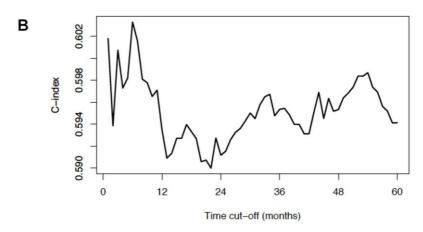
### Log hazard ratios graft failure (death censored)



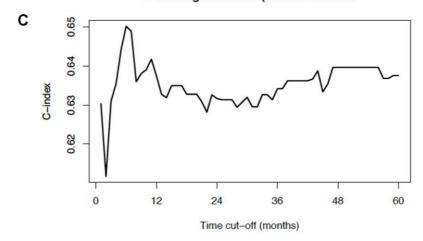
**Figure S2**: c-indices for the optimal combination of significant risk factors over 5-years' time for patient survival (2A), death-uncensored graft survival (2B) and death-uncensored graft survival (2C)



### C-index graft survival

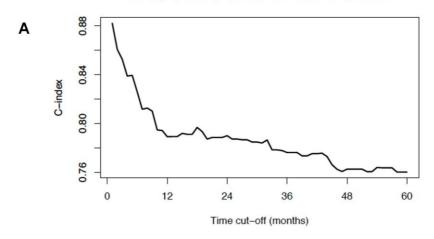


## C-index graft failure (death censored)

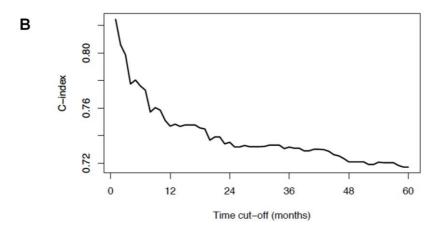


**Figure S3**: highest reachable c-indices for the combination of all available factors over 5-years' time for patient survival (3A), death-uncensored graft survival (3B) and death-uncensored graft survival (3C)

### C-index patient survival for all covariates (overfitted)



### C-index graft survival for all covariates (overfitted)



### C-index graft failure (death censored) for all covariates (overfitted)

