

Figure S1. The western images of Figure 1.

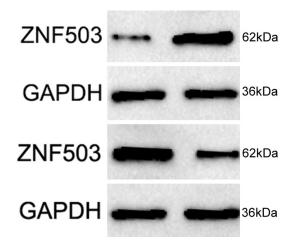


Figure S2. The western images of Figure 3.

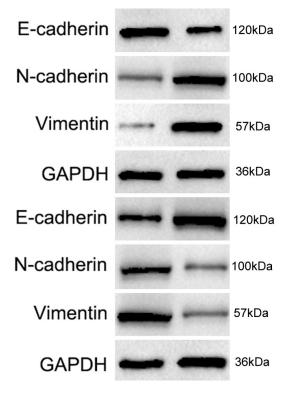


Figure S3. The western images of Figure 4.

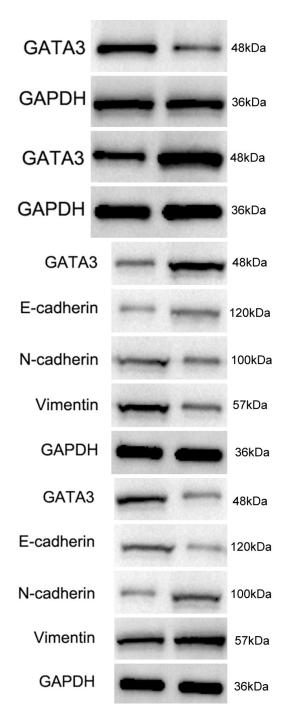


Figure S4. The western images of Figure 5.

The role of ZNF503 in HCC

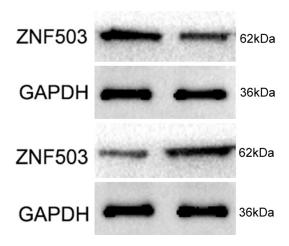


Figure S5. The western images of Figure 6.