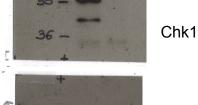

#### **Uncropped Western Blots**

## Schuler et al\_Fig. 8A





γH2A.X

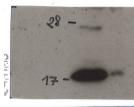


Gapdh

# Schuler et al\_Fig. 8B

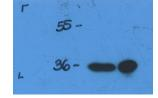


Chk1




үН2А.Х

Western blot 8B has been "mirrored" in the manuscript



Gapdh

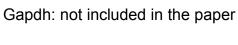
## Schuler et al\_Fig. 8G




## Schuler et al\_Fig. 8H



Chk1





Gapdh GFP (reprobed after GAPDH)