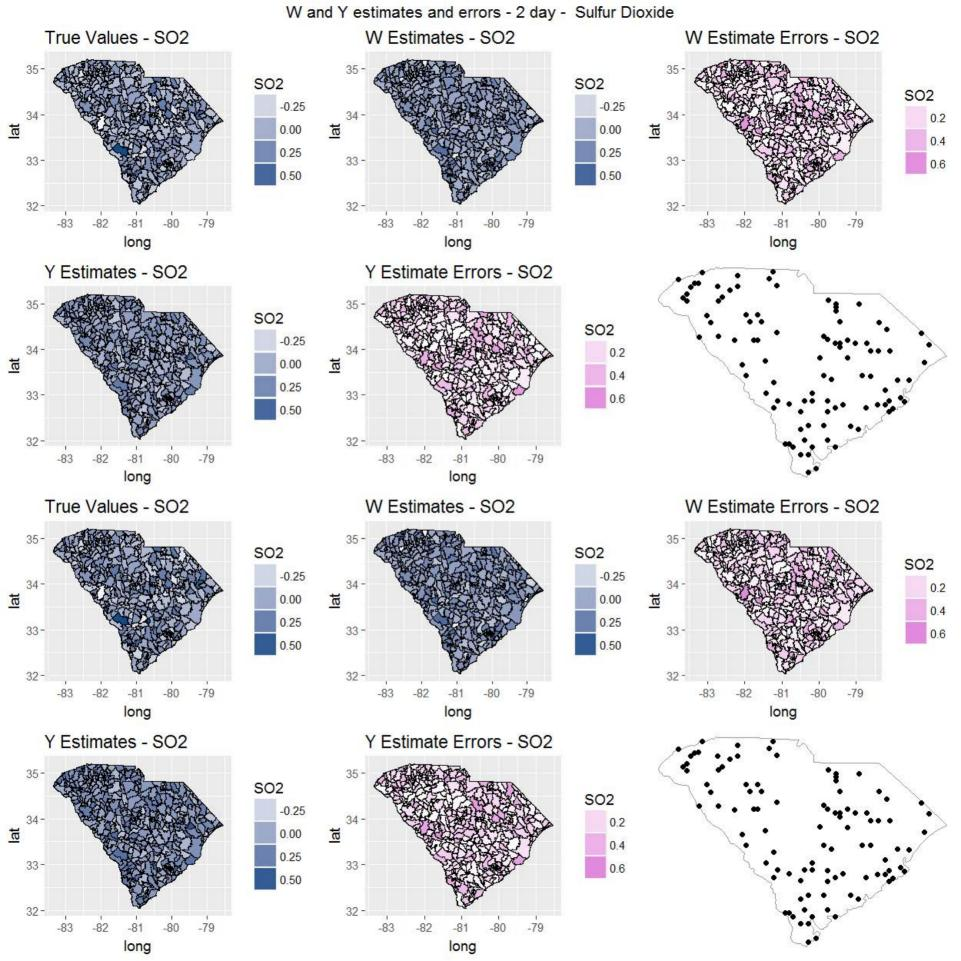
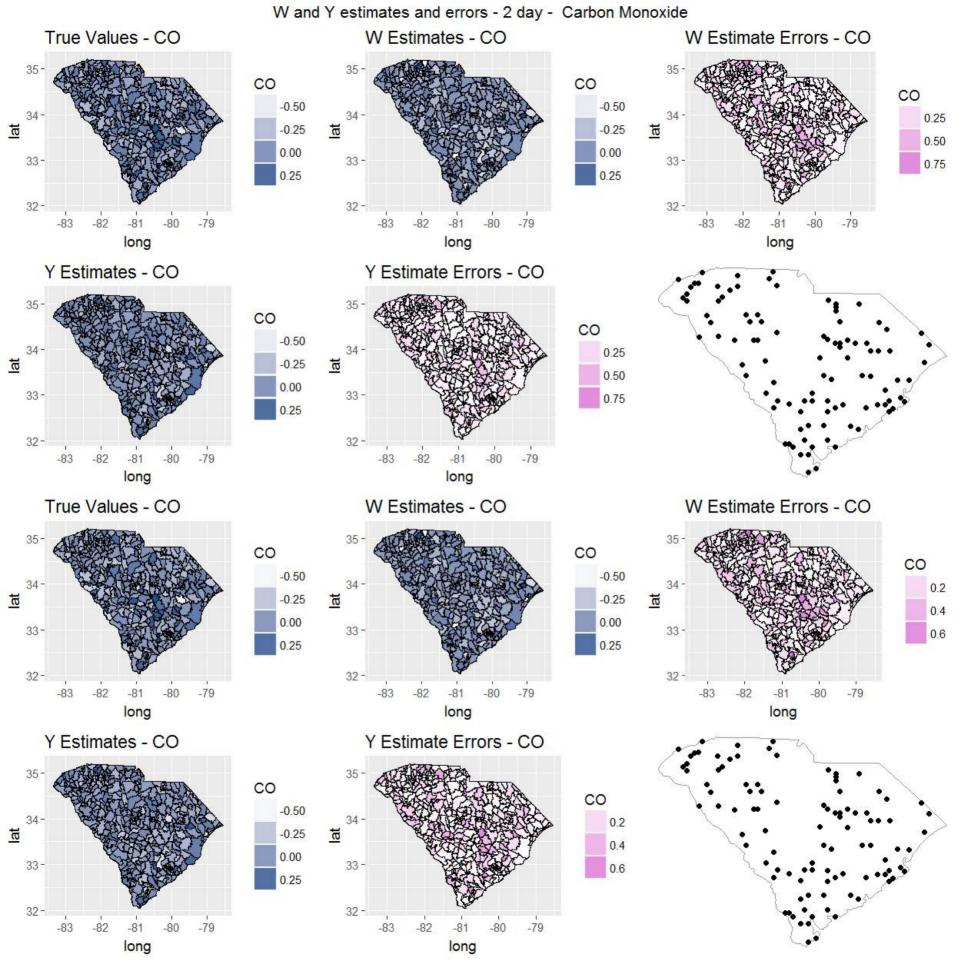
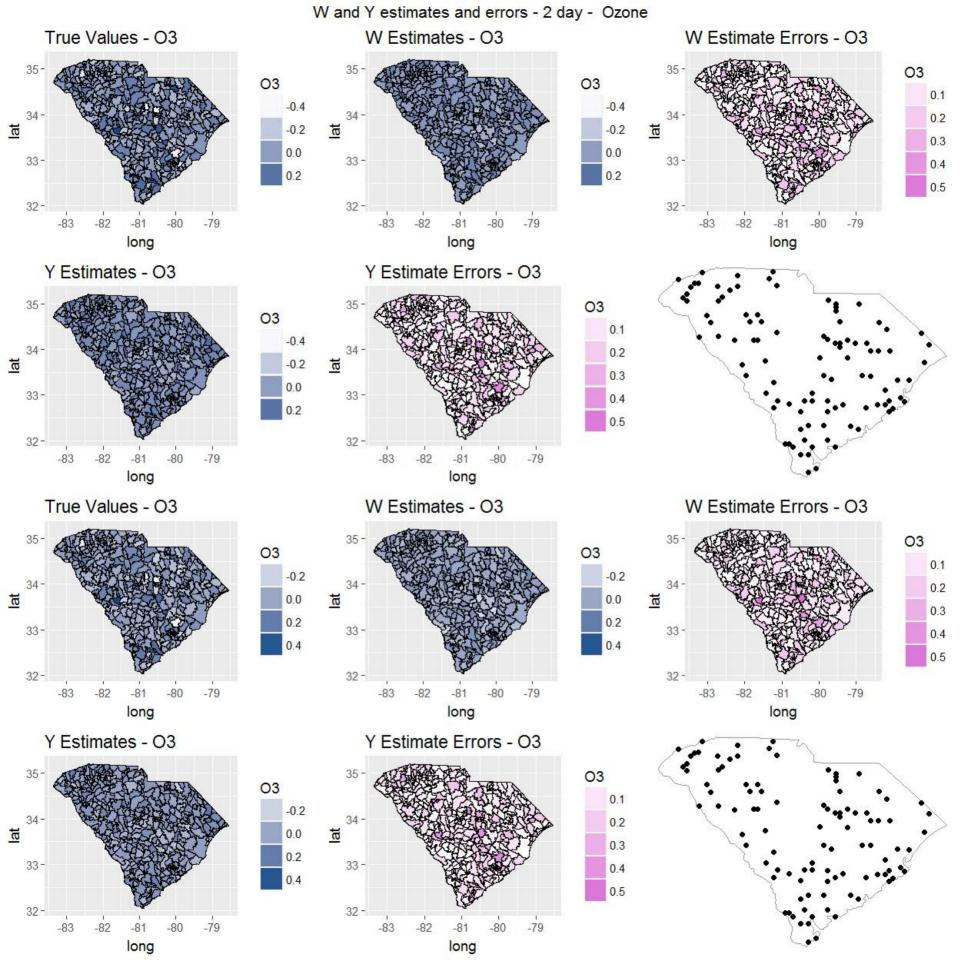
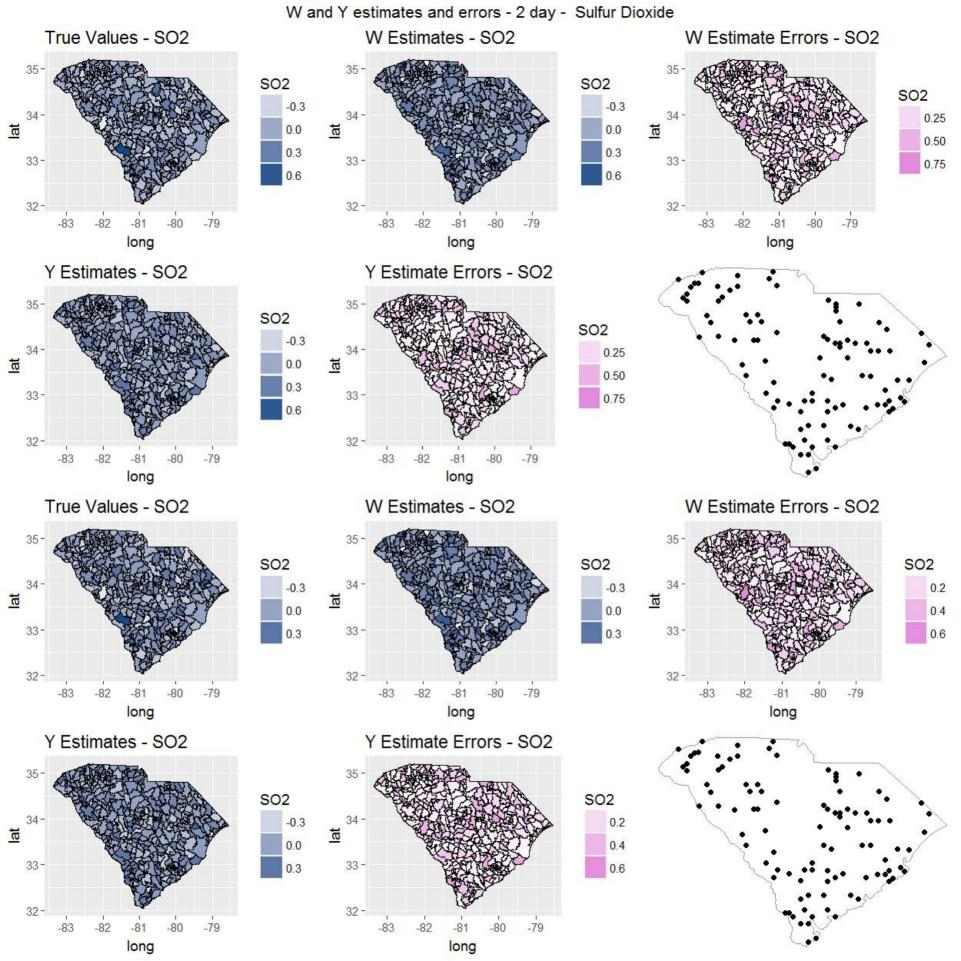
W and Y estimates and errors - 2 day - PM2.5 EC True Values - EC1 W Estimates - EC1 W Estimate Errors - EC1 EC1 EC1 EC1 -0.6 -0.6 34 34 -0.3 -0.3 0.2 at at at 0.0 0.0 0.4 33-33 -33 0.6 0.3 0.3 0.6 0.6 32-32 -32 --79 -79 -83 long long Y Estimates - EC1 Y Estimate Errors - EC1 EC1 EC1 -0.6 34 34 -0.3 0.2 at at 0.0 0.4 33 -33 -0.3 0.6 0.6 32-32 long long True Values - EC1 W Estimate Errors - EC1 W Estimates - EC1 EC1 EC1 EC1 -0.50 -0.50 0.2 34 34 -0.25 -0.25at 0.4 at at 0.00 0.00 0.6 33-33 -33 0.25 0.25 0.8 0.50 0.50 32-32 -32 -79 -80 -79 -80 -83 -82 -80 -83 -82 -83 -82 -81 -79 long long long Y Estimates - EC1 Y Estimate Errors - EC1 35 -EC1 EC1 -0.50 0.2 -0.25 at at 0.4 0.00 0.6 33-33 0.25 0.8 0.50 32-32 --79 -83 -82 -80 -79 -83 -82 -80 long long

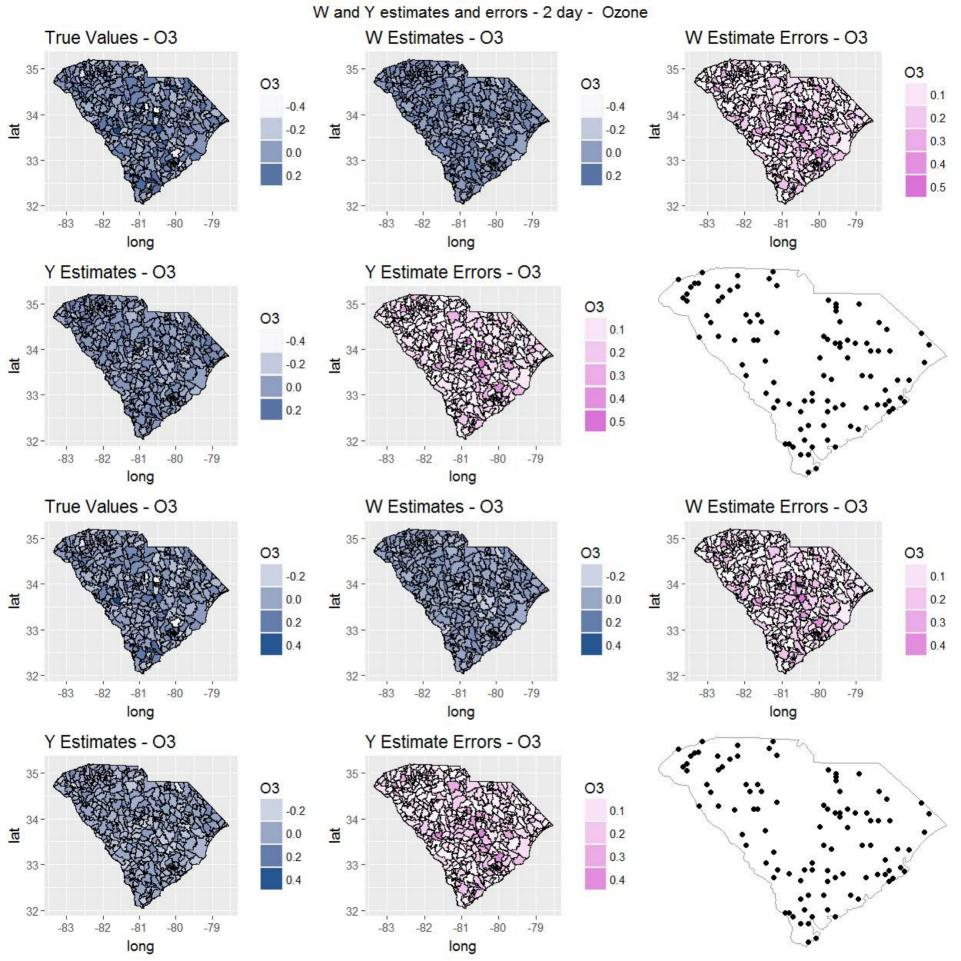








W and Y estimates and errors - 2 day - Carbon Monoxide True Values - CO W Estimates - CO W Estimate Errors - CO 35 -CO CO CO 0.2 -0.50-0.50 34 34 at at at -0.25-0.250.4 0.6 0.00 0.00 33-33 -33 0.25 0.25 0.8 32-32 32 --79 -83 -83 long long Y Estimates - CO Y Estimate Errors - CO CO CO -0.50 0.2 34 34 at at 0.4 -0.250.00 0.6 33 -33 -0.25 0.8 32-32 long long W Estimate Errors - CO True Values - CO W Estimates - CO 35-CO CO CO -0.50 -0.50 34 34 0.2 at at -0.25at -0.250.4 0.00 0.00 33 33 -33 0.6 0.25 0.25 32-32 32 -79 -80 -79 -83 -82 -80 -83 -82 -83 -82 -81 -80 -79 long long long Y Estimates - CO Y Estimate Errors - CO 35-CO CO -0.500.2 at at -0.250.4 0.00 33-33 -0.6 0.25 32--79 -83 -82 -80 -79 -83 -80 long long



W and Y estimates and errors - 2 day - PM2.5 EC True Values - EC1 W Estimates - EC1 W Estimate Errors - EC1 EC1 EC1 EC1 -0.6 -0.6 34 34 -0.3 -0.3 0.2 at at at 0.0 0.0 0.4 33-33 -33 0.6 0.3 0.3 0.6 0.6 32-32 -32 --79 -79 -83 long long Y Estimates - EC1 Y Estimate Errors - EC1 EC1 EC1 -0.6 34 34 -0.3 0.2 at at 0.0 0.4 33 -33 -0.3 0.6 0.6 32-32 long long True Values - EC1 W Estimate Errors - EC1 W Estimates - EC1 EC1 EC1 EC1 -0.50 -0.50 0.2 34 34 -0.25 -0.25at 0.4 at at 0.00 0.00 0.6 33-33 -33 0.25 0.25 0.8 0.50 0.50 32-32 -32 -79 -80 -79 -80 -83 -82 -80 -83 -82 -83 -82 -81 -79 long long long Y Estimates - EC1 Y Estimate Errors - EC1 EC1 EC1 -0.50 0.2 -0.25 at at 0.4 0.00 0.6 33-33 0.25 0.8 0.50 32-32 --79 -83 -82 -80 -79 -83 -82 -80 long long