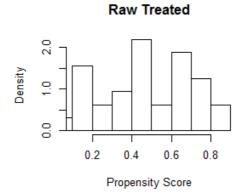
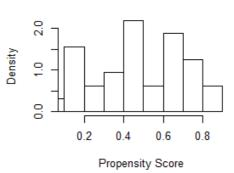
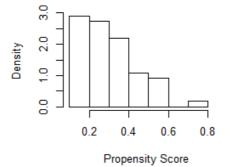
S5 Appendix – Distribution of propensity scores after matching.



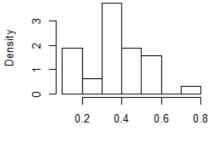


Matched Treated





Matched Control



Propensity Score