


Figure 3

Α








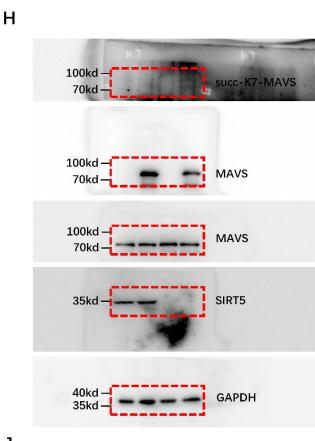


G

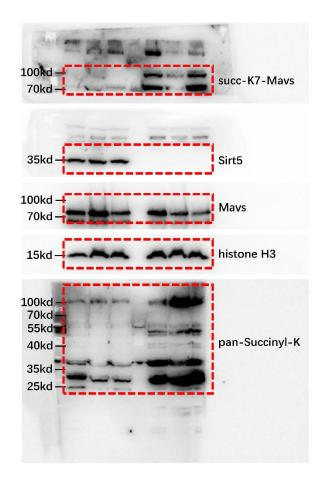


В

Figure 3

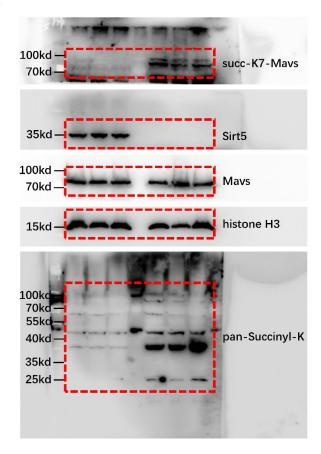






100kd - _ _ _ _ _ _ succ-K7-MAVS 100kd - _ _ _ _ _ MAVS 100kd - _ _ _ _ _ MAVS 100kd - _ _ _ _ _ MAVS 35kd - _ _ _ _ _ SIRT5 40kd - _ _ _ _ _ GAPDH

Κ



1