Supplementary Information

Unraveling the Surface Glycoprotein Interaction Network by Integrating Chemical Crosslinking with MS-Based Proteomics

Fangxu Sun, Suttipong Suttapitugsakul and Ronghu Wu*

School of Chemistry and Biochemistry and the Petit Institute for Bioengineering and Bioscience, Georgia Institute of Technology, Atlanta, Georgia 30332, USA

*Corresponding author: Phone: 404-385-1515; Fax: 404-894-7452.

E-mail: ronghu.wu@chemistry.gatech.edu

Supplementary Tables

- **Table S1.** Identified and quantified proteins in the experiment.
- **Table S2.** Identification of 657 N-glycosylation sites on 328 glycoproteins.
- **Table S3.** Protein domains from the identified proteins with fold change>2 and P<0.05.
- **Table S4.** Protein-protein interactions extracted from IntAct.
- **Table S5.** Crosslinked peptides identified in the duplicate experiments.

Supplementary Figures

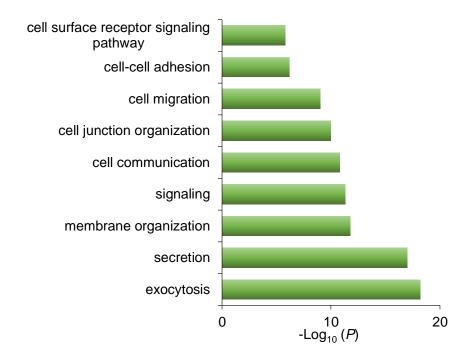


Figure S1. Protein clustering of enriched proteins based on biological process.

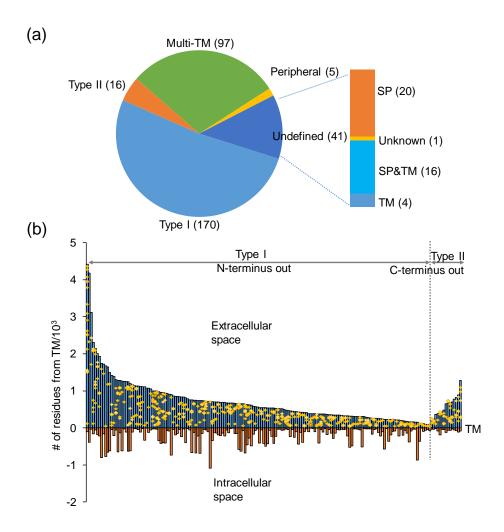


Figure S2. (a) Classification of identified surface N-glycoproteins. (b) Site location of the type I and II N-glycoproteins based on the transmembrane domain (TM).

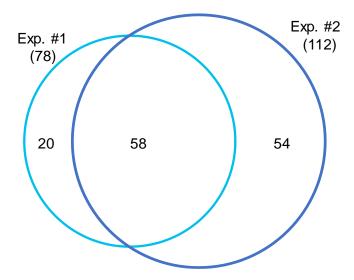


Figure S3. Overlap of the crosslinked peptides identified from the biological duplicate experiments.