Supplemental Figure 1. Progression-free survival according to BMI in the non-melanoma cohort (N=240). *(a)* Overall cohort (P=0.04); *(b)* weight-based dosing (P=0.05); *(c)* fixed dosing (P=0.3).

Supplemental Figure 2. Overall survival according to BMI in the non-melanoma cohort (N=240). *(a)* Overall cohort (*P*=0.3); *(b)* weight-based dosing (*P*=0.05); *(c)* fixed dosing (*P*=0.95).

Supplemental Figure 3. Clinical outcomes according to dosing strategy and BMI category. *(a)* PFS (P=0.05); *(b)* OS (P=0.08). For BMI <25, median PFS 199 days with fixed-dose vs 81 days with weight-based ICI (P=0.16); median OS 455 days with fixed-dose vs 158 days with weight-based ICI (P=0.04). For BMI ≥25, median PFS 264 days with fixed-dose vs 406 days with weight-based ICI (P=0.39); median OS 502 days with fixed-dose vs 742 days with weight-based ICI (P=0.47)

Supplemental Figure 4. Clinical outcomes according to dosing strategy and BMI category with underweight (BMI <18.5) removed. *(a)* PFS with weight-based dosing (P=0.05); *(b)* PFS with fixed dosing (P=0.26); *(c)* OS with weight-based dosing (P=0.04); *(d)* OS with fixed dosing (P=0.52).

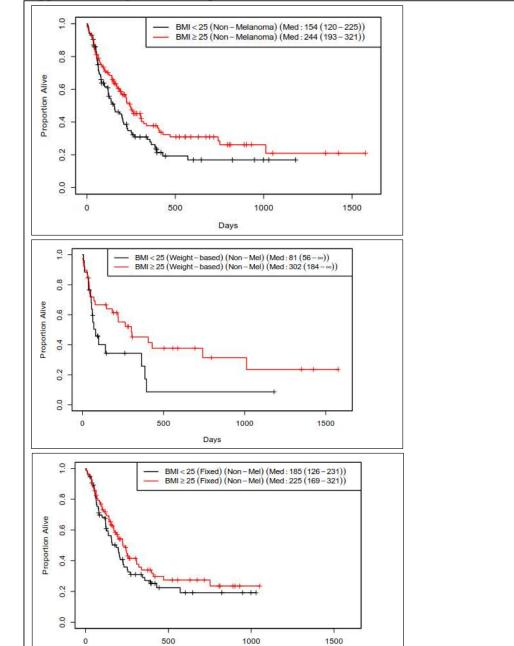
Supplemental Figure 5. Clinical outcomes according to BMI and patient sex. (a) PFS in male patients; (b) PFS in female patients; (c) OS in male patients; (d) OS in female patients.

Supplemental Figure 6. Clinical outcomes according to BMI and ICI dosing strategy in male patients. (a) PFS with fixed-dose ICI; (b) PFS with weight-based ICI; (c) OS with fixed-dose ICI; (d) OS with weight-based dose ICI.

Supplemental Figure 7. Clinical outcomes according to BMI and ICI dosing strategy in female patients. (a) PFS with fixed-dose ICI; (b) PFS with weight-based ICI; (c) OS with fixed-dose ICI; (d) OS with weight-based dose ICI.

Supplemental Figure 8. Clinical outcomes in obese, overweight, normal, and underweight

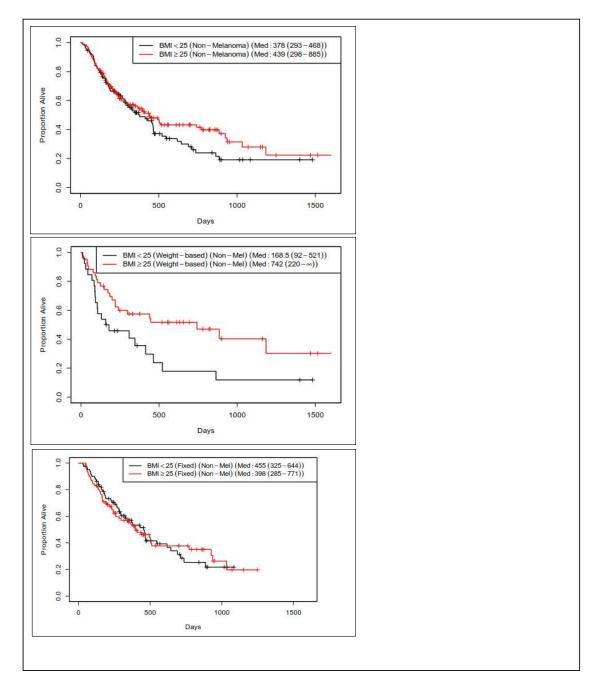
patients. (a) PFS; (b) OS.



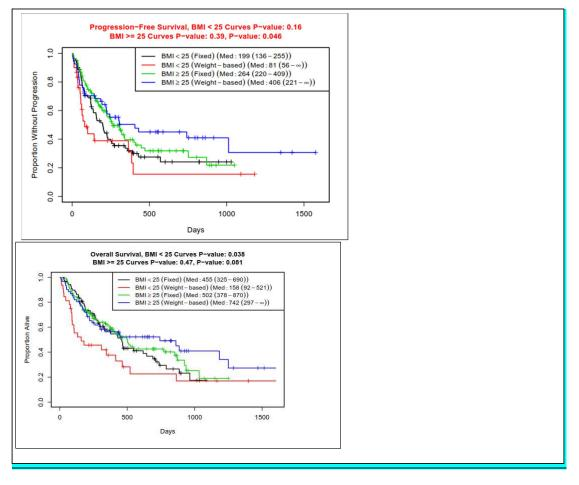
Days

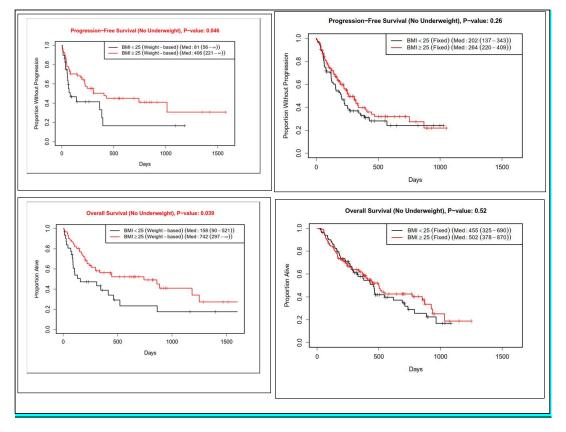
Supplemental Figure 1. (a—top; b—middle; c—bottom)

Supplemental Figure 2. (a-top; b-middle; c-bottom)

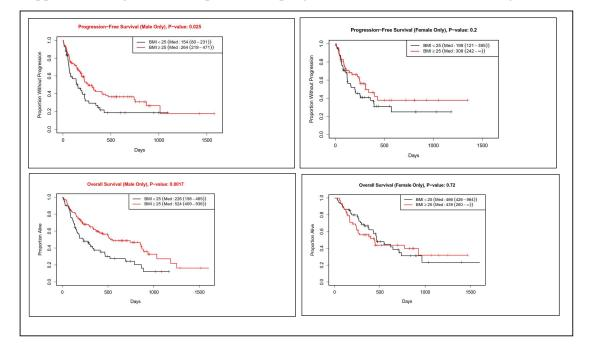


Supplemental Figure 3. (a-top; b-bottom)

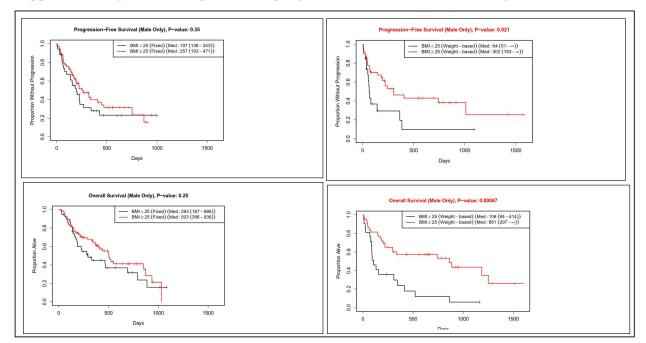




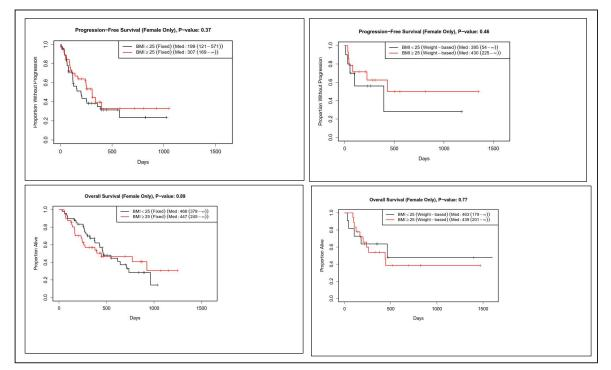
Supplemental Figure 4. (a-top left; b-top right; c-bottom left; d-bottom right)



Supplemental Figure 5. (a—top left; b—top right; c—bottom left; d—bottom right)



Supplemental Figure 6. (a—top left; b—top right; c—bottom left; d—bottom right)



Supplemental Figure 7. (a—top left; b—top right; c—bottom left; d—bottom right)

Supplemental Figure 8. (a—left; b—right)

