Relationship Between Oral Semaglutide Tablet Erosion and Pharmacokinetics: A

Pharmacoscintigraphic Study

Tine A. Bækdal, Morten Donsmark, Marie-Louise Hartoft-Nielsen, Flemming L. Søndergaard, Alyson Connor

Supplementary Online Material

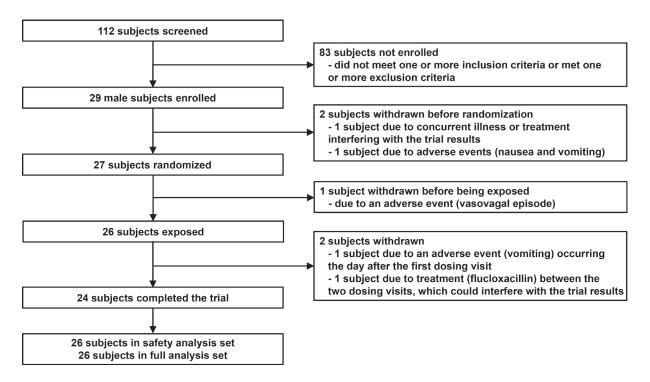
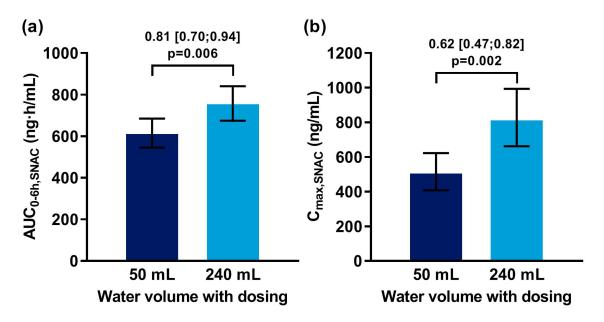
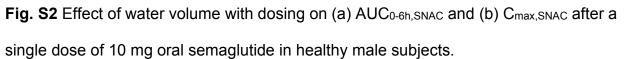


Fig. S1 Subject disposition.





Bars are estimated means and 95% confidence intervals. Treatment comparisons show estimated treatment ratios [95% confidence interval] and p-value. Endpoints were analyzed on logarithmic scale but are presented on linear scale. n=24 (50 mL) or n=26 (240 mL). C_{max} , maximum concentration.