SUPPLEMENTARY MATERIAL

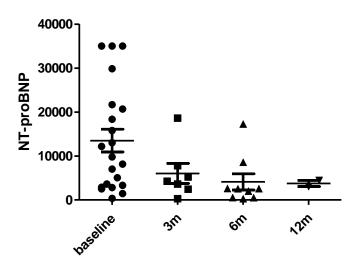


Figure S1: NT-proBNP levels of PD patients at baseline, 3months, 6months and 12 months after initiating sacubitril-valsartan.

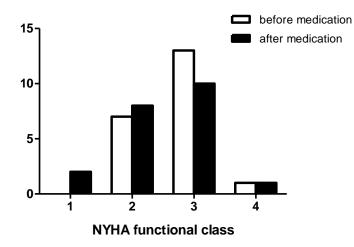


Figure S2: NYHA functional class of PD patients before and after initiating sacubitril-valsartan with observation period of 3-12 months.

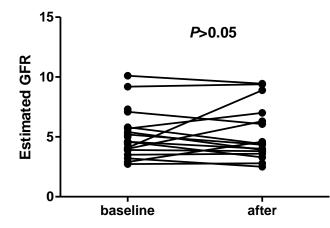


Figure S3: Estimated GFR of PD patients before and after initiating sacubitril-valsartan with observation period of 3-12 months. The Wilcoxon matched-pair signed-rank (2 samples) tests was applied to compare self-matching data of eGFR.