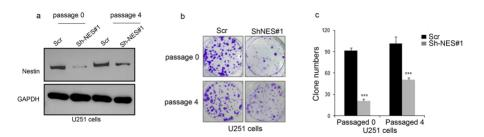
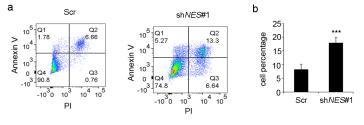


Supplementary Figure 1 Hedgehog pathway is not activated in U251 cells

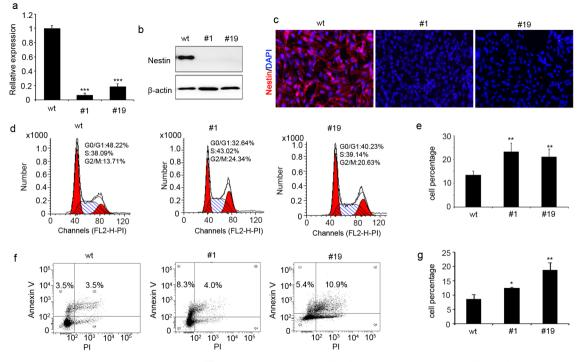


Supplementary figure 2 Colony formation from passaged U251 cells after Nestin knockdown

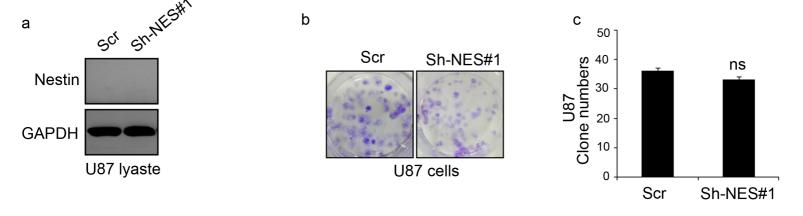


Supplementary Figure 3 GBM cells from PDX undergo apoptosis after

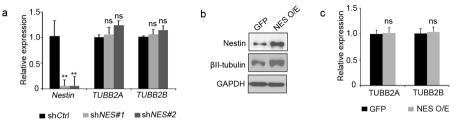
Nestin knockdown



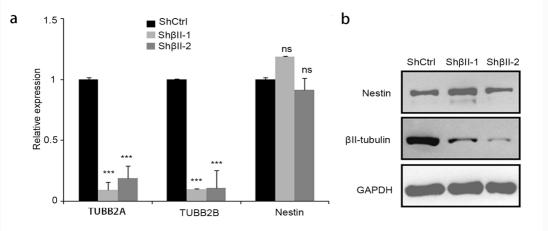
Supplementary Figure 4 Nestin deletion causes G2/M arrest and apoptosis in U251 cells



Supplementary figure 5 Colony formation from U87 cells after transduction with Nestin shRNA



Supplementary figure 6 No alterations in the mRNA expression of *TUBB2A* and *TUBB2B* in U251 cells after Nestin manipulation



Supplementary figure 7 No alterations in the expression of Nestin mRNA and protein in U251 cells after ßII-tubulin knockdown