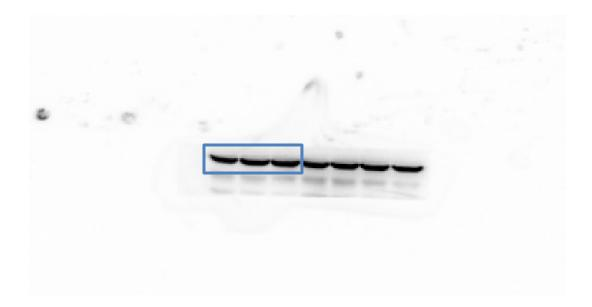


Supplementary Material

Supplementary Figures



Supplementary Figure 1: Full uncropped images of western blots shown in Figure 2C-1



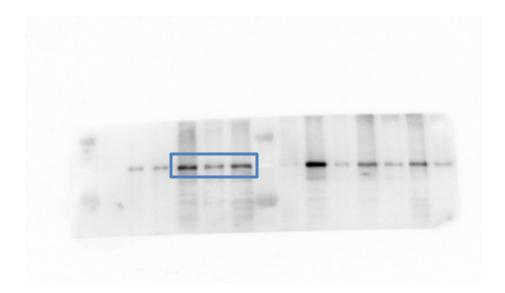
Supplementary Figure 2: Full uncropped images of western blots shown in Figure 2C-2



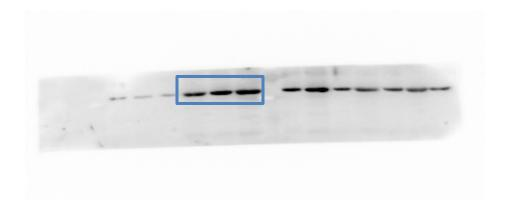
Supplementary Figure 3: Full uncropped images of western blots shown in Figure 3G-1



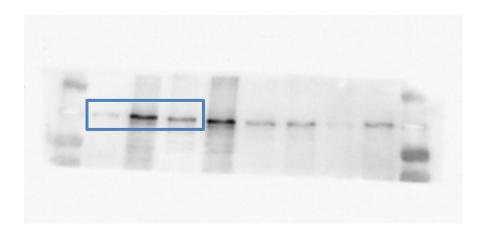
Supplementary Figure 4: Full uncropped images of western blots shown in Figure 3G-2




Supplementary Figure 5: Full uncropped images of western blots shown in Figure 4B-1



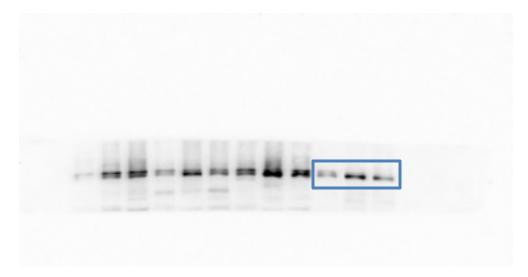
Supplementary Figure 6: Full uncropped images of western blots shown in Figure 4B-2



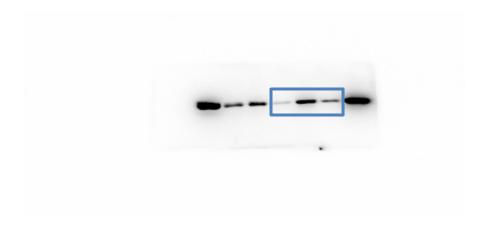
Supplementary Figure 7: Full uncropped images of western blots shown in Figure 4B-3



Supplementary Figure 8: Full uncropped images of western blots shown in Figure 4B-4



Supplementary Figure 9: Full uncropped images of western blots shown in Figure 4C-1



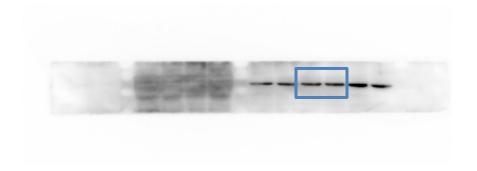
Supplementary Figure 10: Full uncropped images of western blots shown in Figure 4C-2



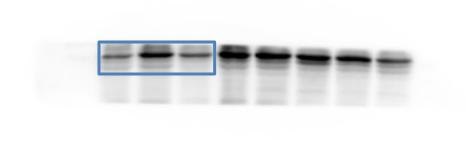
Supplementary Figure 11: Full uncropped images of western blots shown in Figure 4C-3



Supplementary Figure 12: Full uncropped images of western blots shown in Figure 5A-1



Supplementary Figure 13: Full uncropped images of western blots shown in Figure 5A-2



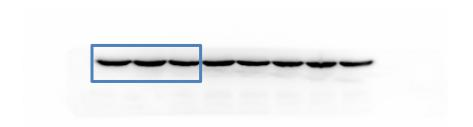
Supplementary Figure 14: Full uncropped images of western blots shown in Figure 6A-1



Supplementary Figure 15: Full uncropped images of western blots shown in Figure 6A-2




Supplementary Figure 16: Full uncropped images of western blots shown in Figure 6A-3




Supplementary Figure 17: Full uncropped images of western blots shown in Figure 6A-4



Supplementary Figure 18: Full uncropped images of western blots shown in Figure 6B-1



Supplementary Figure 19: Full uncropped images of western blots shown in Figure 6B-2



Supplementary Figure 20: Full uncropped images of western blots shown in Figure 6B-3



Supplementary Figure 21: Full uncropped images of western blots shown in Figure 6B-4