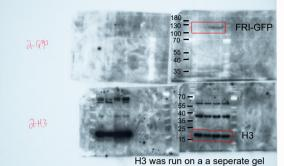
# **Supplementary information**

# Cold-induced *Arabidopsis* FRIGIDA nuclear condensates for *FLC* repression

In the format provided by the authors and unedited

Extended Data Fig. 5a



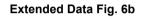
### Extended Data Fig. 5d

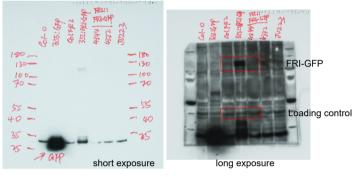


short exposure




long exposure





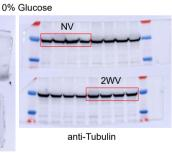
#### Extended Data Fig. 6c



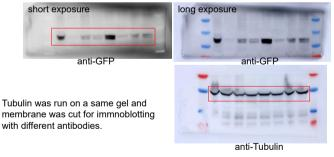
Membrane was stained for loading control after exposure

#### Extended Data Fig. 6f


NV 2WV anti-GFP



1% Glucose



## Extended Data Fig. 7d



Ponceau staining