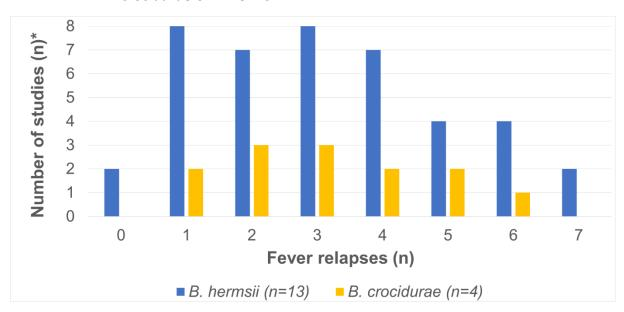
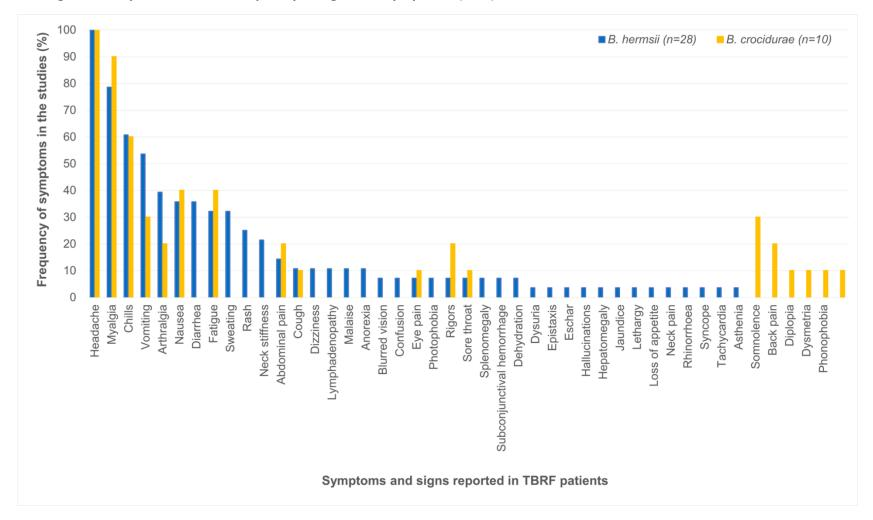
Tick borne relapsing fever – a systematic review and analysis of the literature

S2 Fig

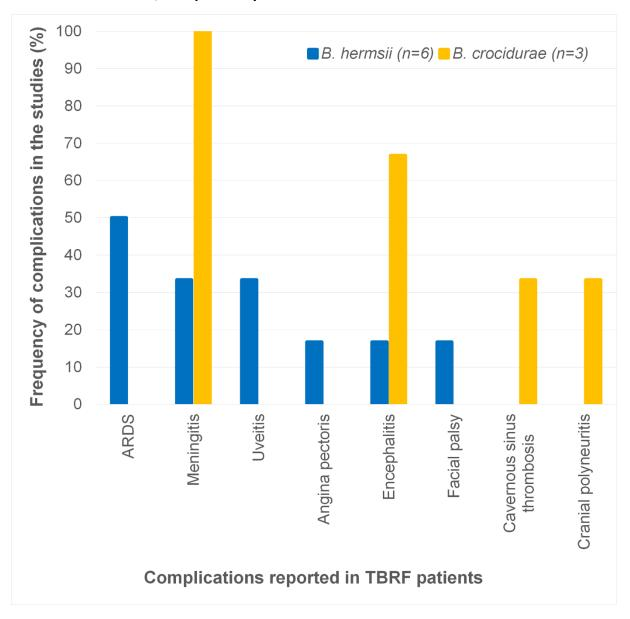
Subgroup analysis of *B. crocidurae* and *B. hermsii*.

S2A Fig Reported number of relapsing fever episodes in studies on TBRF caused by *B. crocidurae* or *B. hermsii*.





S2B Fig Reported relative frequency of signs and symptoms (in %) related to *B. crocidurae* and *B. hermsii* TBRF infections.



Complications (in %) related to TBRF cases caused by *B. crocidurae* or *B. hermsii*, as reported by the authors.

ARDS, acute respiratory distress syndrome.

S2C Fig