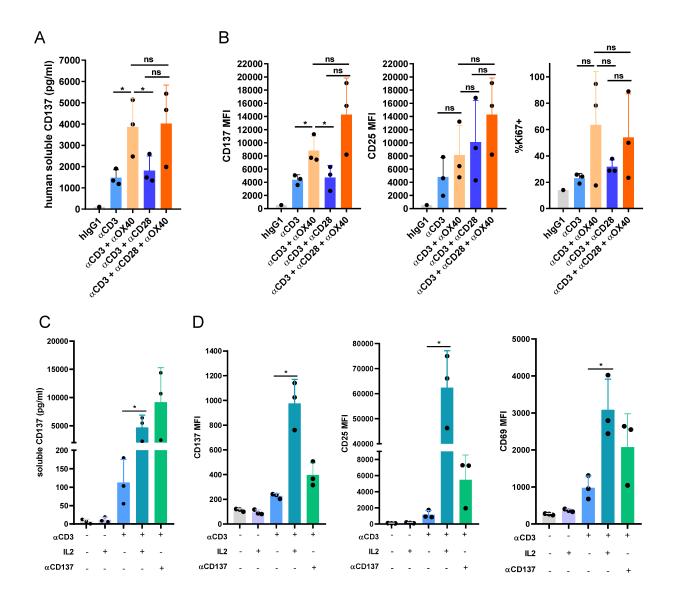
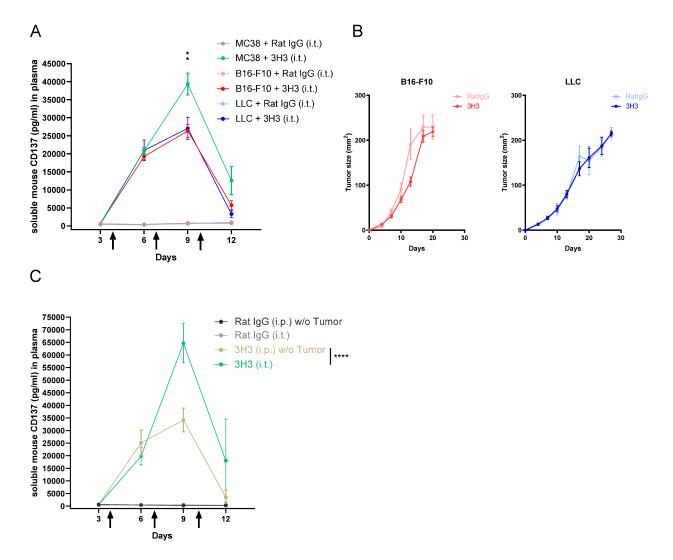
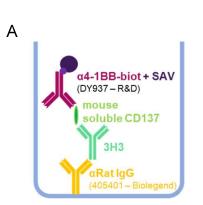
## Fig S1.

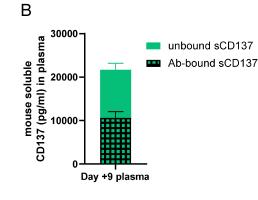


## Fig S2.



## Fig S3.





D

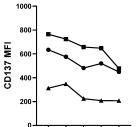




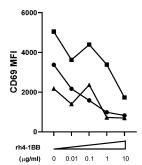
50000

40000

30000



rh4-1BB (µ**g/ml)** 0 0.01 0.1 1 10



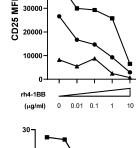
4000

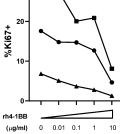
Granzyme B MFI 0000-0001 000-0001 000-

n

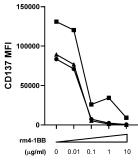
rh4-1BB

(µg/ml) 0 0.01 0.1 1 10








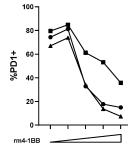


<u>Mouse</u>

10000

8000 6000 CD69 MFI 4000 2000 0 rm4-1BB





0.01 0.1

1 10

(µ**g/mi)** 0

