This file contains original data of Western Blot in the manuscript. The images were obtained as .tif files using Bio-Rad ChemiDoc Imaging System

Figure 3b

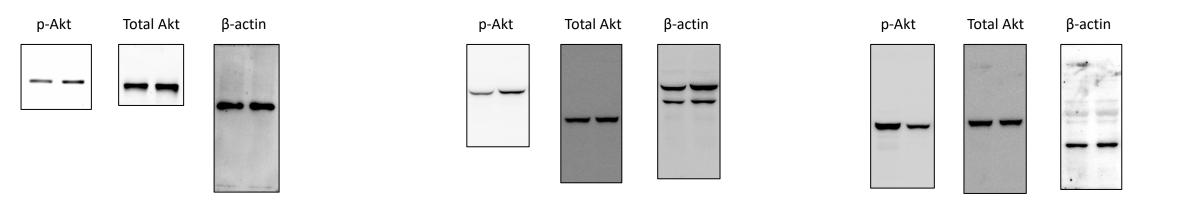
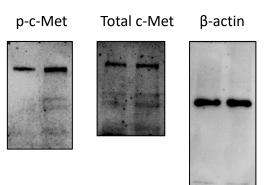
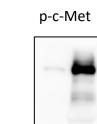
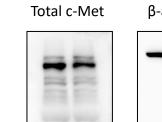


Figure 3d







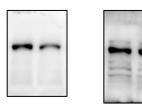
β-actin



p-c-Met

let Total c-Met

β-actin



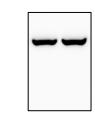


Figure 3f

